

Edited by Publishing & Consulting February - April

 $INFODENT\ INTERNATIONAL\ I/2019-INFODENT\ Srl-Via\ dell'Industria\ 65-01100\ Viterbo-Italy Poste Italiane\ Spa-PP-Economy-DCO/DCVT/n°5fb\ del\ 24/05/02-Sped.\ in\ A.P.-\ art.\ I\ comma-I\ DL.\ 353/2003\ conv.\ In\ L.\ n.\ 46/04-CDSUVT\ G.C.\ Architecture and the comma-IDL and the control of the control of$

f

infodent.com

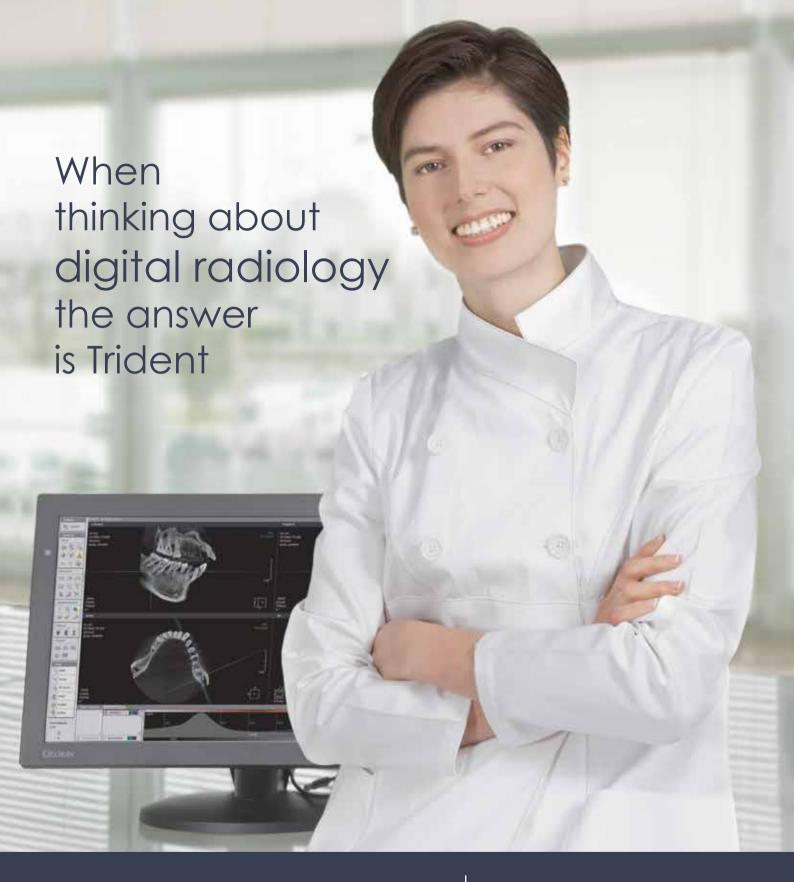












CBCT Cone beam Intraoral X-Ray Unit Intraoral Sensor PSP Scanner

trident

Via Artigiani 4 Castenedolo, 25014 BS - Italy Tel 39 030 2732485 info@trident-dental.com trident-dental.com





psrsdigms®



Paradigma® Implant with:



All-in-One Kit contains 1x

- · Paradigma® Implant
- . Titanium closure cap
- . Titanium healing cap*
- · Plastic transfer (closed tray technique)
- 0° Esthetic abutment transmucosal h 1,8 mm*
- · Definitive abutment screw gold-colour
- · Plastic castable abutment
- · Implant laboratory analog
- · Laboratory abutment screw blue-colour

(*size vary with implant diameter)



- Interesting Dealers' prices
- Exclusive Partnerships available

· Closure cap

· Healing cap

Designed by doctors

XEL MED

- Advanced Clinical features
- ✓ Qualily made in Italy
- Huge stock for large orders



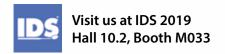
AXELMED S.R.L. DENTAL IMPLANT SYSTEMS

Via della Liberazione, 58 20098 S. Giuliano Milanese [MI] • Italy

AXELMED ZAHNIMPLANTATSYSTEME

Via dei Pioppi, 10 – Mail Box 949 CH 6616 Losone – Switzerland

www.axelmed.com sales@axelmed.com





LASER SMART^M PRO

405NM/635NM/980NM



NEW WAVELENGTH 405NM

QUICK DIAGNOSIS OF CARIES AND SOFT TISSUES

- BLOODLESS SURGERY
- REDUCTION OF PAIN
- REDUCTION OF INFLAMMATIONS
- FASTER HEALING
- SAFE WHITENING

LASOTRONIX 1 ZYTNIA ST, 05-500 PIASECZNO, POLAND MP@LASOTRONIX.PL, +48 500 100 131



Shining a **NEW LIGHT**on restoration

Introducing first-of-its-kind **Lares Fluoresce HD™** technology

Using innovative dual wavelengths, Fluoresce HD revolutionizes the way you excavate caries and existing restorative materials. Switching from white light to UV with the press of a button, it transforms the mouth into a color-coded map, revealing the difference between decay, composite material and healthy tooth.

Fluoresce HD enables quick, accurate removal of caries and composites, reducing the risk of reinfection and saving chair time. Simply add to your existing handpieces, or explore our full system options.

One handpiece. Two lights. Limitless possibilities.



Upgrade today


with the new MultiFLEX*-compatible Lares Dual Wavelength LED coupler, or the Lares Dual Wavelength ProStyle E electric motor and control system.

*MultiFLEX is a trademark of Kavo Dental GmbH

VISIT LARES AT IDS: U.S. Pavillion, Hall 4.2, Aisle H-069

Contact Christian Godoy | Email: cgodoy@laresdental.com | Mobile: 1-530-717-3145 Learn more at laresdental.com/fluoresce-hd

FLUORESCE™ HD





Come by to learn more about our award winning products. IDS 2019 Hall 4.2 - Booth G-081

BRINGING THE BEST TO DENTISTRY

SINCE 1895

















Cotton Rolls

Pellets

Sponges

Face Masks

Reflective

Shields Plus®

Dispensers

RichmondDentalAndMedical.net

Contents



JAPAN'S WORLD-CLASS SYSTEM

Highlights

10-58 Learn more about our Advertiser's Products...

60-70 Focus

Japan's World-Class System

72-81 Hot Topic at IDS

82-83 Industry News

Henry Schein Announces New Roles for Senior Dental Leaders

84-87 At a Glance

PRESS CONFERENCE IDS 2019

Telekom Gallery Bonn

88 Show Reports

90-95 Save the Date

96-97 IFDEA

98-99 Non Profit

Dental Mission in Malvar, Philippines

100-106 Distributors Wall

108-114 Calendar

Cover page Medesy srl

Viale dell'Industria, 1- Area industriale 33085 Maniago (PN) - Italy Ph. +39 (0) 427 72786 Fax +39 (0) 427 71541 www.medesy.it

3Diemme	p. 23
AdDent	p.43
Astek Innovations	р. 49
Axelmed	p. 1
B.M.S. Dental	p. 35
B&L Biotech	p. 17
Bicon Italia	p. 10
Biotech Dental	p.15
MyRay	III Cover
Deflex Nuxen	
Dental Creations	p. 10
Dental Medrano	
Dental Parts USA	
DentalTechnologies	p.6
DentmateTechnology	p.106
Diadent Group International	
DMP	p. 33
Elite Computer Italia	p.99
EVE Ernst Vetter	
ExamVision	p. 20
Flexafil - Sabilex	p. 31
Foshan Cingol Medical Instruments.	
Galbiati	.IV Cover
Geass	
Guangdong Launca	
Imicryl	
:Dee	, ,,, ,, ,, ,,

Lares Research	р.
Lascod	
Lasotronix	р.
Maco International	p. 2
Mariotti&Co	p.2
MediaLab	
Microcopy	
Mid-Continental Dental Supply	p. 3
Miromed	p.7
NanningBaolaiMedicalInstrument	p. 1
NewLifeRadiology	p.4
Ningbo Runyes Medical Instrument	p. 3
Nobio	p. 4
Novobrush	p. 11
Ozdent	p. 1
Paragon Tools	p. 5
Richmond	
Ruthinium®-DentalManufacturing.	p.1
SIA Orthodontic Manufacturer	p.8
Silfradent	p. 5
Sisma	p. 4
Spident	p.34-p.3
Spiro	p. 5
TalleresMestraitua	p.4
TeKne Dental - TKD	p.4
ThermoplasticComfortSystems-TCS	p.
Trate	p. 1
Tribest	
Trident	II Cove
Trollhatteplast-TrollDental	p.5
Vericom	р.
Vitali	p. 2
VOP	
W.R.RaysonExport	p.5
Ziacom Medical	p. 11



Flexible Partials, Full Dentures, **Clear Clasps & Frameworks**

iFlex™ polyolefin thermoplastic Use for Flexible Partials

> Clinically unbreakable Easy to finish and polish Stain-free

TCS Unbreakable™ nylon thermoplastic Use for Flexible Partials

> Ideal degree of flexibility Lightweight yet durable Guaranteed unbreakable

Karadent[™] semi-rigid microcrystalline polymer Use for Full Dentures, Clear Clasps & Framework, Partial Dentures & Nightquards

No volume shrinkage Upgrade from acrylic Quick to finish and polish



a variety of diameter/type cartridges.

Injection Systems Available For Every Size Lab

TCS Hydraulic Injector

No air connections needed. Used in conjunction with the TCS Digital Furnace.

TCS Automatic Injector

Built-in furnace. Requires connection to an air compressor.



TCS Manual Injector

Minimal maintenance. Used in conjunction with the TCS Digital Furnace.

TCS Digital Furnace

Melts thermoplastic material for injection.

JP90 Handheld Injector

Used in conjunction with the TCS Digital Furnace. Injects small cases without the traditional flasking method.



VP of Business Development and Int'l Sales abraham@tcsdentalinc.com 562-426-2970 Facebook: tcsdental

www.tcsdentalinc.com



Alpha III^{TM} NANO is a light cure, fluoride containing, Bis-GMA resin-based nano-hybrid composite containing fluorescence to provide duplication of the natural tooth surface. Alpha III^{TM} NANO consists of 62.63% by volume of specifically synthesized inorganic fillers which range in particle sizes from 0.18 micron to 2 micron that provide exceptional wear resistance and radiant polish-ability.











REDUCED POLYMERIZATION EFFORTLESS SHRINKAGE HANDLING

COMPRESSIVE STRENGTH



6901 N. Hamlin Avenue Lincolnwood, IL 60712 USA

1.800.835.0885 Toll Free (US/Canada) 1.847.677.5500 Phone 1.847.677.5502 Fax

www.dentaltech.com






DIA-DUO

Cordless Warm Vertical Compaction & Backfill Obturation System





Tel)82-43-266-2315 Fax)82-43-262-8658. E-mail:diadent@diadent.co.kr www.diadent.co.kr DiaDent Europe B.V (Netherlands&Europe)

Tel)31-36-549-8607 Fax)31-36-536-7317 E-mail:diadent@diadenteurope.com DiaDent Group International Inc. (Canada&USA)

Tel)1-604-451-8851 Fax)1-604-451-8865 E-mail:diadent@diadent.com

CELEBRATING TWENTY-FIVE YEARS OF CONSOLIDATED REALITY



2019 marks Infodent's 25th anniversary... of consolidated reality in the dental industry. Since 1994 we have been providing services to all those companies wanting to internationalize and increase their visibility in the world healthcare market, dedicating twenty-five years of communication to the medical and dental industry. Infodent S.r.l., owner of the Infodent brand at international level, started 25

years ago with its first worldwide publication to the dental sector, *Infodent International*. Our B2B magazine, designed for the dental trade and industry, is distributed today in 189 countries. Over the years we have witnessed, acquired, learned and gained

experience working with international associations, schools, institutions, the media, trade fairs, congresses and enterprises, adding over time new publications. Inews - special editions dedicated to and distributed at international trade fairs and congresses of excellence, in particular IDS Cologne, FDI and IDEM Singapore, was created in 2001; Infomedix International, our landmark in the medical sector; in 2002; the ImplantBook - B2B & B2C directory, dedicated to dental implantology; the on-line monthly Bulletin - with reviews on world's dental and medical trade fairs. Among the many projects, we could not miss Italy, our headquarters and home country. Here, we are publishers of SusoNews - official trade union organ of the specialty in orthodontics; the on-line bimonth-

ly Dental Bulletin with latest updates, sent to Italian dentists and last, but not least, the Expodental Meeting Magazine - official catalog for the Expodental Meeting in Rimini. But our dream came through in 2018, when we proudly closed the year with the very first edition of our Italian tabloid, Infomedix Odontoiatria Italiana "Ia condivisione del sapere". The bimonthly journal reaches 40,000 Italian dentists and 10,000 dental technicians, all of them sharing knowledge on the dental practice, on the utilization of a product or the application of a technique, highlighting excellence in oral care.

Through our press office and travelling personnel we have created long-standing connections and content-based synergies with scientific and trade associations, trade show organizers, chambers of commerce and health ministries in most countries around the world. We collect reliable and quality information, we search, double check, compare data and we travel the world to participate at congresses and trade exhibitions, round tables, press conferences and all sorts of industrial and scientific gatherings to get as much knowledge and know-how as possible, building a network of meaningful connections.

Our contents focus on news, regulations and novelties in the international dental market with the intent to enhance awareness among our readers on the social and political aspects of the different markets to better approach different business en-



Our contents focus on news, regulations and novelties in the international dental market with the intent to enhance awareness among our readers on the social and political aspects of the different markets to better approach different business environments

vironments; we make deep research, using many different sources, to give our readers accurate and in-depth outlooks on world markets; previews and post-show reports on international exhibitions as well as latest products highlights; company profiles of dental companies and much more. In a world where consumers are more savvy, more demanding and more empowered than ever, we have tried to engage and inspire customers through quality content that is informative, innovative, entertaining and valuable, creating a highly targeted publication, free and unbiased. We've been hearing for decades

now that print is dead. And the debate over whether this is true will probably continue however, in these days of 140-character tweets, instant messages and texts, we believe print gives customers something to sink their teeth into. You can discuss topics at greater length and give readers something to hold onto for more than a few fleeting seconds. The reader can sit back and enjoy the reading in privacy, without being invaded by targeted digital ads being served up in real-time based on your browsing history or digital footprint. Since print is now considered "non-traditional," it's certainly the perfect medium to capture — and hold — attention! Mobile provides consumers on the go with short snippets of relevant news whilst tablets allow readers to manipulate the content in beautiful ways by touch to scroll and swipe seamlessly. We believe it's safe to say that print and digital will always coexist together and we, at Infodent International, are working on this, to create a point of difference between our on-line and printed versions. Over the years we have chosen quality and hard work and we'd like our consolidated reality to be an opportunity of growth for us and our readers, sure to celebrate all together the next twenty-five years!

> Baldo Pipitone CEO Infodent S.r.l. baldo.pipitone@infodent.com

Premixed Bio Sealer/Putty

calcium aluminosilicate paste



Paste-only filling
 Proper setting time for applications (Not too short / Not too long)
 Superior compressive strength
 Antibacterial effects by alkaline pH
 Radiopaque
 Biocompatible elements

NB
Well-Root™ PT
Well-Root™ PT doesn't create inflammatory response.
- Well-Root™ PT seems to promote mineralization and show bioactivity.



COMPANIES LOOKING FOR DISTRIBUTORS



Z-Shine Diamond Polishing Kit

Z-Shine Diamond Polish is a one-step, high luster polish for that quick and easy shine that your customers will love. Especially designed for e.max and zirconia crowns, Z-Shine enables you to get a lustrous shine without over polishing the surfaces. In 30 seconds or less, receive a high gloss finish on all restorations, including hybrid composites, pressed ceramics, and full contour milled zirconia. Z-Shine is quick and easy to use! Even clean-up is a breeze because Z-shine is water-soluble!

Each Z-Shine Kit includes 5 grams of diamond polish, #11 Soft Brush Wheel and I" x 1/8" Felt Wheel. Order today!

www.dentalcreationsltd.com savetime@wonderfill.com Visit us at: IDS 2019, Hall 52, Booth D-098





An implant's design dictates its clinical capabilities



The Bicon System is a unique dental implant system, offering the worldwide dental community a comprehensive solution since 1985. Bicon's unique plateau design follows sound bioengineering principles which allow for the use of SHORT Implants. Its unique bacterially-sealed, locking taper, implant to abutment connection provides for 360° of universal abutment positioning - offering restorative flexibility unmatched by other implant systems.

The sloping shoulder of the Bicon implant consistently provides for gingivally aesthetic restorations. These restorations are easily achieved because the bone that is maintained over the shoulder of the implant provides support for the interdental papillae. Bicon's unique design and its revolutionary clinical techniques have not only passed the test of time, but also continue to lead the field of implant dentistry. We welcome your joining Bicon clinicians from around the world, so that both you and your patients may also enjoy the clinical benefits of Bicon.

www.bicon.it // info@bicon.com Visit us at: IDS 2019, Hall 4.2, Booth G070-J079







Conometric prosthetics

Fast & easy chairside solution with no cement and no screw by conometric fixation with patented lifting technology



Patent W02018167594









and more info trate.com

Synthegra: the Italian way for long term osseointegration





Geass is the Italian brand of innovative and high-performing dental implantology, with over 30 years of activity.

Thanks to investments in R&D and a constant collaboration with professionals, Geass found innovative solutions, offering significant clinical advantages. Above all, Synthegra, the revolutionary laser implant surface, patented by Geass to satisfy two requirements at the same time: to reduce the risk of peri-implant infections and to promote osseointegration.

Synthegra is the surface treatment applied to way implants, the implant system designed by Geass to answer all the


professionals' needs, uniting surgical and restorative simplicity and freedom: six types of implant, specific for every type of rehabilitation, connected by the same surgical protocol.

Way guarantees elevated levels of functionality and safety in all phases of the implant restoration treatment, as each component is produced respecting the highest quality standards.

Geass is present in Italy and in more than 10 countries, through selected dealers.

www.geass.it // info@geass.it Visit us at: Buldental Sofia 2019

Neodiamond® #1 selling single-patient-use diamond



Thirty years ago, Microcopy changed the industry when NeoDiamond® was introduced and it quickly became the industry standard. NeoDiamond is individually packaged and pre-sterilized, ready to use out of the package for safety and convenience. Single-Patient-Use instruments offer simplicity; saves the dentist time, offers more accurate cutting, prevents handpiece wear and saves money. Using a new diamond bur for every patient provides a fast and accurate cut and is the basis for safe and

high-quality dentistry and patient care. Not only do we make the most trusted choice in diamonds, we also strive to make dentistry better.

www.microcopyintl.com sales@microcopyintl.com Visit us at: IDS 2019, Hall 4.2, Booth K053







COMPANIES LOOKING FOR DISTRIBUTORS

Galbiati Milano flies to innovation with SCOUT. the new dental unit

"Innovation is everything".

Around the world celebrating 80 years of Galbiati history, the company weaves the future through its innovative present.

That's why from passion and curiosity for what is new, Galbiati Milano is born, as research and development laboratory, where thanks to the best technologies and the great care of aesthetic mark, the design shapes the innovation. Being the beating heart of the company with an unmistakable personality, Galbiati Milano has developed an innovative appearance and performance by creating the PRIMA autoclave and SCOUT the new dental unit of Galbiati's family. It will be shown at Cologne, during the next IDS exhibition on March. Galbiati Milano signs its products with elegance 100% Made in Italy, essential dynamism and avant-garde techniques.

The company flies to innovation, leading to tailor made solutions for new advanced concepts, design and customized projects.

www.galbiati.com info@galbiati.com Visit us at: IDS 2019, Hall 02.1, Booth A040-B049



Ruthinium®

RUTHINIUM® is an Italian brand founded in 1965 specialized in design, molding and manufacturing of acrylic resin teeth. In 2018, Ruthinium Jaunched Ruthinium® Fibra on the market: the ultimate carbon fiber. It's a product that (in its UHM and MAT formats) combines advanced technology, easy working protocols, enhanced functionality of the protheses and an incredibly favorable price. The advantages for the dentures are the light weight, the improved patient comfort and a high resistance to fracturing. Ruthinium® Fibra

is not only the best offer on the market for carbon fiber, but it's also a CLASS II A certified medical device.

info@ruthinium.it www.fibra.ruthinium.it Visit us at: IDS 2019, Hall 3.2, Booth C040-D041



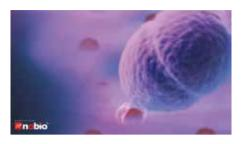




The Future of Dental Materials: Long Term Antimicrobial Protection



Bacteria is the main cause for failure of many dental treatments, particularly restorations. Common antimicrobials, like chlorhexidine, fluorides or silvers, kill bacteria by release mechanism, so the effect is short-term (because they deplete), weakens the material (causes mass loss), and interferes with the flora balance. Scientists from Hadassah Medical Center and Tel-Aviv University in



Israel developed a breakthrough antimicrobial technology that kills bacteria on contact, without releasing any chemicals. It stays active long-term (theoretically forever), without compromising the material's mechanical properties or the natural flora. The technology

was tested in many dental materials (composites, adhesives, liners, cements and sealants), including 2 clinical trials, and published in 22 articles. Israel-based Nobio Ltd. acquired the technology and incorporated it into a line of premium dental materials, called Infinix™. The company says it expects to launch Infinix™ this year, while also collaborating with major manufacturers who want this technology incorporated into their products.

www.nobio.com/products info@nobio.com Visit us at: IDS 2019: Hall 10.1, Booth B-059 (Israel Pavilion)

Ledermix - Tried, Tested, Trusted



The Ledermix products have been used clinically for over 55 years with numerous research papers and clinical studies to support their efficacy. They are comprised of a corticosteroid and an antibiotic - hence, their indications for use should be based on these components. The major use for

Ledermix Paste in root canal treatment is to reduce inflammation and thereby reduce or avoid pain and to manage inflammatory resorption. It can also be used to manage infected canals, particularly if used in conjunction with calcium hydroxide. Ledermix Cement is useful for conservative pulp treatments such as pulp capping and pulpotomies.

www.ozdent.com // sales@ozdent.com Visit us at: IDS 2019, Hall 11.1, Booth C025





LEDERMIX™ Paste is formulated to be used as an intracanal medicament for teeth undergoing root canal treatment:

- For the management of acute irreversible pulpitis.
- For the management of acute apical periodontitis due to an infected root canal.
- For the management of inflammatory root resorption.
- To prevent the development of inflammatory resorption.
- To reduce post-operative pain by reducing the periapical inflammation.
- To inhibit & reduce the number of bacteria within infected root canals.

LEDERMIX™ Cement is a hard-setting material for use on dentine as a lining; or as a pulp capping agent or as a pulpotomy agent.

www.ozdent.com

Visit us at IDS Hall 11.1 Stand CO25 Ozdewt

Future is now,



We believe

high-tech can offer a high level of services for people.

We design

high-tech for low friction process

We develop

high-tech for low complexity at work.





COMPANIES LOOKING FOR DISTRIBUTORS

B&L Biotech

The Leetrac is B&L's new reflective periosteal elevator for surgical treatment. The Leetrac is offered in wide and narrow type with various shapes of reflective blades that are exchangeable. The mirrored surface of the blade makes it easier to view the surgical areas without the need of a secondary tool. The serrated edges help to stably secure the cortical bone plate, regardless of its shape. The Leetrac also offers an autoclavable wing to ensure



easy flap retraction with highly improved visibility and accessibility of the operation field. It also offers the autoclaving cap to prevent scratches while autoclaving. To find out more, visit our website www.bnlbio.com or email to customerservice@bnlbio.com.

www.bnlbio.com service@bnlbio.com Visit us at: IDS 2019, Hall 4.2, Booth K071



Ceramicmaster E3000 Quality above all



VOP is starting active sells of the newest technologically advance furnace for metal and pure ceramic on the market Ceramicmaster E3000.

This furnace targets dental technicians who want to make highest level of esthetic. The possibility to change up to 16 programmable parameters, two steps drying, two steps firing and two steps cooling gives more precise control over the whole process and guarantees the best final results. It is possi-

ble to change some of the parameters during execution of the firing program if it is needed for fine tuning. Because quality matter to us we use Pt/Ro thermocouple for higher precision and durability. This provides high quality performance for a long time at a smaller production costs. 400 individual programs are available. Company VOP is a producer of dental equipment since 1992. In order to see our full portfolio please check our website.

www.vop-bg.com // official@vop-bg.com Visit us at: IDS 2019, Hall 03.2, Booth F-038









Where Innovation Meets Excellence **B&L Biotech USA, Inc.**

3959 Pender Drive, #350, Fairfax, VA, 22030 USA B&L BIOTECH TEL. +1 (703) 272-7507 FAX. +1 (703) 272-7598











COMPANIES LOOKING FOR DISTRIBUTORS

MAZIC® Duro



MAZIC® Duro is an advanced Nano-Hybrid ceramic, consisting of ca.80% of Nano-particle sized ceramic fillers (zirconia, silicate) and 20% of high-density, hardening resin matrix. MAZIC® Duro has advantages of both high-density resin matrix and ceramics at the same time. You can take elasticity, easy workability of highdensity resin matrix and also strength, stain resistance as well as aesthetics of ceramics. MAZIC® Duro applies to various prosthesis such as inlays, onlays, veneers and single crown with I-Day treatment and makes sure of higher standard of esthetics than other materials, in spite of easy and simple workings only with CAD/CAM system.

- Natural tooth-like esthetics and elasticity
- High flexural and compressive strength

- Excellent stain resistance
- Easy add-on with composite resin
- Excellent cementation
- Easy handling for adjustment of occlusal surface
- No firing and glazing: saving time, equipment and spaces
- Prosthesis treatment in I-Day

www.vericom.co.kr vericom@vericom.co.kr

Visit us at:

- Dental South China 2019 (Guangzhou), Hall 15.2, Booth A08
- Midwinter, Booth, #2716 & labday, Booth A41
- IDS 2019, Hall 3.2, Booth A011

Tribest Dental Products Co., Ltd

Tribest Dental Products Co., Ltd, has been operating in the dental material business in China for more than 15 years. Our value message is "with us your money is safe your business is safe". We can supply a lot of dental disposable products, such as dental bibs, saliva ejectors, air-water syringe tips, dental syringes, cotton rolls, sterilization pouches, gutta percha points, sterilization pouch, prebent needle tips, universal barrier films, micro applicators, orthodontic kits. etc. Our many products can help you enjoy one step purchasing to save your time, energy and money.

www.tribestdental.com // kevin@tribest.cn Visit us at:

- Dental South China, Hall 15.3, D-10
- IDS 2019, Hall 11.3, Booth K-081







COMPANIES LOOKING FOR DISTRIBUTORS

HYPERION X9 PRO



3D takes your diagnoses to a higher level, an essential dimension to give more value to your job.

Thanks to 10 FOV (from 4x4 to 13x16 cm), Hyperion X9 pro is the ideal tool to meet all clinical needs, including temporomandibular joint examinations and ENT applications.

Just a few steps are required to identify the most suitable settings according to the selected anatomical region.

The innovative selection between three pre-set modes allows you to carry out an examination based on the actual diagnostic needs:

• surgery follow-ups and identification of macro-structures

- primary diagnosis and treatment planning
- exceptional level of detail, without compromise 2D.

The dedicated latest-generation sensor, easily relocatable, generates ultra-high resolution panoramic images while keeping the irradiated dose to a minimum.

Thanks to multi-layer panoramic images and to the exclusive Focus-Free function, Hyperion X9 pro automatically returns the best panoramic scan among the ones acquired, depending on the arch dimension.

www.my-ray.com imaging@my-ray.com Visit us at: IDS 2019, Hall 11.2, Booth R030-S031

Nanning Baolai Medical Instrument



Baolai Medical focuses on designing and manufacturing piezo ultrasonic scaler. We're the first one launching 'No cracking' aluminum alloy handpiece and 'No consumables' auto-water supply scaler in the world. Our products keep CE&FDA certificates and 31 patents. We offer ODM/OEM service for world top brands. MPT1 painless periodontal treatment device:

- LED alloy handpiece for perio+LED alloy handpiece for scaling+double bottles.
- More comfortable periodontal treatment by using titanium alloy tip. More effective scaling by using stainless steel tip.
- Switch double bottles and double modes at any time. Efficiency increases by 60%.
- Life span of titanium alloy tip extends triple.

www.booool.com // info@booool.com Visit us at:

- Dental South China, Hall 15.2, Booth J15
- IDS 2019, Hall 2.1, Booth E081







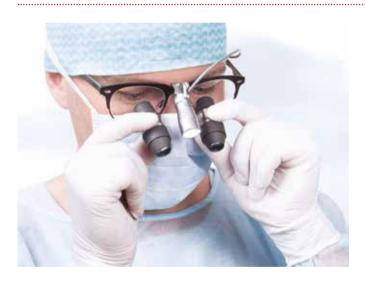


Xilgum Laboratory Addition silicone (polyvinylsiloxane) is suitable to be scanned with optical/laser/tactile reading systems. It can be used for detailed fast reproductions of gums morphology to survey cervical limits in prothesis manufacturing for implants, crown, bridges both with direct and indirect tequique. Xilgum combines a practicality of using with a series of advantages which allow technicians to obtain the maximum pre-

cision. Today Xilgum is also available, as well as with 72 shore A hardness, in the softener version with 40 shore A, ideal in presence of undercuts and thin thicknesses. Visit our web site www.lascod.it for further info or contact us at lascod.italy@lascod.it

www.lascod.it // lascod.italy@lascod.it Visit us at: IDS 2019, Hall Hall 10.1, Booth C-061

Discover the world's first loupe with four magnifications in one



Feel mastery and wear power with the new Kepler Advanced loupe from ExamVision.



- Precise vision with magnifications ranging from 3.6x to 6.4x, all in one loupe
- Speed and convenience when changing magnification with the Turn&Click system
- Custom-crafted in Denmark using only the finest components, encased in an ultra-protective titanium and carbon-composite body.
- Ultimate comfort with the world's lightest adjustable loupe, 20 grams lighter than any other on the market. Made with comfort in mind, Kepler Advanced facilitates pleasant all-day wear. Take the new Kepler Advanced for a test drive at IDS 2019.

www.examvision.com // marketing@examvision.com Visit us at: IDS 2019, Hall 10.2, Booth V059



ATTRACT PREMIUM CLIENTS as an ExamVision dealer

ExamVision is looking to partner with new dealers to market, recommend, measure and sell our benchmark range of hand-made premium loupes and lights in the dental and medical sectors. You should have the commitment and drive to make ExamVision a success in your market; a desire to learn a LOT about optics from ExamVision on an ongoing basis and strong communication and collaboration skills, for daily correspondence with the ExamVision team. Is this you?

If yes, we would love to meet! You can find us in Cologne at IDS. Hall 10.2 - V059. exam√ISİON™

www.examvision.com / marketing@exam-vision.com / +45 87921210

SILICONES 100% made in 250

LASCOD







Italian Dental Manufacturer

19

1946



 $\textbf{LASCOD SpA} - Via\ L.\ Longo, 18-50019\ Sesto\ Fiorentino\ (FI)-Tel. + 39\ 055\ 4215768-e-mail: lascod.italy@lascod.it-\textbf{www.lascod.com}$

VISIT US AT:







Our Advertisers' Products



ALL-in-ONE Axelmed: a way to solve 80% of cases by ordering just 1 code

ALL-in-ONE is an innovative and rational product, manufactured by the implant company Axelmed. It has been developed with the aim to simplify the clinical daily routine in implant dentistry.

Inside the box there are 3 different vials: A. The main vial contains the Axelmed Paradigma implant, its cover screw and healing cap.

B. The vial with the blue cap contains the laboratory components (laboratory fixing screw, implant analog, castable abutment).

C. The vial with the withe cap contains the components to perform the prosthetic phase in the dental office (aesthetic abutment, single use plastic transfer for closed tray impression technique, definitive fixing screw).

www.axelmed.com // info@axelmed.com Visit us at: IDS 2019, Hall 10.1, Booth K046 This kind of packaging allows to achieve different benefits:

- simplification:at the end of the surgery, the dentist sends to the dental technician the vial with the blue cap. Inside he can find everything he needs to create the prosthesis;
- time saving: the possibility to order 9 components, using only I code, allows to simplify the dental office organization and save time to order the implant materials;
- money saving: the price for the ALL-in-ONE kit is 20% lower than the price calculated by the sum of each component.

In case some components are not used in the procedure, they can be used with single implants in next cases.





AXELMED S.R.L.Via Liberazione 58, 20098 S. Giuliano Milan (MI), Italy C.F. e P. IVA (VAT): IT09541 I 70966 / R.E.A. MI 2097286 Tel. +39 029828 2694 / Fax +39 029828 5327 / PEC: info@pec.axelmed.com Axelmed ® registered mark

TISSIDental

Quality Laboratory Equipment made in Italy since 1988



AIRBOX GS - 10102001 €390.00

Professional noiseless suction unit for the extraction of dust, residues and abrasives. It can be used on bench, sandblasters, safety cabinets, polishing hoods, dry trimmers. Air suction power adjustable 500-1000 watt - Db 60/67 - Depr. Rate mm/H2O 1100-2000 - Suction 35 Lt/sec max - Include 1 AIRBAG PACK of 4 spare filters, 2mt flexible hose. Hose internal diameter 32 mm - Dim. wdh 33x25x40cm - Weight 12kg

MINISAB 2T - 10101003 €520,00

Microsandblaster with 2 containers - anti-moisture "TISSI" system - use abrasives 25/250 μ - precise sandblasting - ergonomic cabine - pneumatic foot switches - ready for Airbox GS aspirator (optional) - 3 syntherized extra-hard WIDIA nozzles 0,8 - 1,2 - 1,5 mm included - Dim. wdh 35X40X34 cm - weight: 16 Kg

MINI STEAM JET 4 INOX - 10104001 €485,00

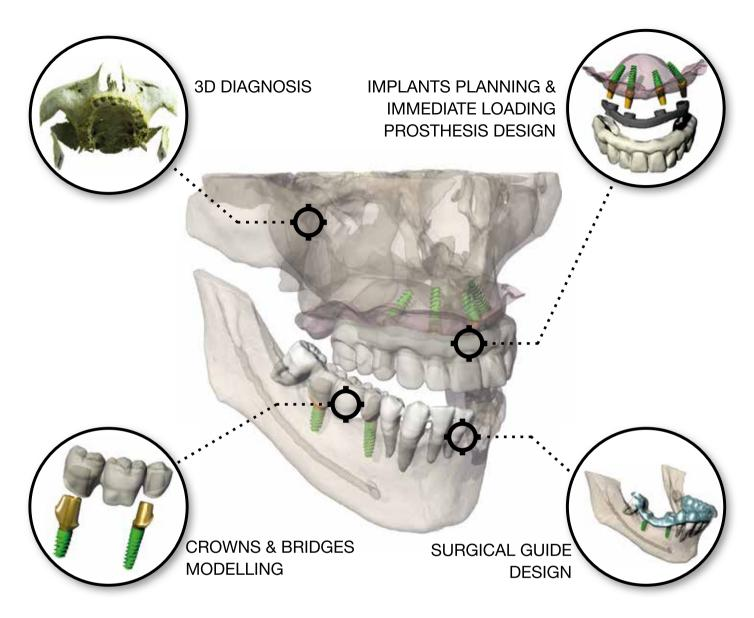
4-bar steam generator (3,5 bar steam jet) with pedal - 5 litres tank. Entirely made of stainless steel AISI - Steam gun thermoinsulated - 4 different nozzles as standard - Steam jet release operated by foot pedal - Worldwide leader steamer - visible water level - Dim. wdh 22x34x40 cm - weight: 12 kg

TISSIDental-Via della Liberazione, 58/64 - 20098 S. Giuliano - Milan - Italy

www.tissidental.com // sales@tissidental.com Visit us at: IDS 2019, Hall 10.1, Booth K046







A SYSTEM AS **UNIQUE**AS YOUR **PATIENTS** ARE

We're looking for DISTRIBUTORS!



Our Advertisers' Products

3DIEMME RealGUIDE Software Suite





3DIEMME presents the new revolutionary dental imaging, surgical guides planning and prosthesis modelling application running on any device: PC, MAC and, above all, on mobile devices.

RealGUIDE 5.0 involves, through the cloud, all the figures in the digital dentistry world: the radiologist can perform a full diagnosis and prepare the exam for the dentist that can easily share it with his laboratory to integrate the prosthetic planning to the project. The doctor can plan the implants on his iPad or iPhone and share the project with other colleagues. The final project can be sent back to the laboratory for the surgical guide and the provisional prosthesis modelling with the new integrated CAD module, also available as a stand-alone product including ALL the prosthesis modelling related features in a single license.

The licensing system, mainly based on a monthly subscription model, is totally suited to the customer's needs.

www.3diemme.it // biomed@3diemme.it Visit us at: IDS Cologne, Hall 3.1, Booth K050

V8 TOUCH NL, the new VITALI unit at IDS 2019



At the trade show in Cologne, VITALI exhibits its V8 TOUCH NL, an extremely versatile unit since it can meet diverse needs such as the reduced space of dental cabinets and the possibility to easily free the right side of the unit to facilitate both the patient's sitting down and standing up and the sanitisation and preparation of the instrument table for the next patient. The new model, first produced in 2018, is also the ideal solution for right-hand and left-hand dentists working on the same unit. Passion and authentic 100% Italian talent: this is the essence of the historical brand VITALI, appreciated since 1953 for its reliability, innovation and design. Carefully crafted near Bologna, VITALI's units use high-quality components that are equally designed and produced in Italy, and stand out for their ergonomics, attention to detail and low maintenance.

www.vitali.com // info@vitali.com Visit us at: IDS 2019, Hall 10.2, Booth T058 U059





VITALI DENTAL UNITS AND CHAIRS: ITALIAN DESIGN &TECNOLOGY SINCE 1953

Suitable for both left-hand and right-hand dentists working on the same unit



Come and see it at IDS 2019

Our Advertisers' Products



DIAFILTM

DIAFIL™, Light cure, Esthetic Restorative Micro Hybrid Composite Resin

Benefits

- Unique fillers offer minimum polymerization shrinkage which helps reduce stress and sensitivity on the tooth potentially
- Has excellent fracture toughness, high tensile, compressive strengths for long lasting results
- Very easy handling of acceptable viscosity and good marginal adaption



- Remarkable color stability and superior quality of esthetics
- High level of radiopacity

www.diadent.co.kr diadent@diadent.co.kr

Visit us at:

- IDS 2019: Hall 11.3 #F-030
- IDEX 2019: Hall 5 #N24
- DENTAL SALON 2019: Hall 7 #095.3

Dental Medrano





Dental Medrano is a 60-years-old Company with Social Responsability and a clear compromise with dental health. Dental Medra-

no designs, formulates and manufactures products with special dedication. We export to America, Asia, Africa and Europe. If you are a professional distributor seeking for a complete range of high consumable dental products with an extraordinary balance of quality and price, contact us now!

Our products and processes are certified under Quality Systems ISO 9001, ISO 13485, GMP (Good Manufacturing Practices), that guarantee our commitment for a permanent dental health enhacement. Our product range: Composites, Silicones, Whitening, Cements, Adhesives, MTA, Ionomers, Endo Materials, Fluoride products, Desinfectants, Reliners, Temporary Cements and more.

www.dentalmedrano.com intl@dental-medrano.com.ar Visit us at: IDS 2019, Hall 11.2, Booth 0033









Within the industrial complex of Buccino, in a modern facility, MaCo Dental Care implants are produced with a quality control system based on maximum efficiency and safety (according to ISO 13485). After over 25 years of presence in the international market, the company current purpose is to market desk scanners, intraoral scanners, micromotors and biomaterials to provide its customers with all technological tools required by modern specialists.

One of our highlights is MaCoGuide, a method to create surgical guides through software planning. Through the implant design, MaCoGuide approach creates a customized surgical guide enabling the clinician to per-



form the implant/prosthesis placement in a safe, efficient and quick manner. This very accurate surgical guide enables for results to be fully consistent with the software planning. MaCo Dental Care is always looking for new

energies and new dealers willing to accept this "Made in Italy" branded challenge.

www.macodentalcare.com info@macodentalcare.com



27

Our Advertisers' Products

TCS Thermoplastic Resins & Equipment

BPA/Metal Free Flexible Partials & Full Dentures



TCS, Inc. is an ISO 13845 Certified Company. As one of the leaders in the industry TCS is dedicated to offering the highest quality resins for the fabrication of flexible partials and full dentures. TCS resins' ideal characteristics allows for the most reliable, functional, and uncompromising aesthetic restorations for patients with missing teeth.

TCS Resins:

Unbreakable™ (nylon based) & iFlex™ (polyolefin based)- Ideal for Flexible Partials. Available in 4 pink shades and natural. Karadent™ (microcrystalline polymer) - Ideal for full dentures, clear clasps, & frameworks. Karadent™ combines the strength of nylons with the simplicity of acrylics. Available in Standard Pink & Crystal Clear. Additionally, TCS offers a variety of injection units and accessories for every size lab and budget.

Packaging: Lasered and vacuum sealed cartridge include patient care instructions and delivery bag.

All TCS products are proudly made in-house in the USA. Contact: Abraham Cortina, VP of Business Development and Sales. abraham@tcsdentalinc.com - Whatsapp: +1 562-212-6876

www.tcsdentalinc.com // abraham@tcsdentalinc.com Visit us at: IDS 2019, Hall: 4.1 Booth B090 C091

Revolutionize the way you excavate caries and composites with the world's first dual-wavelength handpiece technology



Lares Research introduced the world's first dual wavelength LED swivel coupler, enabling dentists to shift between white and 405 nm (UV) LED light output from their air turbine to dramatically enhance the visualization of caries and restorative

materials. Using a small switch on the outside of the coupler, dentists can switch from white to UV light, transforming the mouth into a color-coded map to reveal the difference between decay, composite material and healthy tooth.

Adding UV capability saves chair time, reduces the risk of re-infection and minimizes the removal of healthy tooth. The patented Lares Fluoresce HD Dual Wavelength Swivel Coupler can be used with Lares fiber optic air turbines, or any KaVo MULTIflex*-compatible turbines. For more information visit www.laresdental.com, or contact Christian Godoy at cgodoy@laresdental.com or call I-530-717-3145.

*Kavo and MultiFLEX are trademarks of Kavo Dental GmbH.

www.laresdental.com cgodoy@laresdental.com Visit us at: IDS 2019, Hall 4.2, Booth U.S. PAVILION HALL 4.2 H-069



PIEZOELECTRIC for SURGERY with led light made in Italy by MARIOTTI

The Mariotti's technical staff working sideby-side with experts in the field, presents the new top quality surgery piezoelectric units with led light for working with a perfect lighting.

MUN.PZL unit delivers its ultrasonic power in an optimal way thanks to the innovative system of dynamic frequency control to ensure the proper supply of energy at any situation.

Excellent performances in safety and precise adjustment of power, vibration and water. User friendly, immediate and intuitive use by touch keyboard and wide display. Update version via software. Ergonomic and powerfull handpiece with led light, no overheating. Extended service life of parts that require sterilization in autoclave.

MARIOTTI&C SRL

implant/surgey motors and piezoelectric Via Seganti 73 - 47121 Forlì - Italy tel +39 0543 474105 fax +39 0543 781811

www.mariotti-italy.com info@mariotti-italy.com





ALPHA-PRO WHITE VARNISH, 5% Sodium Fluoride Varnish





ALPHA-PRO® White Varnish contains 5% sodium fluoride. It is used in the treatment of dentinal and post-operative sensitivity. ALPHA-PRO® White Varnish when applied practically becomes invisible, unlike traditional varnishes that cause unsightly yellow coloring of the teeth. ALPHA-PRO® White Varnish sets immediately on contact with saliva, leaving a smooth, thin layer. Unlike other varnishes in the market that require long application time, ALPHA-PRO® White Varnish only requires 2 hours. It is available in three great tasting flavors; melon, bubble gum and strawberry.

ALPHA-PRO® White Varnish

- Goes on clear
- Contains Xylitol
- Sets rapidly
- Gluten Free
- Delivers 22,600 ppm fluoride
- Rapid fluoride release
- Tree nut and peanut free
- Hexane Free

www.dentaltech.com // sales@dentaltech.com Visit us at: IDS 2019, Hall 4.2, Booth G060 Chicago Midwinter Meeting 2019, Booth 4407



Our Advertisers' Products

SABILEX: Microinjection machines Cartridges - Materials - FLEXIBLE PARTIALS



Sabilex is a leading manufacturer since 1951. High quality products, new technologies and constant research are the company's main concerns for achieving excellence and reliability.

SABILEX offers one of the most advanced injection systems in the market including:

I) Sabilex Injection Machines:

- •Fully automatic
- •Compact Design
- •Injection temperature: up to 400°C
- •Weight 12kg
- Easy programming
- •CE

2) Sabilex Injection Materials:

- 6 CE certified versatile multi-property materials to elaborate dentures:
- Flexifast, PremiunFlex and Flexiultra for the making of flexible partials.

- •Flexiacryl, a monomer free thermoplastic acrylic for the making of full and partial dentures. The flexibility you need. Bonds with regular acrylic.
- •Flexiacetal for the making of aesthetic retainers, frameworks and more
- Biostrong Peek thermoplastic resin for the making of frameworks, bridges, connectors and more

3) Vacuum sealed ready to use cartridges.

4) Sabilex Marketing and Training Support.

Quality marketing materials and support for Dealers, Dentists, Labs and Patients.

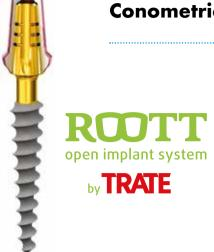
Sabilex exports worldwide. Interested dealers are welcomed to contact us.

www.sabilex.com // info@sabilex.com Visit us at: IDS 2019, Hall 11.2, Booth M030





Our Advertisers' Products



Conometric prosthetics. Fast and easy chairside solution.

The abutment profile of Compressive and Basal Implants of Roott open implant system allows for the use of an external connection system – conometrics.

Conometrics provides a way to retain prosthesis, additional abutment modifications, without the need of cement or screw.

Conometrics works on the principle of frictional contact and elastic deformation of the connecting coping.

These and other numerous factors ensure

the best biologic and prosthetic outcome. Using Conometric prosthetics solution with patented lifting technology for multiple unit restorations there is no need to use more screws or cement.

It has easy but strong telescopic fixation.

www.trate.com info@trate.com Visit us at: IDS 2019, Hall 2.1, Booth Aisle A No.051

EVE - Perfect Surfaces



EVE Ernst Vetter is one of the leading providers of rotary polishing instruments in the dental industry. With over 100 employees, EVE offers both dentists and dental technicians a comprehensive range of grinding and polishing instruments for all areas of application.

EVE products are available worldwide and are distributed via an ever-growing network of experienced trade partners.

One of the many product highlights in the EVE product range is the TWIST system. A polishing system with flexible lamels that simplifies the polishing process by reducing the number of applied shapes during the polishing process. One instrument for any dental surface.

www.eve-rotary.com // info@eve-rotary.com Visit us at: IDS 2019, Hall 4.1, Booth A-099





DMP presents BONASCAN



DMP, a European manufacturer of high quality dental materials with over 30 years of experience, exports worldwide to over 60 countries. DMP is defined by its commitment to clinical excellence, reliability, personalized customer service and competitive prices. Certified with ISO 9001 and 13485, DMP's products carry the CE mark and have U.S. FDA clearance.

DMP has enriched its VPS impression materials with the BONASCAN series. The scannable A-Silicones available now in 50ml and 380ml cartridges are designed specifically for CAD/CAM technology. The BONASCAN series is ideal for dentists who prefer traditional impression methods but



who want to take advantage of the benefits of digital technology. Optical scanning of the impression is made without additional surface treatment (no use of reflective sprays) resulting in excellent images without errors.

www.dmpdental.com info@dmpdental.com Visit us at: IDS 2019, Hall 10.1, Booth F069



33

Our Advertisers' Products

LEVANTE. ARTE ITALIANA







LEVANTE new born by PININFARINA creative genius is the new MEDESY Line. Pininfarina, a design house of international repute, is a symbol of Italian style in the

FERRARI, MASERATI, ROLLS-ROYCE & BENTLEY are among its prestigious customers.

Elegance, Purity of lines, Innovation, a few essential concepts which have inspired Pininfarina for LEVANTE project.

LEVANTE reflects a double approach:

- A distinct focus on ergonomics through the valorisation of the materials
- A strong resolution to design an ICONIC product

The LEVANTE handle is the perfect balance between ergonomic efficiency of the grip and a delicate design which emphasizes smooth lines, perfectly fitting the hand palm while holding. Silicone for alimentary use certified and approved by FDA.

Nonslip: the silicone texture increases the grip and maximising the hold of the product, even with gloves.

LEVANTE is available in a selection of bright colours.

www.medesy.it // info@medesy.it Visit us at: IDS 2019, Hall 10.2, Booth R-020

NOP Needle, single-use anesthetic dental needle





Spident's NOP Needles are used as a single-use anesthetic needle. The siliconized cannulas and the round cutting edge minimize the pain by reducing the trauma to the gum tissue and without coring. It is EO sterilized with a plastic pre-threaded hub for easy assembly. NOP has triple bevel tips with indicators for an "at a glance" orientation. Spident takes pride in using high-graded stainless-steel and plastic hub to ensure the quality of the needles.

The different colored boxes make it easier to distinguish between the sizes.

Due to many demands, NOP Needles

comes in 9 different sizes: 27G/21mm. 27G/30 mm, 27G/35 mm, 27G/38 mm, 30G/12 mm, 30G/16 mm, 30G/21 mm, 30G/25 mm, and 31G/12 mm.

www.spident.co.kr synergy@spident.co.kr export@spident.co.kr Visit us at:

- Dental South China 2019, Hall 15.2, Booth CO3
- IDS 2019, Hall 3,2, Booth A50
- Expodental Rimini 2019

Hall C3, Aisle 1 for Expodental Rimini





STERIL MAXIMUM

Class B autoclave designed and manufactured according to EN 13060.



Built-in vaporizer, which generates overall energy savings thanks to more rapid cycles and consequent drastic reduction in water and energy consumption. Stainless-steel chamber: Large graphic display, a complete management and control software, make the autoclave extremely user-friendly: each single operation may be dispayed in more than 10 different languages which can be selected and set up through the user menu. Built-in printer, electrical door lock and internal connection settings for water purification system.

The MTS (Memory Test System) is a technical backup which has been developped to assist the user with more reliable and faster diagnosis, reducing as a consequence the management costs. 10 different sterilization cycles and 2 test cycles ("Vacuum Test" and "Helix/Bowie&Dick Test"). It is possible to select both type-B cycles (6, with fractioned vacuum) and type-S cycles (4, with pre and post vacuum), according to the type of material to be sterilized.



BMS DENTAL S.r.I.

Via M.Buonarroti, 2 I - 23 - 25 - Z.Ind.le 56033 CAPANNOLI (PISA) ITALY Tel: +39 0587 606089 Fax: +39 0587 606875 www.bmsdental.it // info@bmsdental.it Visit us at: IDS 2019, Hall 11.3, Booth K051





LAUNCA Intraoral Scanner for Perfect Digital Dental Impression Taking



Since its establishment in 2013, Launca has been dedicated to designing, developing, manufacturing and marketing reliable, innovative intra-oral scanners for digital dental CAD/CAM process. Our product range covers digital intraoral scanner, and comprehensive CAD/CAM and software solutions. Launca DL-100 embraces digital dentistry with its fast and accurate optical impression technology. And the acquired 3D digital model on a high-definition touch screen is far more convenient for dentists to analyze clinical cases and communicate with patients than traditional impression. Its consistent reliability and accurate data acquisition provides dentists and patients

easy and comfort clinical experience.

www.launcadental.com efax@launcamedical.com

Visit us at:

- IDS 2019, Hall 3.2, Booth E009
- Chicago Midwinter Meeting 2019, Booth 5238
- Dental South China 2019, Booth 14.1E15





EsFlow, flowable nanohybrid composite resin



EsFlow is light-cured flowable composite resin for direct restorations. Recently evaluated by Dental Advisor, it was awarded with a 95% satisfaction and 4 1/2 stars. SPIDENT offers two types of viscosity; EsFlow(medium viscosity) and EsFlow LV (low viscosity). EsFlow is ideal for various indications. Its adequate handling provides excellent filling in the hard to reach places. Its esthetic shades are perfect for filling of Class III-V restorations. EsFlow also can be used for undercut block out, repair of composite, pit and fissure sealant and in orthodontics for braces. The physical characteristics make the product not only practical but also excellent in strength. Its compressive strength is 360 MPa which is higher than a hard composite resin. This gi-



ves the dentists confidence in the material's performance. EsFlow comes in 7 different shades (A1, A2, A3, A3.5, B1, B2, Blue) and EsFlow LV in 3 shades (A1, A2, A3).

www.sbident.co.kr synergy@spident.co.kr export@spident.co.kr

Visit us at:

- Dental South China 2019, Hall 15.2. Booth C03
- IDS 2019, Hall 3.2, Booth A50
- Expodental Rimini 2019 Hall C3, Aisle 1 for Expodental Rimini

ESFLOW Light Cured Nanohybrid Flowable Composite Res

Flowable Composite Resin

Not only as composite, but as sealant, as base liner, wherever you need it with adequate flowability

> Half million syringes are sold worldwide every year!

Quality guaranteed with 0 complaints!



Inquiries at synergy@spident.co.kr or export@spident.co.kr





Runyes - Looking for Global Partners!

Experience the brandnew method of Intraoral Scanning! Compared with traditional impression technology, powderless scanner 3DS has the advantages of efficiency, accuracy and stability. Applied to soft tissue perfect scanning effect, it's capable range includes digital repair, digitization of orthodontic, such as digital oral health records in various fileds. Impress your patients with efficient, stable, and accurate real-color impressions.

It completes digital oral data and improve the precision of the final restoration. 3DS makes scanning efficient and simple for dentists and assistants ensuring optimal comfort for patients. Please get in touch with us Tel: 008657427709922

www.runyes.com // runyes@runyes.com Visit us at: IDS 2019, Hall 11.1, Booth A050-B051

Renew Cleaning Products from Mid-Continental Dental Supply Co. Ltd.



Renew has now been on the market for over 30 years, is sold in 23 countries on 4 continents and is manufactured in Canada. We have two cleaners, one for dentures and the other for dental appliances like retainers, tooth aligners, night guards, sport guards and more.

Renew is a professional strength cleaner meaning the cleaning is faster and more thorough. Renew is powerful enough to remove 99.9% of oral bacteria and viruses and is guaranteed to remove Tobacco, Iron, Plaque, Coffee, Calcium, Calculus, Tea, Tartar.

Our most successful approach has been to sell exclusively to dental professionals and not in retail stores. This means patients must purchase from their local dental professional which acts as an auto-recall system for their practice. Once the patient returns for more Renew the dental professional can offer them services like relines, repairs or new appliances. Revenue comes from both Renew and dental services.

www.mid-continental.com partner@mid-continental.com Visit us at: IDS 2019, Hall 2.2, Booth D066







DENTAL UNIT CARE 33

Leading edge luxury and dynamic performance



Thermoplastic premium materials for removable and fixed dentures

DEFLEX injectable line.

- 7 types of materials (Polyamides, Acrylics, Acetal, PEEK)
- Different balances of flexibility and stiffness
- Ready-to-use cartridges
- Fully automatic injection machine

BULKFLEX injectable line.

BulkFlex is the line of injecting bulk materials of Deflex. Thermoplastic polymers of high quality presented in a big container, which permits to dose the necessary quantity for each denture.

- 4 types of resistant materials
- Metal-free
- Minimal shrinkage
- Easy to inject

OSSIS TI: INJECTABLE PEEK. NEW!

High performance polymer base on PEEK (Polyether ether ketona) for the elaboration of fixed dentures and partials.

Do not hesitate and contact us!

We will be pleased to inform you about all the possibilities and benefits of working with us.



www.deflexglobal.com // info@deflexglobal.com Visit us at: IDS 2019, Hall 2.1, Booth B-021







Quality Products for Dentistry Worldwide





For the last 23 years, our company has been supplying high-quality dental equipment, replacement parts and dental tubing made in USA. We proudly serve small and large businesses worldwide that include manufacturers, distributors and technicians.

Our extensive product line includes practical, yet attractive and dependable, air-driven delivery units and mobile systems, requiring minimal maintenance for a lifetime of operation.

In addition, our line of superior quality dental parts and tubing are the same essential assembly components in the manufacturing of well-known American, European and Asian dental equipment.

We invite you to visit www.dentalpartsusa.com or contact us at sales@dentalpartsusa.com for competitive quotations.

www.dentalpartsusa.com sales@dentalpartsusa.com Visit us at: IDS 2019, Hall 2.2, Booth A061



Visit us at

Hall 2.2 - Stand A061 12-16 March 2019



MADE IN USA

Equipment · Parts · Tubing



- Chairs, Units, Carts
 - Syringes
 - Valves & Regulators
 - Tubing
 - Arms & Trays
 - Foot Controls
 - Holders
 - Lighting & Bulbs
 - Vacuum Components
 - Fittinas
 - Service Items

DentalPartsUSA.com · sales@dentalpartsusa.com 418 N. Glendale Ave, Unit J, Glendale, CA 91206, USA

(818) 502-9954



NUCLEUS®LED micromotor



NUCLEUS®LED is the new innovative brushless electric micromotor which has been especially developed for endodontic procedures. Designed for dental professionals who require excellent performance and precision, micromotor has got LED illumination and standard ISO coupling which allows connection to any handpiece with fiber-optics and internal spray.

High flexibility and movement precision are anyway the key features offered by this new device. Precise Torque control, Auto-Reverse and Reciprocating functions are also special features available thanks to its BMC60 electronic board. During reciprocation, the connected endodontic file is first driven in a cutting direction and then it is reversed so as to release. As the angle in the cutting direction is greater than that in the reverse direction, one complete rotation is completed in several reciprocating movements and therefore the instrument progresses towards the apex. A special DUOPAD® control panel is also available.

info@teknedental.com // www.teknedental.com Visit us at: IDS 2019, Hall 11.2, Booth Q34



AdDent Advancing Dentistry. Through innovative, award winning products



AdDent's distinctive award winning products are made in U.S.A, FDA cleared, ISO and CE certified.

Calset Composite Warmer increases the depth of cure, reduces the curing time, improves marginal adaptation and reduces microleakage and polymerization stress. Permits highly filled composites to be dispensed easily and accurately.

CoMax Advanced Composite Dispenser extrudes highly viscous composite. It features one hand unloading, and is autoclaveable.

Trimax Composite Instrument for posterior composite restorations. Provides easy, reliable proximal contacts.

Microlux 2 Transilluminator System for diagnosis of proximal caries, periodontics, endodontics, crown and root fractures, lighted mirror and oral cancer screening. New dual intensity technology.

Rite Lite 2 Tri-Spectra HI CRI LED's recreate the visual spectrum produced by natural sunlight and indoor environments. Permits the perception of color unavailable from standard L.E.D's. Available with polarizing filter.

BioScreen/Oral Exam Light for use as an adjunct to an oral examination to enhance the visualization of oral-mucosal abnormalities including oral cancer:

www.addent.com // mpereyra@addent.com Visit us at:

- Chicago Mid-Winter Meeting Booth 3312
- IDS 2019, Hall IDS 4.2, Booth M48





Mestra new Work Box (ref. 080214)



Once again, MESTRA is at IDS 2019 Cologne. We will have the chance to meet our international clients from more than 50 countries all over the world.

Among the MESTRA's novelties for IDS 2019, we should mention a new work box equipped with a high luminosity LED lamp (absence of shadows inside). Provides an ergonomic work position, optimal absorption of powder by means of external suction (not included), and easy cleaning. Includes a wedge in the interior with support for micromotor.

This is the first member of a family of blast chambers of modular concept and very economical. Mestra will show them at the IDS fair in Cologne.

www.mestra.es // comercial@mestra.es Visit us at: IDS 2019, Hall 11.1, Booth F20/G29



EVERES - Climbing the evolution



EVERES ZERO and EVERES UNO are professional 3D printers based on DLP "Digital Light Processing" technology, designed and built to offer a user experience which has never been explored before.

- Fast & Accurate

The patent pending ZTT (Zero Tilting Technology) enables extremely fast printing routines with uncompromising quality. The PTFE bottom of the vat is not subject to degeneration during the photo-curing process of the resin. The first layer will be

precise and detailed as the last. The mechanical stress in the formation of the object is minimal.

- Immediate

The alignment and zeroing of the building platform take place automatically for every print job, without the need for any manual intervention, thus limiting any possible human error.

- Autonomous

The resin cartridge types are automatically recognized by Tag RFID; the resin loading/unloading operations are automatically managed at the start and at the end of every single printing process.



www.sisma.com // info@sisma.com Visit us at: IDS 2019, Hall 3.1, Booth Aisle H n°60, Aisle J n°69





Visit us: Hall 11.1 Stand F20/G29 From March 12 to 16, 2019



SEMIFLEX ACRYLIC



1st semi-flexible acrylic resin on the market.

- * Pouring technique. Method with gelatin or silicone.
- * Pink, white and transparent aesthetic hooks.

NO NYLON, NO POLIAMIDE

- * Aggregable, repairable. Allows to create new bases.
- * Grinding and polishing with conventional technique.
- * Without premature aging of the prosthesis as materials based on nylon or polyamide.





Proportion of use by weight: For every 10 g of powder add 8 g of











Qdent

SEMIFLEX ACRY



Qdent.



45°C - 45 min - 1,5 bar

Technical advice info@qdent-system.com

www.adent-system.com ONLY FOR REMOVABLE PROSTHESIS CLASS 1 CE

CE FOR 3

Automatic polimeryzer **POt** R-030425

Polymerizer pot with high capacity of tank (up to 6 litres), which allows

accommodate a considerable number of elements to polymerize. By means of an electronic control, temperatures can be regulated and maintained according to times defined by the user.

Its flexibility is sufficient to accommodate the vast majority of materials (polymerizable by pressure and temperature) present in the market. Due to its concept, it allows to carry out these tasks in a highly professional way and with a minimal intervention of the user.

The quality of the result is simply perfect.

| Height | 350 mm |
|---------------------|----------|
| Width | 360 mm |
| Length | 400 mm |
| Weight | 5.5 kg |
| Pressure | 2 bars |
| Maximum temperature | 100 °C |
| Tank volumen | 6 litres |
| Heating power | 600 W |















Looking for distributors

ZIACOM® manufactures, designs and commercializes Dental Implants, Abutments and Instruments. The Implants are made with Zitium®: High-performance Grade 4 Titanium and due to the stringent quality controls allow us to offer Lifetime Guarantee. Since its creation, ZIACOM®

has developed its activity on two pillars: Offering quality products at competitive prices. Over the last ten years, the company has been consolidated as a manufacturer; expanding not only into Europe, but also Latam and Asia. The ZIACOM® Portfolio includes all necessary for a Global Solution: Dental

implants, Prosthetic Abutments, Surgical Instruments, Biomaterials, Zinic®3D Software (for guided surgery), Ziacor CAD-CAM, Workshops and R+D+i.

www.ziacom.es // jointhefuture@ziacom.es Visit us at: IDS 2019, Hall 4.1, Booth A078 B079







Your First Defense In Restorative Preservation

Infinix - the first real advancement in dental restoratives available soon from Nobio. To learn more, visit us at IDS 2019, Hall 10.1, Booth 059 (Israel Pavilion).



nobio.com/products | +972.9.789.3000

© Copyright 2019, Nobio Ltd. All rights reserved.





Come to discover **OPERA** at **IDS 2019** trade show **Hall 11.3, Booth J050-K051**



Astek Innovations extends Pro-Matrix Range



Astek Innovations is an award winning manufacturer of dental products which are designed in the UK and distributed to over 65 countries. The product range reflects Astek's core values of quality, value and performance. Several products have been developed to improve dental procedures or reduce the risk of cross-contamination.

The range includes:

- Pro-Matrix, a disposable, versatile matrix band, which can be used with all restorative materials in all quadrants. We are excited to introduce new Pro-Matrix Curve
- Pro-Tip Turbo disposable syringe tips which have a double chamber design and are compatible with most syringes.
- inSafe safety syringe which provides complete protection from the beginning of the dental procedure through to the disposal of the needle.
- Alma range of Prosthetics Instruments which facilitate the production of highly accurate dentures.
- Pegasus dental consumables, a range of

products designed to meet your everyday dental needs including Transform Heat Mouldable Impression Trays

www.astekinnovations.co.uk info@astekinnovations.co.uk Visit us at: IDS 2019, Hall 10.2, Booth L055



IMICRYL DENTAL has been manufacturing for 30 years

IMICRYL, was established in 1987 to produce high-quality materials for Dental Clinics and Laboratories. Our products are exported more than 40 countries. We are looking for developing our business relations and new marketing opportunities all over the World. IMICRYL has wide product range including Composites, Cements, Bonding, Teeth, Acrylics etc.

We are proud to announce our **ALL IN ONE UNIVERSAL BONDING** is top on adhesion performance.

Nova Compo B Plus adhesive contains 2 functional monomers to form a better

double chemical adhesion. MDP monomer and Carboxylated methacrylate monomer. It can be used in total-etch, selfetch or selective-etch mode

www.imicryl.com.tr sales@imicryl.com.tr Visit us at: IDS 2019, Hall 11.3, Booth F040 F041









Avoid needlestick injuries the safe and simple way with inSafe

- Needle protected by lockable sleeve
- · Choice of aspiration type
- Autoclavable syringe
- One handed disposal of contaminated needle



A single-use solution for amalgam and composite restorations





Heat mouldable impression trays to create precise primary impressions





Can be moulded with hot water in less than 60 seconds at chairside

- Facilitates impressions where unusual soft tissue, bone shape or tooth position exist
- Enhanced anatomical shape
- · Extremely strong

Pro-Tip TURBO

Disposable syringe tips - guaranteed dry air every time

- · High power air jet
- · Prevents cross-contamination
- Sealed separation of air and water
- Locking system secures tip safely



- High tension for better compacting
- · Easy contouring to tooth shape
- · Suitable for use with wedges & rubber dams

Pro-Matrix Curve has the additional benefits of:

- · Pre-contoured to tooth shape
- · Longer band for larger teeth

Come and find out more; We are exhibiting at IDS 12th -16th March 2019 Hall 10.2 Stand L055



Curve







High performing dental consumables to meet your everyday needs

Range includes:

- Restoratives
- · Impression Materials
- Hygiene Products

We are always interested to hear from prospective new dealers. To find out more: email: info@astekinnovations.co.uk | www.astekinnovations.co.uk

Implant 3D Software Guided Surgery Solutions

Implant 3D software allows you to perform three-dimensional implant simulation directly on your PC. It simulates the positioning of implants on two-dimensional and three-dimensional models, identifying the mandible nerve, tracing panoramics and sections of the bone model, displaying the three-dimensional bone model with the ability to calculate bone density. By using Implant 3D, the dentist can plan implant-prosthetic surgery more safely, efficiently and quickly.

Implant 3D software allows the design of a surgical template for performing implant-prosthetic interventions in guided surgery. Implant 3D allows you to create



gums supported, teeth supported, bone support surgical guides.

With a few clicks of the mouse you can obtain an extremely precise and customized surgical guide. Simply by selecting the edge of the surgical guide and the type of sleeves to use, Implant 3D generates the STL file ready to be printed with a 3D printer.

www.implant3d.com info@mlsw.com Visit us at: IDS 2019, Hall 2.1, Booth A030



X-VIEW Only 3D



Trident introduces the most advanced CBCT- Cone Beam Computed Tomography- technology, to capture excellent quality and reduced radiation exposure images. The Only 3D is an affordable and easily operated system created to enhance the accuracy and reliability of your professional practice by providing very realistic images of the maxillofacial region.

The advantages offered by the only 3D, make it an essential tool for proper implant treatment planning:

Real FOV 8,5 \times 8,5 cm (direct acquisition) DC pulsed generator CMOS Flat panel sensor 13 \times 13 cm active area with 85 μ m pixel size New geometrical calibration XELIS Dental Implant Planning Software Convenient patient positioning for better treatment 7-inch color touchscreen

trident-dental.com info@trident-dental.com Visit us at: IDS 2019, Hall 11.3, Booth G071



Implant 3D Software

for distributor.



Dental Implant Simulation

In House surgical guide creation



Media Lab Inc.
Piazza IV Novembre, 4 - Milano - Italy
Ph. (+39) 01.87.51.77.75 • info@mlsw.com

implant3d.com



Meet Media Lab in 2019



DENTAL | RIMINI
MEETING | ITALY
HALL C1 BOOTH 194

Varioaxis by Paragon Tools – Simplify the Complex



Paragon Tools, the leading high-performance dental milling tools company, has joined efforts with the IBO, abutment manufacturer, and Biozeram, dental CAD/CAM experts, to develop the Varioaxis System, the first all-in-one solution for milling angled screw channels on implant level.

With Varioaxis System, dental labs with open CAD/CAM systems will be able to solve complex cases in a more effective, simple and practical way without regard to their experience or CAM knowledge. Varioaxis System includes a CAD library with nominal dimensions and ready-to-mill morphologies and only 3 tools are required to mill angled channels in any implant connection, in addition, the Varioaxis milling tools with TiSi+ coating provide an unrivalled performance, durability and

productivity for the lab. With Varioaxis System, Paragon Tools keeps setting the standard in high-performance milling tools and innovative milling solutions.

www.paragon.tools info@paragon.tools Visit us at: IDS 2019, Hall 11.3, Booth J81



DENTMATE

LUMINDEX5 LED Headlight




"Make it simple, but easily manageable" A LED Headlight for dentists with exclusive design concept and technique. LUMINDEX 5 is designed to follow up user's feedback and request to fit every situation with the best lighting. The Uniform Light Spot delivers a crisp and sharp image while the dual lens adopted small size and shadow-free Image with coaxial alignment design. Our mobility mount is easy to rotate the cord

to 4 directions without hindering the vision and operation, and the wire is replaceable. With the modern QI wireless charging technology and the charging base is designed to be pogo pin-free.

www.dentmate.com.tw info@dentmate.com.tw Visit us at: IDS 2019, Hall 4.1, Booth C079

NOVOBRUSH

Novobrush BrushTips



Novobrush BrushTips are "Made in Germany" dental applicators of unmatched quality. Intended for the use with the Novobrush BrushTip Handle, BrushTips are a top selling product useful for a wide array of dental fluids. The pointed tuft ends enable precise application and are available in both, medium and fine tips. Our products are manufactured in unparalleled quality, using state of the art optoelectronic quality controls. Through our innovative, miniature design, our disposable BrushTips reduce waste by up 80% when compared to common bendable applicators and brushes. The ergonomic Novobrush

BrushTip Handle enables consistent and reliable application. Novobrush BrushTips are available in re-closable bags, BrushTip-Kits, or custom packaging. We offer a complete packing service, UDI compliant. Private label welcomed. Along with high quality BrushTips, we also offer our world-renowned Novobrush MicroTips, Flock Applicators and pointed Brush Applicators. Novobrush is FDA-registered.

For more information please feel free to visit www.novobrush.de.

www.novobrush.de sales@novobrush.de



AN ALL IN ONE SOLUTION FOR MILLING **ANGLED SCREW CHANNELS** DEVELOPED BY EXPERTS IN
MANUFACTURING HIGH-PERFORMANCE
DENTAL MILLING TOOLS.

varioaxks

by PARAGON TOOLS

+ SIMPLE

Only 3 tools are needed for milling angled screw channels in any implant connection.

+ EFFECTIVE

Its cutting edge radius and nanocomposite ceramic TiSi + coating provide less wear even when milling complex alloys.

+ PRACTICAL

Implant-level CAD libraries with nominal dimensions and millable morphologies. Ready to launch to CAM software.

Contact us: info@paragon.tools

*Patent pending

2019 12.-16.3.2019

Find our stand in: **Hall 11.3 J81**





iRES Sagl - Swiss Implant Company IMPLANT SYSTEM IMAX

Manufacturer: iRES SAGL (Lugano - Switzerland)

Morphology: Cylindrical coronal part, slightly conical implant body, conical apex, flat tip, 2 apical and helicoidal cuts. 55° double thread over the entire body implant with a pitch of 1,2 mm (0,6 mm/thread); each turn allows to go down of 1,2mm, speeding up the insertion phase, increasing the insertion torque. Surface: Surface treatment (sand blasting with small and large grits, double etching acid, cold plasma decontamination) - Sterilization gamma ray. Machined (no surface treatment on the body implant) - Hybrid (partial surfa-

ce treatment on the body implant) Imm neck machined (surface treatment on the body implant) - Hybrid with hyaluronic acid (partial surface treatment on the body implant with hyaluronic acid allover the body implant).

Implant Lengths (mm): 6 - 8 - 10 - 11.5 - 13 - 16

Implant Diameters (mm): 3.3 - 3.7 - 4.1 - 4.7 - 5.2

www.ires.dental // info@ires.dental Visit us at: IDS 2019, Hall 4.1, Booth F39

Biotech Dental

Since more than 30 years, Biotech Dental designs and distributes cutting edge solutions for the dentists; it elaborates products and services that accompany the doctors in their practice and answer patient needs. Today, it has been more than a decade that Biotech Dental started investing in **R&D** for dentists with **Smilers**® and dental technicians with Circle®, At Biotech Dental we create for innovation to rhyme with progress, for technology and professionals to unite and serve the patient well-being, for future to be our present. Circle® revolutionize the manufacturing of fixed and removable prostheses by using digital flow that gathers dentists and laboratory around a high technology 3D manufacturing process. Also, in the purpose to assist the work with the best technologies, it proposes innovative digital interfaces:

•A digital interface intended to the **dentists**, compatible with all optical impressions that allows them to order digitally 100% of prostheses.

• A digital interface intended to the **laboratories** that allows them to mode dental



prostheses semi-automatically in a 5 times quicker process.

It is a world premier that Circle® presents at the IDS, the first custom-made, removable prostheses, fully designed with a digital process and 100% produced in France. Smilers® provides the best innovative solutions and accompanies dentists in the transformation of their profession. We focus on offering devices that perfectly respond to present and future dentists and patients' needs. For this reason, we have developed Smilers® aligners: a technological, custommade medical devices, the first aligners 100% produced in France. In addition to giving back the smile to the patient, our ambition is to build a strong & sustainable partnership with the dentists by guiding them to learn and practice this new solution dedicated exclusively to them. All among the process, they are supported by a team of invisible orthodontic experts to



help them to overcome the challenges and reach successful treatments. To perfectly respond to patient needs, we keep enhancing our solution with the best innovations. We are convinced that the future of invisible orthodontics lies in mastering the **tooth movement** and the bone protection. For this reason, we have invested in R&D to build a technology that gives our orthodontists the possibility to elaborate guaranteed treatments by predicting the bone movement.

www.biotech-dental.com export@ biotech-dental.com Visit us at: IDS 2019, Hall 3.2, Booth A041





















1000+ parts for handpiece repair and only one supplier



We produce and distribute parts for handpiece repair in more than 45 countries around the world.

Our products are suitable for world's best known dental brands.

We are developing innovative technical solutions and always looking for an improvement in our parts. We support our clients with technical information and repair tips.

Wide range of spare parts:

- 1. Turbine rotors, push buttons, keys
- 2. High & low speed bearings
- 3. Micromotor parts
- 4. Contra angle parts

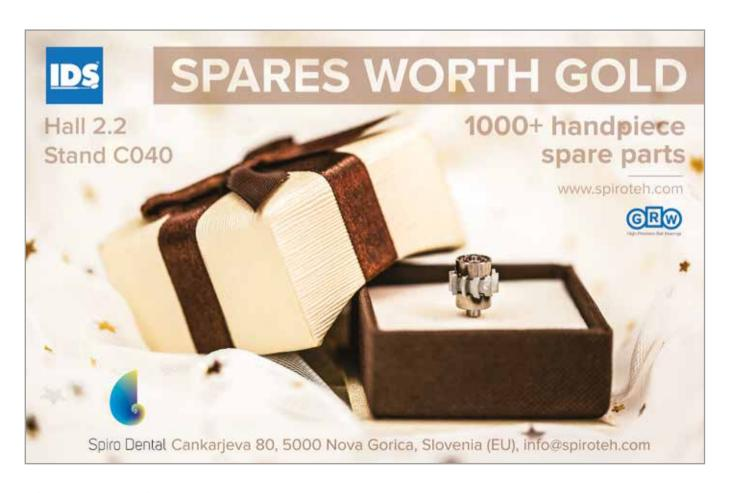
- 5. Handpiece LED & Xenon bulbs
- 6. Fibre optics
- 7. Unit hoses
- 8. Suction tubes
- 9. Repair tools
- 10. Washers & O-rings

Order spare parts at one supplier and take advantage of:

- 1.Technical support
- 2. Fastest delivery time
- 3. Competitive pricing
- 4. Reliable supply
- 5. Catalog of 170+ pages

It is your TIME FOR A QUALITY TURN!

www.spiroteh.com info@spiroteh.com Visit us at: IDS 2019, Hall 2.2, Booth C040





Make Your Mark with W.R. Rayson Export Ltd.





W.R. Rayson Export Ltd. has been manufacturing a variety of quality dental products at the best prices for over 50 years. These products include Articulating Papers, Films, and Foils, manufactured at our facility located in Burgaw, North Carolina, USA. What separates us from most manufacturers is that we offer personalized service. Smaller quantities are not a problem, so please inquire about our products and capabilities.

www.wrraysonexport.com info@wrrayson.com Visit us at IDS, Hall 4.2, Booth H56

Quality Dental Articulating Paper, Foil & Film

From the worlds largest manufacturer of private label articulating paper.

www.wrraysonexport.com

info@wrrayson.com

800.526.1526



Hall 4.2 Booth H56




Articulating Products

- •Paper
- •Film
- Foil

Mixing Pads

Matrix Strips

TrollDental Sweden AB





We specialize in holders and covers for sensors and image plates. The renowned high quality and level of innovation of our sensor holders and sensor covers has led to close co-operation with brands as Planmeca, Vatech and Gendex.

Another top-quality product is the TrollFoil articulating foil, always high ranking in buying guides.

TrollFoil has been on the market for 20 years, proving itself with dentists every day. The double-sided 8 microns thick foil has no problem marking wet or dry surfaces. TrollFoil is mounted in its own frame, no forceps needed.

TrollDental is currently supplying products in all parts of the world through own selling companies or re-sellers. TrollDental is headquartered in the heart of Scandinavia. As a family owned Swedish company, we follow the Scandinavian tradition of design and engineering. We develop and manufacture products that are highly functional and elegant. Products that provide consistency, accuracy or simplify procedures.

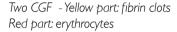
www.trolldental.com // info@trolldental.com Visit us at: IDS 2019, Hall 11.1, Booth F011



CONCENTRATED GROWTH FACTORS

a new medicine for tissue and bone regeneration.







Fibrin clots



Tissue regeneration is a continuing challenge both in biological and clinical terms. Regenerative medicine and tissue engineering are continuously making huge advances in the identification of new strategies in the field of tissue regeneration. In this field, platelet concentrates represent an interesting and innovative therapeutic alternative, as they provide a rich source of autologous growth factors involved in the induction of cell proliferation, in extracellular matrix remodeling and in the angiogenetic mechanisms, that take place during the different stages of tissue regeneration. Platelet preparations are obtained from patient's venous blood through a standardized protocol of centrifugation, that sometimes, using the addition of exogenous substances, allows to isolate a fraction rich in platelets and growth factors, called "platelet concentrate" or "platelet gel".

The platelet growth factors have extremely high efficiency in every biological process, in which it is necessary to stimulate tissue repair, growth and modulation of cell life and self-control of the immune system. The technique of platelet concentrates moves plasma rich in growth factors from the blood to the treatment area, speeding and tracking the natural processes of healing. Concentrated Growth Factors (CGF), developed by Sacco in 2006, is a special type of platelet preparation with great potential for clinical application.

At the base of the regenerative process, three factors are particularly important: the scaffold (organic, natural or synthetic), growth factors and autologous cells. All these elements are present in the CGF which is obtained by a "one-step" centrifugation process of the blood samples, using a special centrifuge (Medifuge Mf 200, Silfradent srl, Forli, Italy), without the addition of exogenous substances. Its main characteristic lies in its consistency; in fact CGF is an organic matrix rich in fibrin, thus more dense than other platelet concentrates, able to "trap" a large amount of platelets, leukocytes and growth factors, (Rodella et al. 2011) showing regenerative properties and versatility.

These features, together with the simple and standardized centrifugation protocol MEDIFUGE, make the CGF a superior autologous product which can be used in different areas of regenerative surgery; for example in dentistry, maxillofacial surgery, cosmetic surgery and orthopedics.

Its clinical efficacy, has so far been demonstrated in various situations ranging from filling of extraction sockets (Tadić et al., 2014), to the filling of the cavities after cystectomy (Mirković et al., 2015), to interventions of sinus lift and augmentation of the crestal profile (Kim et al., 2014; Del Fabbro et al., 2013; Sohn et al., 2011). In addition, CGF features, make it suitable to be used both alone and with bone particulate or autologous biomaterials (Gheno et al., 2014). In conclusion, if it is true that the blood is the "source of life" for the organism, platelets in it play an important role in the body's regenerative processes.

The research, however, does not stop and Silfradent has still in progress studies at several universities in Italy (University of Bari, University of Brescia), Europe (ACTA Amsterdam University, Dental School-Medical University Vienna; University of Warwick - UK) and also outside Europe (IPK center Hospital Havana-Cuba; Almejiera center Hospital Havana-Cuba).



CGF biological membrane



Bone-Ring graft material mixed with CGF



Visit us at: IDS 2019, Hall 11.2, Booth R040-S041



Monoka Glan S Monoka Glan S Sendai World-Class HONSHU System okyo

Izu Is.
Hachijo Jima
Aoga Shima
Sumisu Jima
Tori Shima

JAPAN okohama

The history of Japan's public health insurance system goes back more than a century and Japan has maintained its current world-class system, which is called a "Universal Health Insurance System", for ove 50 years of this history. Nevertheless, ir recent years, population aging and a declining birthrate have made for a rapidly progressing trend and the nation's financial situation has been worsening. It is therefore becoming increasingly difficult to maintain this valuable system that deserves being kept in place for the future.

silvia.borriello@infodent.com

lapan, located in Northeast Asia, is an archipelago set between the Sea of Japan to the west and the Pacific Ocean to the east. It shares no contiguous land borders with any other nation, but due to the large number of islands within its territory, it has an extensive maritime boundary. While lapan comprises 6,848 smaller islands, a large majority of its population inhabits the four main islands: Honshu, Kyushu, Hokkaido and Shikoku (in descending order of population). Its four island and the many small archipelagos are divided into 47 prefectures (regions). Due to mountainous terrain, the land available for urban development is limited. The country is a constitutional monarchy with a parliamentary system of government. It is a highly urbanized country and is host to one of the largest metropolises in the world, Tokyo. The country's 127 million population is ageing rapidly and shrinking due to low birth rates, increased life expectancy and its immigration policy. This has led to what some claim is an imminent demographic crisis.

World's third-largest economy, Japan's national gross domestic product (GDP) amounts to approximately 4.937 trillion US\$ (2016), with a GDP per capita of 40,686 US\$ (PPP) and a total health expenditure of around 10% of GDP, ranking 3rd, in health expenditure, among 34 OECD countries. With a corresponding high standard of living, level of development, safety and stability, it has made many noticeable successes in health since its universal health insurance system was founded in 1961. This includes the full

implementation of universal insurance coverage, providing comprehensive coverage to all lapanese citizens, achieving the world's highest life expectancy and the control and even eradication of common infectious diseases. In addition, alcohol consumption and transport accident deaths have decreased substantially over the past 50 years. However, despite the many achievements, in recent decades, the incidence of noncommunicable (NCDs) and degenerative diseases has increased significantly. This increase, along with population ageing, has placed a strain on the national health system. Coupled with over two decades of economic slowdown, Japan must now find policies that balance universal insurance coverage, service quality and financial sustainability. There is an urgent need to scale up effective coverage of preventive and public health interventions to further reduce the disease burden from NCDs. In addition, although the overall life expectancy and healthy life expectancy have been increasing in Japan, there are increasing disparities among prefectures, demonstrating a need for regionspecific health policies.

The Healthcare System

Japan is called a welfare country and the Ministry of Health, Labour and Welfare (MHLW) is the central leading organization in the Japanese healthcare system, characterized by excellent health outcomes at a relatively low cost. The system emphasizes equity, facilitated by

World's third-largest economy, Japan's national gross domestic product (GDP) amounts to approximately 4.937 trillion US\$ (2016), with a GDP per capita of 40,686 US\$ (PPP) and a total health expenditure of around 10% of GDP, ranking 3rd, in health expenditure, among 34 OECD countries.

universal insurance coverage through social insurance premiums and tax subsidies, with virtually free access to healthcare facilities. The universal health insurance system covers almost all medical procedures, dental care and drugs and is operated by either the national or local government.

The fee schedule is reviewed every two years and inclusions/exclusions of each treatment option within the insurance scheme is reviewed by an expert committee established through the MHLW.

While there are several official lapanese health insurance systems, all citizens must be covered by one of them. There are two major types of insurance schemes in Japan: Employees' Health Insurance and National Health Insurance (NHI). Employees' Health Insurance is provided to employed workers (company employees and public servants) and their dependents, while the NHI is designed for self-employed and unemployed people and is run by municipal governments (i.e., cities, towns and villages). Employees' Health Insurance is further divided into four major categories: Japan Health Insurance Association (IHIA), Society Managed Health Insurance (SMHI), Mutual Aid Association and Seamen's Insurance. Japan does not have a single insurance fund; insurers are divided into approximately 3,000 organizations. Moreover, the premium rate largely differs from one insurance scheme to the next: this fragmentation is a source of inefficiency in the system and inequity in premiums. Although there are several cross-subsidy systems among insurance schemes, mainly for the financially weak NHI, financial sustainability and equity among insurance schemes remain major challenges for the Japanese health financing system, especially when considering the rapidly ageing society.

The government regulates and controls nearly all aspects of the health system, at three levels: national, prefectural (regional) and municipal (cities, towns and villages), where service delivery and implementation are mainly handled by prefectural and municipal governments. Several professional organizations such as the Japanese Medical Association, the Japanese Dental Association and the Japanese Nursing Association are also actively involved in health policy processes. The way in which the MHLW interacts



Almost all practicing doctors and dentists are registered in the public national health insurance scheme as insured doctors and provide treatment according to a fee-for-service system.



with these professional organizations, including the private sector, care providers and patients, is however notably complex. Across the 47 prefectures, there are a total of 1,718 municipalities. There are three types of municipalities in Japan: cities, towns and villages. The Central and local (prefectural/municipal) governments are responsible by law for ensuring a system that efficiently provides quality healthcare services. The Central Government sets the nationally uniform fee schedule for insurance reimbursement and subsidizes and supervises local governments, insurers and healthcare providers. It also establishes and enforces detailed regulations for insurers and healthcare providers at the prefecture levels. Japan's 47 prefectures implement those regulations and develop regional healthcare delivery with their own budgets and funds allocated by the national government.

Almost all practicing doctors and dentists are registered in the public national health insurance scheme as insured doctors and provide treatment according to a fee-for-service system. In general, after receiving treatment by an insured doctor or dentist, patients make partial payments (co-payments) of the total cost to the clinic or hospital. The nationally uniform fee schedule (i.e., amount of reimbursement, including the patients' co-payment) covers most healthcare procedures and products, including drugs. The health insurance pays 70–90% of the cost while the

remainder is paid by the insured as co-payment. The co-payment rate as of March 2017 is as follows: pre-elementary school = 20%; elementary school up to age 69 years = 30%; age 70-75 years = 20% and age 75 years or above = 10%. Thus, the cost of insurance treatment provided is the same, throughout the nation, fixed by the fee schedule. There is no price difference between private and public institutions. There are certain exemptions. Low income earners do not necessarily have to pay the cost directly to the clinic. In addition, elderly persons, as specified above, may pay directly but at a reduced rate (10-20% of the cost) according to their income. Moreover, the Japanese health insurance system has a reimbursement scheme for patients who receive costly treatment services such as cardiac surgery, where the patient's payment over a certain amount is refunded later. Under this health insurance system, Japanese people can receive high-quality healthcare services at a relatively low cost, both in public and private institutions.

In 2017, there were a total of 479 health centers throughout Japan. These health centers take the role of the central administrative management office for the regional public health services. There were also 8,442 hospitals and 101,529 clinics, predominantly privately owned. Compared with other OECD countries, inpatient care in Japan is characterized by longer average hospital stays, with a

larger number of inpatient beds per capita. Japanese hospitals are in general well equipped with high-technology devices such as computed tomography (CT) and magnetic resonance imaging (MRI) scanners. There is no restriction on hospitals that prohibits the purchase of medical equipment and hospitals are free to open any specialty department without authorization from the Central Government. Two out of every three hospitals, including psychiatric hospitals, have whole-body CT scanners.

Healthcare in Japan is predominantly financed by publicly sourced funding. In 2015, 85% of health spending came from public sources, well above the average of 76% in OECD countries. Direct out-of-pocket (OOP) payments contributed only 11.7% of total health financing. The health insurance coverage rate was nearly 100% while the share of household consumption spent on OOP payments was only 2.2%, 0.6% less than the OECD average of 2.8%. Despite the relatively low OOP payments, the key challenges in Japan are population ageing, rapid increases in chronic illness, escalating medical expenditure, contracting fiscal space and pressures on the healthcare workforce. Reforms of the financing system and greater efficiencies in health systems will be necessary to sustain good health at low cost with equity in the future.

To deal with the rapidly increasing ag-

Trends in Healthcare Expenditure in Japan, 1995-2014

| Expenditure | 2000 | 2014 |
|---|------|------|
| Total health expenditure
(% GDP) | 8 | 10 |
| Public expenditure on health (% of THE) | 81 | 84 |
| Private expenditure on health (% of THE) | 19 | 16 |
| Government expenditure on health (% of GTE) | 15 | 20 |
| OOP payments
(% of PHE) | 81 | 85 |
| OOP payments
(% of THE) | 16 | 14 |

Notes: GDP: gross domestic product; THE: total healthcare expenditure; GTE: government total expenditure; PHE: private health expenditure; OOP: out-of-pocket Source: World Health Organization, 2017

ing population, in April 2000 Japan introduced the "long-term care insurance system" to deliver health and welfare services for the elderly (65 years or over), so that they can live independently as long as possible. The long-term care insurance covers 90% of the service-related costs, while the remaining 10% of costs are paid by the user. The services provided under this scheme include home visit nursing. day-care or short-stay medical service, etc. In-home healthcare guidance, doctors, nurses, dentists, dental hygienists or other medical professionals visit the homes of users who have difficulty in making a hospital visit. The long-term care insurance system has now come to have an important role as a system designed to assure an affordable and comfortable life for elderly people and their family members.

Furthermore, in 2000, a National Health Promotion Campaign for the 21st century, "Healthy Japan 21", was proposed to prevent lifestyle-related diseases (non-communicable diseases such as cancers, cardiovascular diseases, diabetes and chronic obstructive pulmonary disease). "Healthy Japan 21" set up national goals for improving lifestyles, reducing risk factors

and decreasing diseases. Oral health was one of the NCDs conditions identified and specific goals were set to **prevent tooth loss.** In the second "Health Japan 21" specific goals are indicated and include: (1) nutrition and dietary habits; (2) physical activity and exercise; (3) rest; (4) alcohol use; (5) tobacco use and (6) oral health. Among the goal related to oral health for 2022 are the increase in proportion of persons aged 60-69 years with good mastication function to 80%; increase in the proportion of 40-year-old persons with no missing teeth to 75%; decrease in the proportion of persons in their 40s with progressive periodontitis to 25%; increase in the number of prefectures where 12-yearold children have fewer than I DMFT and increase in the proportion of persons who received a dental check-up during the past year to 65%.

Oral Health

Dental care in Japan dates back to the late 1980s. In 1989, the Ministry of Health and Welfare started to advocate for the "8020" (eighty-twenty) campaign, which attempts to improve dental health among those aged 80 years older by maintaining the presence of at least 20 natural teeth.

Because major reasons for the natural loss of teeth are periodontal disease and cavities, attention has been paid to these diseases, including annual check-ups for elementary and junior high school students. People can use the dental healthcare services provided by the health insurance system and dentists are paid using a fee-for-service system, although some restrictions apply to the materials that can be used. Consequently, dental services under the national health insurance system are available for most restorative, prosthetic and oral surgery treatment. They include services such as fillings, endodontic treatment, crowns, bridges, dentures and extractions. Higher cost items (e.g. gold crowns and bridges, metal plate dentures, implants and orthodontic treatment for cosmetic purposes) are excluded. Preventive services are also excluded as the current health insurance system only covers treatments for existing diseases. In such cases, dental fees are negotiated between the dentist and patient, with the patient paying the entire sum out-of-pocket directly to the practitioner. Delivery of dental treatment services to bed-ridden



Therefore, all people can receive dental treatment at a relatively low cost, with the same fees applying throughout the nation.

Workforce Data (2016)

| | Total Number | Female |
|-------------|--------------|-----------------|
| Physicians | 319,480 | 67,493 (21.1%) |
| Dentists | 104,533 | 24,344 (23.3%) |
| Pharmacists | 301,323 | 184,497 (61.2%) |

Source: Ministry of Health, Labour and Welfare Survey of Physicians, Dentists and Pharmacists in 2016. Available online:http://www.mhlw.go.jp/english/database/db-hss/dl/spdp_2016.pdf

people at home or in aged care centers by dentists are also covered in this public health insurance scheme. Therefore, all people can receive dental treatment at a relatively low cost, with the same fees applying throughout the nation. These services are mainly conducted by private dental practitioners under contracts with local governments.

Dental Workforce

Three regulatory professional dental licenses are issued in Japan: dentists, dental hygienists and dental technicians. There is no licensing system for dental chairside assistants. In 2016, the total number of dentists was 104,533. The dentist ratio per

100,000 people is 82.4 practitioners and as in many nations, the distribution is unequal. The highest dentist to population ratio is in Tokyo (118.2) and the lowest is Fukui Prefecture (54.7); more than twice the regional difference of dentist distribution is observed. Compared with the OECD average, Japan has a larger number of dentists. There are over 68,730 dental facilities (mainly private dental clinics) in total throughout Japan.

More than 97% of the dentists engage in providing dental treatment at private or public dental institutions. The number of public dentists who engage in full-time

administration work is only 348 (0.3%). Therefore, in Japan, most of the public dental activities are conducted by private dentists on a part-time basis.

For example, a local government municipality contracts with a private dental practitioner to carry out the role of a school dentist. Local government pays the contracting dentist as a school dentist and the dentist is responsible for the performance of school oral health activities, usually in a part-time capacity. This public and private mixed dental performance is one of the unique characteristics of the Japanese oral healthcare system.

After a 6-year course at dental school, all students must take a national board dental

Numbers of dentists in Japan (2016)

| | Number | % |
|--|---|--|
| Dental practice Private office (employer) Private office (employed) Hospital Education institute | 101,551
(59,482)
(29,684)
(3,077)
(9,308) | 97.1% (56.9%) (28.4%) (2.9%) (8.9%) |
| Research institute Administration/public service Others Total | 1,195
348
1,430
104,533 | 1.2%
0.3%
1.4%
100.0% |

Number of Dental Schools

I NationalI Local GovernmentalI7 Private UniversitiesTotal enrolment (2017) – 2,720

In Japan national programs for pre-school children are conducted by local government free.

examination. The MHLW manages this national board examination and regulates the issuing of dental licenses. The pass rate of the national board examination is relatively low, around 65–70%. In 2018, 3,159 dental students took the examination and 2,039 passed (64.5%). Without passing this examination, a dental graduate cannot get a dental license. At least one year's worth of clinical postgraduate training has been mandatory since 2006.

Most hygienists' institutions are 3-year-period vocational schools. Eleven schools however provide a 4-year-period university bachelor's degree programs in the universities. Hygienists also need a national license and the proportion of dental hygienists who pass the national examination is high and around 95%. Every year around 6,500 new dental hygienists are produced.

Most of the schools provide 2-year-period education. Three universities have 4-year-period bachelor's degree programs for dental technicians. After graduation, a pass in the national board examination is necessary to get a license to practice as a dental technician.

Oral Prevention

Pre-school children - In Japan national programs for pre-school children are conducted by local government free of charge. They include physical, medical and dental examinations of all children. Private practitioners (i.e., doctors and dentists) contribute to the conduct of these examinations in turns at the community health centers. This means they

Workforce Data (2016)

| Active Dental Hygienists | 123,831 |
|---|---------------|
| Working in private dental clinics | 112,221 (90%) |
| Working in hospitals | 6,259 (5%) |
| Working in Public Sector
(i.e. prefectures, municipalities,
health centers) | 2,754 (2.2%) |
| Teaching staff in Education Institutes | 873 (0.7%) |
| Dental hygienists' education institutes | 166 |

Number of Dental Technicians (2016)

| Active Dental Technicians | 34,640 |
|--|----------------|
| Working in dental laboratory offices | 24,972 (72.1%) |
| Working in hospitals or dental clinics | 9,166 (26.5%) |
| Dental Technicians' schools | 54 |

become part-time "public doctors/dentists". Medical or dental treatment is not provided at the health centers and only preventive services are available. Oral health education is also offered to mothers and children by dental hygienists.

Schoolchildren - Every public primary, junior and senior high school has an appointed school dentist. The roles of school dentists include the conduct of an oral health examination at least once a year on each child at school and contributing to implementing the school's oral health education. According to the standard procedures and guidelines, school dentists check the oral health status of all the students for conditions such as dental caries, malocclusion, gingival status, dental plaque and temporomandibular disorders. School dentists do not provide dental treatment in the school but if oral health problems are detected, the school dentist recommends that they should seek dental treatment under the public health insurance scheme. Schoolchildren can receive comprehensive dental care at any public or private dental offices.

Adults - According to the "Industrial Safety and Health Act", employers must provide annual medical check-ups for all the employees in any company which has more than 50 workers. On the other hand, the Act does not include a duty for dental check-ups for employees as such, the number of companies providing good oral health promotion programs is very small. According to the "Health Promotion Law", local governments (municipalities) are to provide free or low-cost "periodontal disease examination programs" for their adult population by way of contracts with private dental practitioners. However, the rate of participation for the eligible persons in these programs is very low, about 10-15%. Therefore, in Japan, the oral health program for the adult population is based on an individual's personal responsibility for care, self-



Every public primary, junior and senior high school has an appointed school dentist.

Prevalence of Dental Caries in Deciduous Teeth

| | Year
1957 | Year
2016 |
|------------|--------------|--------------|
| 5-year-old | 94.5% | 39.0% |
| 3-year-old | 81.8% | 8.6% |

Decayed, Missing and Filled Permanent Teeth (DMFT) of 12-year-olds (National School Oral Health Survey data)

| Year | |
|------|----------|
| 1985 | 4.6 DMFT |
| 2016 | 0.8 DMFT |

support and self-motivation. Many dental facilities and a public insurance system contribute to easy access for dental treatment for adults, but the proportion of regular (check-up or preventive) visits to dental clinics is not high.

Elderly - Over the past several decades, Ja-

The concept of the "8020" campaign, a community and clinic-based initiative, started in 1989 to ensure that all Japanese people were able to enjoy a healthy diet and a good social life by preventing tooth loss that leads to masticatory dysfunction

pan has become increasingly concerned at the pace of population aging and the challenges this brings to dealing with changing social systems. Dentistry is no exception. The concept of the "8020" campaign, a community and clinic-based initiative, started in 1989 to ensure that all Japanese people were able to enjoy a healthy diet and a good social life by preventing tooth loss that leads to masticatory dysfunction. The "8020" campaign has contributed to a dramatic improvement in the oral health of older people in Japan. This was followed by an accumulation

of evidence, culminating in oral health being integrated into health policy in the form of the "Act on the Promotion of Dental and Oral Health" in 2011, for the purpose of oral disease prevention and general health improvement. Latest findings show that the proportion of the elderly aged 80 years and above who have at least 20 teeth has increased from 40.2% in 2011 to 51.2% in 2016.

Oral Health Status

Japan has developed a system for providing high-quality and appropriate oral healthcare efficiently. Therefore, the oral health status of the lapanese population has improved markedly. Dental caries in children decreased remarkably. In adults and older populations, untreated decayed teeth decreased and people are keeping more natural teeth than ever before. Many factors are thought to contribute to these changes. Public oral health services are provided according to the life stage of their populations and these services are mainly conducted by private dental practitioners under contracts with local governments. The number of dental facilities increased and the health insurance system helps by providing easy access to receiving dental treatment at reasonable price. Fluoride usage has increased, and sugar consumption has decreased. People's awareness and behavior toward oral health have also improved. The eleventh national survey on oral health was conducted by the MHLW in 2016. Surveys are now conducted every five years and according to data the changing patterns of oral health status of Japanese population can be well described below.

In 1957, most carious teeth were untreated and 5-year-olds had on average 8.7 decayed teeth. As time went on, children could access and receive dental treatment and the number of filled teeth increased. Also, the number of healthy teeth increased remarkably in all ages.

For the 65-74-year age group, the increase

Mean Number of Natural Teeth Present for Adults

| | Year
1957 | Year
2016 |
|--------------------------|--------------|--------------|
| 35–44 years age group | 25.1 | 28.2 |
| 65–75 years age
group | 10.1 | 20.8 |

in the number of natural teeth was more remarkable than younger adults; that is twice the number of natural teeth present over this time period. This implies that recent Japanese populations, especially elderly people, are keeping more natural teeth than the past. On the other hand, the proportion of edentulous persons decreased each year in all age groups.

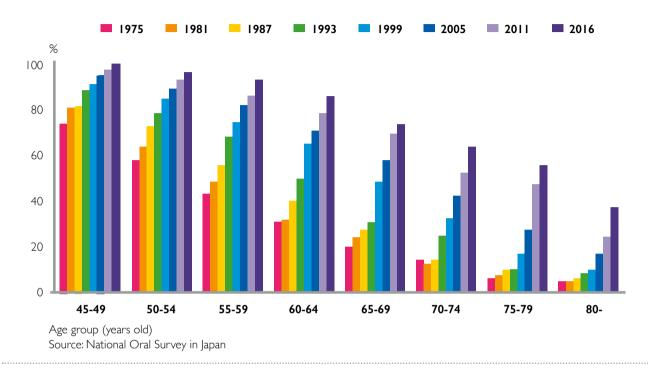
Recent Japanese populations, especially elderly people, are keeping more natural teeth than the past.

% of Elderly with No Natural Teeth

| | Year
1957 | Year
2016 |
|-----------------------------|--------------|--------------|
| 65-74-year-old
age group | 35.5% | 4.1% |
| 75 years and over | 57.2% | 14.3% |

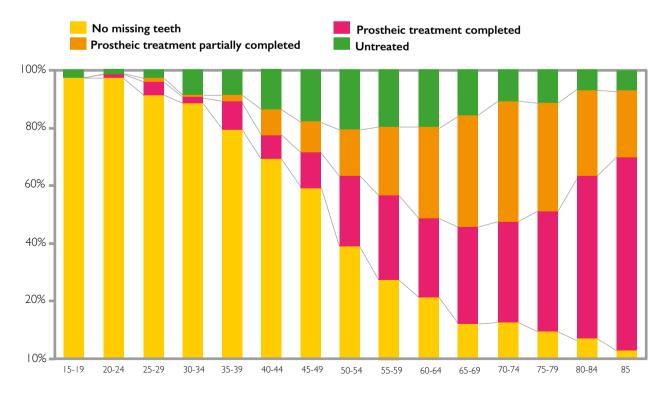
The graph below shows the changing pattern of the proportion of persons with 20 or more teeth. In all age groups, the proportion of those retaining 20 or more natural teeth had increased, with a substantial increase observed, especially in older age groups. This might be attributed to the national "8020" campaign which was initiated in 1989, and people's awareness for oral health which has been improving and changing oral health behaviors.

PROPORTIONS OF PERSONS WITH 20 OR MORE TEETH BY AGE GROUP



According to the graph below, in total, the proportion of Japanese without missing teeth (not needing prosthetic treatment) was 34.0%, and those who completed prosthetic treatment was 28.3%. In Japan, the public insurance covers most prosthetic treatments, such as dentures and bridges. Therefore, people can receive the prosthetic treatment they require also at a reasonable price.

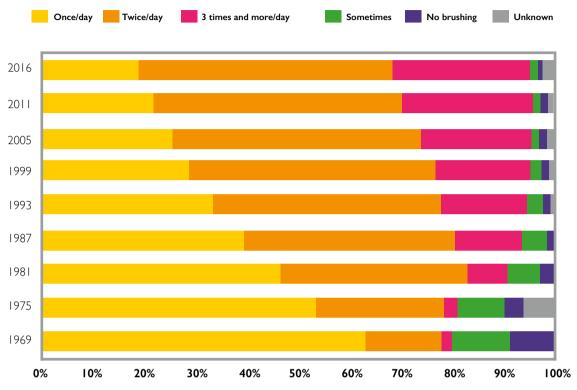
PROPORTIONS OF PERSONS WITH 20 OR MORE TEETH BY AGE GROUP





Many factors are thought to be involved in the caries reduction of both deciduous teeth and permanent teeth in Japanese children. They include increased usage of different fluoride strategies, improvement of tooth brushing behavior, reduced sugar consumption as well as improved awareness of oral health through the public oral health check-up system for preschool and school children.

REPORTED TOOTH BRUSHING HABIT (1969-2016). I YEAR OF AGE AND OVER



Source: National Oral Survey in Japan

In Japan there is no systemic fluoride use and only topical fluorides are available. In 1969, only 6% of children received topical fluoride application. Recent data shows that this increased to about 60% and indicated a 10-times increase in exposure. The market share of fluoride toothpaste has also increased dramatically from 12% (1985) to 91% in 2015. According to the National Oral Health Survey, tooth brushing behavior also improved for the whole population. Sugar consumption per person per year decreased from on average 27.5 kg per person in 1970 to 16.1 kg in 2015, a difference of 11.4 kg. These factors, as well as the sufficient numbers in the dental workforce and the universal coverage of the public health insurance system have contributed to the improved oral health of all Japanese people.

Although national oral health data shows that the oral health of the Japanese population has improved over the last several decades. Future challenges and perspectives for Japanese dentistry include: tackling the regional differences

Sugar consumption per person per year decreased from on average 27.5 kg per person in 1970 to 16.1 kg in 2015, a difference of 11.4 kg

in oral health, decreasing the cost of health expenditure, establishment of sustainable emergency oral healthcare services in times of disaster and the development of a new teledental system for remote or rural areas with limited or no access to dental professionals. In such situations, oral self-care and prevention of dental diseases are the most important strategies. By giving adequate advice using recent advanced technologies, dentists can help

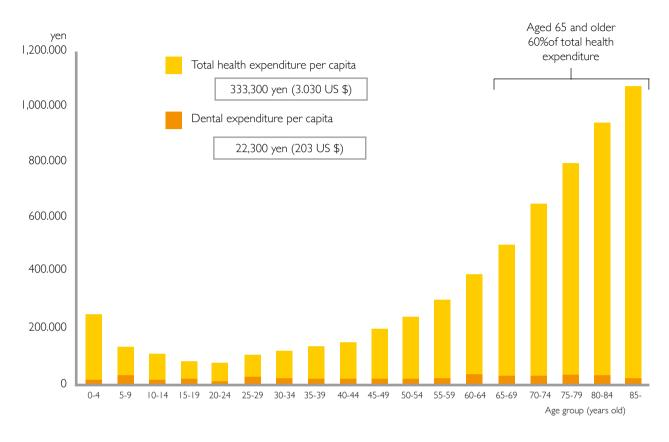
these isolated population groups.

According to the Survey on Economic Conditions in Health Care in 2015, the proportion of dental expenses provided by the public health insurance scheme is about 85.8% of total dental health expenditure. The proportion of medical expenses borne by private fees was only 1.2% in 2015. So, this figure can explain the general outline of Japanese health expenditure between the medical and dental components of the insurance scheme. Personal contributions for dental services are far higher than for medical care.

Total health expenditure per capita is 333,300 yen (3030 US\$) and dental expenditure per capita is 22,300 yen (203 US\$). Dental expenditure occupies 6.7% of total expenditure in general. It is amazing that those aged 65 years and older use 60% of the total health expenditure. Effective oral health promotion programs targeting younger generations can therefore be expected to contribute to the escalation of medical health expenditure for the elderly population.

69

TOTAL HEALTH EXPENDITURE AND DENTAL EXPENDITURE PER CAPITA BY AGE GROUP, JAPAN, 2015 (110 YEN= IUSD)



Source: Ministry of Health, Labour and Welfare National Health Expenditures in Fiscal Year 2015 (accessed on 6 June 2018) https://www.mhlw.go.jp/toukei/saikin/hw/k-iryohi/15/index.html. [Ref list].

USEFUL CONTACTS

Japan Dental Association (JDA)

Over 65,000 dentists in Japan are members of the JDA 4-1-20, Kudankita, Chiyoda-ku, Tokyo 102-0073, Japan Phone: +81 3 3262 9212

www.jda.or.jp/en/introduction.html

• Japanese Association for Dental Science (JADS) (Academic organization organized within the Japan Dental Associatio www.jads.jp/about/outlineenglish.html

• Japan Dental Trade Association

Nihon Shika Kikai Kaikan TFT6-14 2-chome Kojima

Taito-ku,Tokyo 111-0056, Japan

Phone: +81 338510324

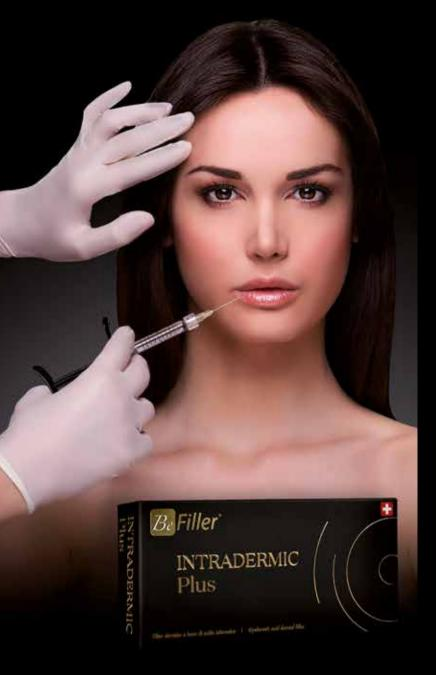
E-mail: info_office@jdta.org

www.jdta.org/eng/index.html

Sources:

-Extracts and graphs/charts taken from "The Oral Healthcare System in Japan" by Takashi Zaitsu, Tomoya Saito, and Yoko Kawaguchi (Healthcare (Basel). 2018 Sep; 6(3): 79. Published online 2018 Jul 10. doi: 10.3390/healthcare6030079). For full and detailed report: https://www.ncbi.nlm.nih.gov/pmc/articles/PMC6163272/

-Extracts and graphs/charts taken from: "Japan Health System Review" - Health systems in transition. Vol-8, Number-I. ISBN 978-92-9022-626-0. Suggested citation: Sakamoto H, Rahman M, Nomura S, Okamoto E, Koike S, Yasunaga H et al. Japan Health System Review. Vol. 8 No. I. New Delhi: World Health Organization, Regional Office for South-East Asia, 2018. For full and detailed report: http://apps.searo.who.int/PDS_DOCS/B5390.pdf -Japan Dental Association: https://www.jda.or.jp/en/introduction.html





THE COMPLETE RANGE OF PRODUCTS FOR **BEAUTY TREATMENTS**

Intradermic fillers, food supplements, face mask and face serum.

Discover the products on www.befiller.com

Be Filler INTRADERMIC

INTRADERMIC FILLERS BASED OF HYALURONIC ACID DESIGNED TO TREAT FACIAL IMPERFECTIONS **C €** 2195



Be Filler VIDEO TRAINING

THE VIDEO COURSES SHOW:

- THE ANATOMIC DETAILS OF THE DIFFERENT PARTS OF THE FACE
 - THE BEST TECHNIQUES OF INTRADERMIC TREATMENT

THE RANGE OF PRODUCTS FOR HOME TREATMENT





MASKS FOR FACE/NECK







CANDIDATE PARTNERS FOR DISTRIBUTION: PLEASE WRITE TO m.martinenghi@miromedgroup.com On the occasion of the European Press Talk for the 38th International Dental show (IDS) on 23 January 2019 at the Telekom Gallery in Bonn, Dr. Peter Engel, President of the German Dental Association and Dr. Dominik Kruchen, President of the Association of German Dental Technicians (VDZI), talked about the opportunities of digitalization

Digitalisation: Taking Opportunities, Avoiding Dangers

by Dr. Peter Engel

Every other year, the International Dental Show (IDS) in Cologne presents the global state of the art of dentistry and dental technology. IDS always has its finger on the pulse of the times – this is where you will first see the trends and innovations that will be commonplace in dental practices tomorrow. Together with its partners, the Federal Chamber of Dentists (Bundeszahnärztekammer, BZÄK) always likes to take the opportunity to present itself to visitors with its own stand in this international and dynamic environment.

Digitalisation will remain the dominant topic in the dental industry in 2019. No previous development has had such a significant effect on the structures of the healthcare system in general or on pro-

fessional practice and the relationship between dentists and patients in particular. The majority of dentists view the enormous transformation potential of digitalisation with relaxed optimism. That's

because our profession has always been receptive to digital opportunities – indeed, you could say that they are part and parcel of day-to-day work in a number of areas, from IT networks and 3D printing



Dr. Peter Engel, President BZÄK, Dominik Kruchen, President VDZI, Markus Heibach, CEO of the Association of German Dental Manufacturers (VDDI) and the Society for the Promotion of Dental Industry, GFDI - the commercial enterprise of the VDDI, Dr. Bernd Rebmann, Rebmann Research GmbH & Co. KG



Telekom Design Gallery, Bonn (Germany)





Dr. Markus Heibach, CEO of the Association of German Dental Manufacturers (VDDI) and the Society for the Promotion of Dental Industry, GFDI - the commercial enterprise of the VDDI¬, Dr. Peter Engel, President BZÄK, Gundula Gause, Journalist, Dominik Kruchen, President VDZI, Mark Stephen Pace, Chairman of the Board, Association of German Dental Manufacturers (VDDI), Gerald Böse, President and Chief Executive Officer of Koelnmesse GmbH, Frank A. Schloße, Vice President Sales Healthcare of Deutsche Telekom Healthcare, Telekom Design Gallery, Bonn

to forms of treatment and process management. These developments must in the end be reflected in the remuneration. Adjustments to the scale of charges for dentistry (Gebührenordnung für Zahnärzte, GOZ) are urgently required.

Digital innovations must serve patient welfare

One example of how the advantages offered by digitalisation can be safely applied is the online dental reporting and learning system "CIRS dent – Jeder Zahn zählt!". This platform allows dentists to discuss undesirable incidents from their everyday practice anonymously and in private.

However, there are also negative developments in the digitalised fields of dentistry. One example is how various dental suppliers offer courses for dental assistants on a CAD/CAM method for reconstructing dental restorations. After having attended a course lasting only a day and a half, they are then supposedly qualified to carry out dental services such as the construction and customisation of dentures. This is a contravention of the Dentistry Act since dental assistants are hereby carrying out tasks that only dentists are legally allowed

to do. The (State) Dental Chambers have quality-assured and technically competent service offerings in this regard.

This most recent example shows that we – despite all the digital euphoria – must insist, because of our professional ethics commitment, that digital innovations always serve the well-being of patients.

The data sovereignty of patients must be maintained

One important fact the digital transformation over the last few years has taught us is that this development comes with both opportunities and risks. There are practically no limits to the use of digital processes – they can lead to truly pioneering results in foundational and health-services research, in new forms of treatment and in diagnostic techniques.

But we observe with concern the way health insurance funds, insurance companies, tech groups and even some public institutions infringe on the data sovereignty of patients under the pretext of cost saving, user friendliness or administrative necessity. We would also warn against the use of apps and platforms that provide treatment tips and reviews of medical practitioners.

This opens the door for abuse if positive reviews can be easily bought by the dozen for a few hundred euros.

Our politicians are also struggling to keep up with the fast pace of digital reality – see for example the electronic patient file. The Digitalisation in Healthcare Act that has been announced is therefore urgently needed.

When it comes to providing medical care and advice to patients, "Dr Google & Co." cannot hope to replace dentists. And patients are also reliant on the support provided by dentists in another way: when it comes to their data protection rights.

It is unacceptable that insurance companies and health insurance funds use patient data to offer them treatments. It is for patients — in consultation with their doctor or dentist — to decide on a medically indicated treatment. That should not be up to the algorithms of a health insurance company app!

The Federal Chamber of Dentists, together with the State Dental Chambers, is campaigning to ensure that the data sovereignty of patients and therefore also of dentists is not violated when it comes to processing the enormous volumes of unstructured health data that is collected everywhere. This is our priority because it defends the highest principle of our profession, namely the relationship of trust between patient and dentist.

Digitalisation brings with it an almost infinite range of possibilities. These, however, must not be used if they limit the free choice of doctor/dentist, the medical practitioner's freedom to provide a treatment, our self-employed status or our professional rights. These principles guarantee the best possible quality of care for our patients. And that is the essence of our professional ethics commitment.

The Federal Chamber of Dentists is, once again, represented with its partners at IDS in Hall 11.2, Aisle O/P, Stand 50/59. You will find an overview of what's going on at the stand here: www.bzaek.de/fileadmin/PDFs/ids/ids_programmflyer_bzaek.pdf

Contact person:

Dipl.-Des. Jette Krämer Phone: +49 30 40005 150 E-mail: j.kraemer@bzaek.de

Innovative Trade, Digitalisation and System Partnership

by Dominik Kruchen

The innovative dental technician trade always accompanies developments in the dental industry with specialised expertise and knowledge based on experience. This is why dental technician masters and dental technicians once again look to continuing developments in technologies and materials through the filter of their trade expertise at IDS 2019.

The basis for the application of the innovations shown in Cologne is the knowledge acquired in the three-and-a-half-year dental technician course of training and in the master training. As a medical product, each dental prosthesis is and remains a unique piece manufactured individually for patients. Manufacture is subject to the clear rules of the Medical Devices Act. For this reason, the presence of the master is obligatory in the dental technician trade, which tends to involve risks. This must also remain so in future. These proven structures ensure the entire spectrum of individual dental prosthesis solutions for patients. Technical aptitude, intuition, the ability to concentrate, comprehensive anatomical and medical knowledge, expertise in physics and chemistry, visual perception and aesthetic judgment - all of these qualities still characterise analogue dental technology. Alongside this, digital data processing and production with the help of computers are playing an increasing role in the "master" trade. This involves knowledge of modern materials and procedures for the processing of these, which are continuously being expanded upon in the laboratory by the masters and the teams.

Digital production in the "master" tradeDigital production technologies are al-

Digital production
technologies are already
replacing partial steps
in the production of
dental prostheses as
a supplementary tool

ready replacing partial steps in the production of dental prostheses as a supplementary tool, for example, in the provision of crowns and bridges. Dental technology master laboratories use scanning technologies, open CAD/CAM systems, processing machines and rapid prototyping methods in routine laboratory work. Digital additive production (3D printing) has been available to the laboratories for work preparation for several years now. In the so-called laser sintering method, for example, frames for crowns, bridges and even bases for prostheses can be produced additively from metal.

The thesis has generally become widespread in past years that the introduction of 3D printing will soon make the dental technician obsolete. However, this is and remains an illusory claim, because it will also not be possible in future to automatically produce a definitive dental prosthesis at the push of a button using a 3D printer.

Digitalisation – training and occupational profile

When one looks at the possibilities of the dental technology manufacturing processes in the context of digitalisation being shown in Cologne in March, one can recognise the considerable restructuring these involve for the operative processes in the master laboratory. This will have a sustained impact on the occupational profile in the dental technology health care profession. For this reason, the VDZI is striving to revise the training regulations together with the responsible partners after more than 20 years. Thus, the digital workflow should now also be fundamentally and bindingly implemented in the testing system. Already in 2010, the VDZI strived for the introduction of digital training content into the dental technician trade and implemented this at the national level with the ÜLU ZAHN4/11(Inter-company apprenticeship training). This is having a highly positive ef-





fect as the basis for qualified apprenticeship training, and especially apprentices with little professional experience in the field of CAD/CAM are also gathering experiences they can subsequently apply in their training companies.

In the case of "Scanning with various methods, for example, intraoral and extraoral, tactile and visual", the trainees also acquire experience with digital impressions in the context of the ÜLU. Here it can be seen that so-called oral scanning principally represents an activity within the occupational profile of the dental technician that shapes the occupational profile. The oral scan is an alternative to the classic impression. A digital cast is made with an intraoral scanner. When considering the protective interest of the state with regard to overall health, which is regulated in the Dentistry Act and may

In the case of
"Scanning with various
methods, for example,
intraoral and extraoral,
tactile and visual",
the trainees also
acquire experience
with digital impressions
in the context
of the ÜLU.

apply to conservative impressions, there is no adequate reason to assign the oral scan exclusively to one occupational profile. With this question in mind, the VDZI is striving for the creation of legally binding regulations allowing dental technology masters to carry out the oral scanning of patients ordered by dentists.

Data security and data protection important for all participants

However, digital technologies are not only used in production. Many dental technology laboratories use these for their internal processes in planning, procurement, production or logistics. Communication with suppliers of dental technology materials and technologies, such as dental depots or dental customers is being increasingly maintained digitally. Questions of data security and data processing are



therefore important for all participants. In the context of the General Data Protection Regulation, a great deal of uncertainty prevailed with regard to the question of the processing of order data for the manufacture of dental prostheses. Because the contractual relations between the dentist and the laboratory are regulated by a contract for specific work, from the perspective of the VDZI there is no order processing and no cooperation based on the division of labour between a responsible person and an order processor for the purpose of processing personal data. Support came from the umbrella organisation of the trade, as well as from the relevant data protection authorities, such as the data protection officer for Hessen and the Bavarian state office for data protection monitoring (BayLDA). With regard to this question, the VDZI continues to strive for the corresponding clarification with the aim of establishing legal clarity for all participants.

Despite all of the technological development, the close technical cooperation in a spirit of partnership between the commercial dental technology laboratory and the dentist's surgery remains the pillar of the supply of dental prostheses.

System partnership ensures supply structures close to the place of residence

Despite all of the technological development, the close technical cooperation in a spirit of partnership between the commercial dental technology laboratory and the dentist's surgery remains the pillar of the supply of dental prostheses. This system partnership is the decisive prerequisite for a local patient supply structure. Profit-oriented providers of outside capital that are infiltrating the dental panel doctor supply through the so-called medical service centres endanger these structures and the free health care profession of dentistry. With regard to this question, the VDZI agrees with the skeptical attitude of dentists.

Yet another aspect is important for the dental technician trade. The so-called "practice laboratory" in the medical service centre serves as an internal profit centre from the perspective of the VDZI. The service is taken from the competition and the commercial dental technical



nology laboratories thus suffer massive damage. To the extent that the political system continues to favour and promote the occupational group medical service centres, as demonstrated by the draft for the schedule service and care act (TSVG), the currently still permitted owning and operation of a dental laboratory in a dental medical service centre should be prohibited.

The economic situation in the dental technician trade

The 71,500 practising dentists in Germany can rely on the practical and local services of 8,150 professional dental technology laboratories. In 2017, 64,668 people (dental technicians, dental technology assistants and other laboratory workers) were covered by statutory occupational accident insurance by the trade association (BGETEM/Trade Association for Electrical Engineering, Textile and Precision Mechanics) responsible for the dental technology trade.

Around 35,000 qualified dental technicians are currently employed full time in production. These are joined by around 5,500 young people currently completing highly qualified training in a commercial dental technology laboratory.

The total market for dental technology services (material and lab costs, not including dentist fee) in Germany amounted to around 7.5 billion Euro according to the latest figures provided by the Federal Statistical Office.

In the first nine months of 2018, as in previous years, a stagnating demand for dental technology services from the commercial master laboratory was registered. Following a decline in turnover in the first quarter of 1.7 percent in comparison with 2017, a slight turnover increase was documented in the second guarter in comparison to the corresponding quarter of the previous year. The plus amounted to I.I percent, but the determined mid-year result was still 0.2 percent lower than the first six months of the previous year. A very similar picture is found when one considers the financial development of the statutory health insurance system: in the first half of 2018, the expenditures for fixed allowances for dental prostheses were hardly 0.35 percent higher than those of the previous year, according to the preliminary reporting of the Federal Ministry of Health.

The evaluations of the VDZI economic situation survey showed an increase in turnover for the third quarter of 2018 of 1.7 percent in comparison with the same quarter of the previous year; the cumulative result of the first three quarters amounts to a marginal turnover increase of 0.4 percent in comparison to the first nine months of the previous year.

The dental technician trade at the IDS - strong young generation presents itself

IDS 2019 will once again be a display window for the dental technicians of tomorrow. The strong young generation demonstrates its ability for the Gysi Prize, the "competition of the apprentices" in the dental technology trade. All visitors to the

IDS can once again see for themselves this year.

The best dental technology works of the participants from the 2nd, 3rd and 4th years of apprenticeship will be honoured with the Gysi Prize, named for the researcher and teacher Alfred Gysi (1865-1957). The participants will complete their competition works by the end of January, and these wixll then be anonymously evaluated by a jury of experts at the beginning of February.

The award ceremony for the renowned VDZI young generation competition takes place on 14 March from 3:00 to 5:00 p.m. in the Europasaal, Congress Centre East of Koelnmesse.

The dental technician trade is looking forward to the International Dental Show in March. The trade fair stand of the VDZI in hall 11.2, corridor S 10/12 will be the meeting place for all questions concerning dental technology during the trade fair.

ABOUT VDZI

The VDZI, with its head office in Berlin, represents the economic interests of the dental technology master laboratories in the guilds as the federal guild association.

President Dominik Kruchen and his deputy Klaus Bartsch currently head the VDZI. The main task of the VDZI and of the guilds is to represent the professional and economic interests of the German dental technology trade.

The supreme goal is to secure the performance capability of the dental technology master laboratories as a prerequisite for a quality-assured supply of dental prostheses for the population of Germany. Fourteen guilds belong to the VDZI.

Contact person:
Gerald Temme
VDZI Press Office
Tel.: +49 30 8471087-12
gerald.temme@vdzi.de

Prevention as the real well-being therapy: advanced technologies and tailor-made approach from concordance to compliance

by Prof. Gianna Maria Nardi

Assistant professor MED 50 Scienze Odontostomatologiche e Maxillo Facciali Department - Università Sapienza di Roma Qualification for full associate professor, academic area MED 50

Periodontal disease is a deceitful pathology because its progression often leads patient to underestimate symptoms like inflammation and bleeding of the gums. The blood-loss leads patients to ineffective dental plaque control, makes periodontium healthy status worse and alters oral microbioma.

Patients go through check up when they are unable to treat themselves either because of spontaneous blood loss, dental mobility, or, in few occasions, of perceived halitosis because of lack of kindness (Gaurilcikaite et al., 2017).

Prevention as "true well-being therapy" should be the first reason for professionals to urge their patients to face follow-up, with customised protocols, based also on the systemic conditions. The prevention culture needs to consider the lifestyle risks which are defined as dangerous by scientific evidence. In addition, the professional clinician must adapt prevention therapies to the concordance approach, due to the dynamism of periodontal disease. The concordance approach is based on an exchange of information that respects the autonomy of individuals in taking decisions about their own lives. This produces the sharing of power in the professional-patient interaction. It is expected from this approach to lead to an effective compliance and, therefore, adherence to the treatment.

The important role of research is to validate



the advanced technologies through which it is possible to suggest effective operational and least invasive protocols, however also the clinical evidence, and also recent technologies need to be considered. The main goal of the **tailor-made** approach is selecting the most suitable technology for every clinical condition: this helps the professionals in the non-surgical periodontal disease



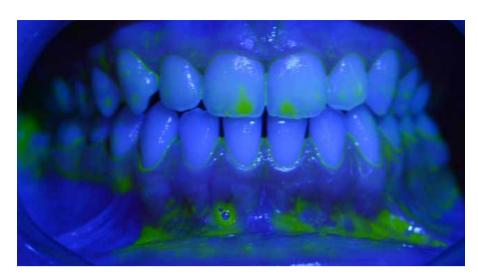
treatment field in carefully observing anatomical and tissue characteristics, potential pathologies, and any other characteristic of the surface to be treated, allowing, therefore, efficient and least invasive activities that can be presented to the patients in order to assist their choices.

Lastly, the oral cavity pathologies which have a higher epidemiological relevance









(cavities, gingivitis, periodontitis) are caused by the bacterial biofilm. Its mechanical removal and control is mainly important in the prevention and management of the same diseases.

In the end, the clinician will be easy to choose the appropriate tool for the age, to manage clinical, anatomical and tissue conditions, by selecting with the patients themselves the most suitable operational protocol to enhance the home-based and professional bacterial biofilm control.

Tailor-Made Approach: from Compliance to Concordance

The patients can be guided towards healthy oral hygiene lifestyles, through a careful analysis of their clinical and extra-clinical needs, which will motivate them to initiate an internalisation process that will help the **change** towards correct health habits. The professional's goal is not the mere communication of "behavioural rules" and the accurate but bare **passive** execution of instructions, but rather an **effective modification** of behaviours which are deemed incorrect and are often deeply-rooted and part of daily-life routines.

In order to achieve an efficient control over the bacterial biofilm, it is suitable to go from the **compliance** approach, in which the patient is passively subjected to the professional's teachings, to the **concordance approach**, where the patients can actively join the choice of tools and operational protocols. This innovative method easily enables **the change** to a healthier lifestyle and therefore a more



effective adherence to operational home-based hygienic protocols. Hence, it is important to switch from a plain empathy-based relationship with the patient to a genuine discussion based on receiving useful feedback in an interactive climate. The patients must not be considered passive manual components in a relationship based on their subjection to the professional: the latter should understand the patients' needs in depth and offer them the chance of choosing a personalised protocol of home-based hygiene maintenance, which is designed by the professional himself and later shared with them (Nardi et al., 2014).

Many clinical aspects still need to be analysed: tissue biotype, presence/absence of diastemata, dental alignment, manual skills and perceived predisposition of the patients toward technologies (Nardi et al., 2014). It is therefore obvious how teaching the patient about "dental plaque removal"













with brushing techniques from 1948, characterized by the use of tools specific of this time, is not enough anymore.

The **Tailored Brushing Method** (TBM), when "customized" for each patient and later "shared" with them, does not suggest the right movements but the appropriate toothbrush, brush heads, and filaments technology. Additionally, this method adds tools designed for the management of the bacterial biofilm in interproximal spaces: these instruments are customised depending on the biological sizes of the gaps and are then shared with the patients according to their own manual ability (Nardi et al., 2016).

The use of advanced technologies should also provide a greater protocol effectiveness to the professional hygiene management. This is the case of periodontal deplaguing and debriment that are carried out with the **Comby Touch** (Mectron) device: this technological tool comprises a multifunctional piezoelectric dental scaler and a water, air and sodium bicarbonate and glycine powders jet, and is specific for the complete treatment of supra- and subgingival prophylaxis. The Comby Touch *manipolo* is used for airpolishing with glycine powder, which is composed by smaller particles (<63 µm) (Fig. 11-12) suitable for deplaquing. The employment of 90°- or 120°-oriented *manipoli* helps in efficiently respecting the

fragility of tissues and implantology artefacts, by dispensing the jet in a customised and focused manner:

After a session of professional oral hygiene care, the potential inflammation of gingival tissues can be tended with the application of 10 minutes long Bioptron phototherapy, a medical device emitting incoherent, soft low intensity and polychromatic light. This advanced technology is functional in treating periodontal patients (Nardi et al., 2018) since it encourages the healing and regenerative processes of the organism (Aragona















et al., 2017), harmonizes the metabolic paths and favours the healing of wounds. There are therefore many fields where this therapy can be applied, especially in the medical and dental clinical practice. Scientific evidence show how phototherapy can lead to the regression of inflammatory injuries (Aragona et al., 2017). The operative protocols in nonsurgical periodontal therapy that employ the polarized Bioptron light improve the microcirculation, enhance the regeneration, favour the healing processes and soothe the pain without any collateral damages.

Therefore, it is necessary for the professionals to choose the appropriate innovative operative protocols to improve the patients' quality of life, because of their least invasive, ergonomic and efficient nature in the health maintenance of the oral cavity.

Reference List

Aragona SE, Grassi FR, Nardi GM, Lotti J, Meneghetti G, Canavesi E, Equizi E, Puccio AM, Lotti T, 2017. J Biol Regul Agents. Photobiomodulation whit polarized light in the treatment of cutaneos and mucosal ulcerative lesions. 2017 APR-JUN;31 (2Suppl.2):213-218 Gaurilcikaite E et al.The paradox of painless periodontal disease. Oral Dis.2017 May;23(4):451-463

Nardi et al., Tecnica Tailoring Personalizzata, Minerva Stomatologica 2014, 63 (1-4):557 Nardi GM, Sabatini S, Guerra F, Tatullo M, Ottolenghi L. Tailored Brushing Method (TBM): an innovative simple protocol to improve the oral care. I Biomed 2016; 1:26-31

G.M. Nardi, R. Grassi, R.F.Grassi, S.E. Aragona, B. Rapone, F. della Vella, S. Sabatini, 2018. Journal of BIOLOGICAL REGULATORS & Homeostatic Agents. Use of photobiomodulation induced by polarized polychromatic non coherent light in the management of adult chronic periodontitis.

profnardi.giannamaria@gmail.com www.giannanardi.com



✓ HENRY SCHEIN®

Henry Schein Announces New Roles for Senior Dental Leaders

Tim Sullivan to become Executive Advisor, Global Dental. A.J. Caffentzis to become President, U.S. Dental Distribution

MELVILLE, N.Y., September 13, 2018 – Henry Schein, Inc. (Nasdaq: HSIC), the world's largest provider of health care products and services to office-based dental, animal health and medical practitioners, announced new roles for two of its senior dental leaders. Tim Sullivan will assume the role of Executive Advisor, Global Dental, while A.J. Caffentzis will become President, U.S. Dental Distribution. Both Mr. Sullivan and Mr. Caffentzis will continue to report to Jonathan Koch, Senior Vice President and CEO of Henry Schein's Global Dental Group.

In his new role, Mr. Sullivan will continue to provide executive leadership for the Henry Schein Dental Canada team, to lead the development of customer-



Jonathan Kock, Senior Vice President and CEO of Henry Schein's Global Dental Group (left) and AJ Caffentzis, President U.S. Dental Distribution (right) at the GNYDM 2018

focused strategic initiatives, and to help advance key supplier relationships. This

change is part of Henry Schein's formal, long-range succession planning effort. "Over the course of 21 years, Tim has been one of our most inspiring, effective, and respected business leaders," said Stanley M. Bergman, Chairman of the Board and Chief Executive Officer of Henry Schein. "Along with our Vice Chairman, Jim Breslawski, Tim played a significant leadership role in the successful integration of the teams from Sullivan Dental and Henry Schein to create the largest full-service dental business in the world.

"Tim has guided Henry Schein Dental North America through a period of tremendous growth, helped solidify our position as the leader in the global products market, and been a generous mentor to a new generation of leaders in our Company," Mr. Bergman said. "A while ago, Tim asked us if he might take on a new role with Henry Schein. With the addition of two seasoned executives in Jonathan Koch and A.J. Caffentzis to what is an already excellent dental leadership team, we now have in place the necessary resources to help Tim take this next step in his professional career."

"I am very excited to take on this advisory role as I transition to a new professional life," said Mr. Sullivan. "Sullivan Dental Products, Sullivan-Schein Dental, and Henry Schein Dental have been my profession and my passion for more than two decades. This business is my family's legacy, and I am most comfortable entrusting it to the capable hands of my Henry Schein colleagues, who have repeatedly proven themselves to be insightful, effective, and customer-focused business partners."



"Meet and Greet" with Henry Schein's senior leaders and international media at the Greater New York Dental Meeting 2018



As Mr. Sullivan moves into his new role, Mr. Caffentzis will assume responsibility for leadership of the U.S. Dental Distribution business. Mr. Caffentzis joined Henry Schein nearly two years ago following a successful career at AmerisourceBergen and before that at Johnson & Johnson.

For the past year, he has been working closely with Mr. Sullivan and the U.S. Dental executive leadership team while leading the Henry Schein Special Markets group. Mr. Caffentzis' team will include the leaders of all facets of the U.S. Dental Distribution and Special Markets businesses as he continues to increase internal collaboration and advance a "One Schein" offering to U.S. dental customers.

"My close partnership with Tim over the past 21 years has been inspiring and rewarding on both a professional and personal level," said James Breslawski, Vice Chairman of the Board and President of Henry Schein.

"In the relatively short time that he has been at Henry Schein, A.J. also has proven himself to be a most valuable partner and an effective leader. I am confident that A.J. and Jon Koch will forge the same strong partnership that Tim and I had, and work together to lead our U.S. dental business to even greater success."

"The legacy of leadership that Henry Schein has written across the global dental community is unprecedented, and our U.S. dental business is the cornerstone of that achievement," said Mr. Caffentzis.

"The U.S. dental leadership team that Tim has assembled is outstanding. We are focused on continuing our growth by understanding our customers' needs and providing our customers with innovative, comprehensive solutions to enhance efficiency and clinical success in this quickly changing world."

More on Henry Schein...

January 23, 2019 - Henry Schein, Inc. (Nasdaq: HSIC) announced that it ranks first in its category on the FORTUNE® "World's Most Admired Companies" list for 2019. This recognition by FORTUNE marks the 18th consecutive year that Henry Schein has been named to the overall list.

Henry Schein also ranked first in the Wholesalers: Health Care industry in eight sub categories that comprise the overall ranking: Innovation, People Management, Use of Corporate Assets, Social Responsibility, Quality of Management, Long-Term Investment Value, Quality of Products/Services, and Global Competitiveness.

"Since our founding 87 years ago, we at Henry Schein have been guided by the belief that we can do well in business by doing good for society, so it is an honor to be included on FORTUNE's list of the World's Most Admired Companies," said Stanley M. Bergman, Chairman of the Board and Chief Executive Officer of Henry Schein. "This recognition is a testament to Team Schein's commitment to serving our customers, suppliers, investors, and society, as well as our mission to 'help health happen' around the world."

Handler's Acquisition by Blackstone Industries



November 8, 2018 – Blackstone Industries, LLC is pleased to announce the acquisition of Handler Manufacturing Company Inc., now operating as Handler Manufacturing, LLC, to realize synergies across common markets served by both companies.

Handler, a leading manufacturer of Red Wing lathes, polishing machines, dust collection solutions, tools, furniture and equipment used in the dental lab, jewelry, podiatry and industrial industries, is a natural complement for Blackstone Industries and its leading brand Foredom. Together these leading brands will be able to offer complete solutions to the markets.

Handler Manufacturing, LLC will continue to operate and manufacture under its Handler and Red Wing International brands at its current manufacturing facility located in Westfield, NI.

What does this mean for you?

On a day-to-day, it's business as usual only now we have new resources and capabilities to continue driving value for you and your customers. Contacts for both companies remain unchanged for all businessrelated activities.

Blackstone Industries, LLC **www.blackstoneind.com**

Handler Manufacturing, LLC www.handlermfg.com



PRESS CONFERENCE IDS 2019 Telekom Gallery Bonn

by Gerald Böse, President and Chief Executive Officer of Koelnmesse GmbH

23 January 2019, 2:30 p.m. - Koelnmesse and the Association of the German Dental Industry e.V. (VDDI) will be inviting the industry to join them for the 38th edition of the leading global trade fair and communication platform of the dental world from 12 to 16 March 2019. Over the course of five days, we will then inform the decisionmakers from the dental profession, the dental technology trade, dental specialised trade and dental industry about the latest products, developments and trends of the industry. International research departments and development laboratories face the direct competition here. They present their latest product and process developments. IDS (International Dental Show) is organised by the GFDI Gesellschaft zur Förderung der Dental-Industrie mbH, the commercial enterprise of the Association of German Dental Manufacturers (VDDI) and is staged by Koelnmesse GmbH.

2017 was once again a record year for IDS. 2,305 companies from 60 countries, which was once again well over 100 exhibitors more than at the 2015 event, presented their services portfolios in Cologne. Foreign exhibitors accounted for 72% of the total. In terms of the number of visitors, IDS recorded over 155,000 trade visitors from 156 countries, in comparison to the just under 139,000 trade visitors from 151 countries we registered in 2015, which is a remarkable increase.

The declared aim of IDS is to continue to manifest its USP as the leading global tradefair for the dental community.

The share of visitors from abroad was around 60%.

Of course, we - VDDI and Koelnmesse are very pleased with the rapid development and the results achieved. They are the yardstick for our current joint efforts for the coming event. And we always see the success as an additional motivation to raise IDS to an even higher level and emphasise the prominent standing of the IDS brand within the dental world. Not to stand still, not to rest on our laurels, but instead recognise the potential at all levels and exploit it - to the benefit of our exhibitors and visitors.

In its capacity as organisers of IDS, GFDI has concisely divided up the market into clusters and has assigned the essential characteristics to the individual brand elements, which guarantees a continual strategic further development. Based on this brand strategy we develop concepts and measures to sustainably increase the success of IDS, especially in terms of the event's quality.

The declared aim of IDS is to continue to manifest its USP as the leading global

tradefair for the dental community. In concrete figures: With 2,260 registrations to date, we are currently expecting around 2.300 exhibiting companies from 60 countries, more than 70% of which come from abroad. The most strongly represented countries among the exhibitors are Italy, the USA, the Republic of Korea, China, Switzerland, France and the UK. In addition to this, numerous foreign group stands will be represented in Cologne again. Up until now 19 groups have registered for IDS from Australia, Argentina, Brazil, Bulgaria, China, France, Great Britain, Hong Kong, India, Israel, Italy, Japan, the Republic of Korea, Pakistan, Russia, Spain, Taiwan, Turkey and the USA.

As the most important international business platform of the global dental industry, IDS offers companies and experts from all over the world outstanding opportunities.

The demand for cutting-edge dental technology is increasing on a global basis. Which makes it all the more important for





Telekom Design Gallery, Bonn: Frank A. Schloße, Vice President Sales Healthcare of Deutsche Telekom Healthcare, Mark Stephen Pace, Chairman of the board, Association of German Dental Manufacturers (VDDI), Gundula Gause, Journalist, Gerald Böse, President and Chief Executive Officer of Koelnmesse GmbH

dentists, dental clinics, dental laboratories and also dental technicians to remain upto-date with the treatment options and informed about the important trends and applications. All of this information can be found comprehensively only at IDS. The strong demand from home and abroad shows that as a platform for innovations, market trends and as a central business platform, IDS is the decisive management tool for the global trade. Companies that want to be successful in this industry and who want to inform themselves in full, have to attend IDS in Cologne.

With the integration of Hall 5, IDS is creating the necessary capacity for the strong demand on the part of the exhibitors and visitors. Here, among others several large suppliers of consumer prophylaxis will be exhibiting. Hall 5 fits in well with the natural tour of the trade fair and is perfectly connected to the 'mobile' Boulevard entrance area between Halls 5 and 10, which we will be opening in addition to the Entrances South, East and West. Here, the visitors will primarily be led to the fair grounds via shuttles from the trade fair car park and the external visitor car parks.

The integration of Hall 5 further enhances the overall quality of stay for the visitors of IDS: a "Food Court" in Hall 5.1, the wide aisles and the light-flooded passages provide an improved orientation and lend the event an even better structure. Furthermore, the smooth, visitor-friendly access situation guarantees a more even distribution of the visitors across all of the exhibition halls. IDS 2019 covers Halls 2, 3, 4, 5, 10 and 11, spanning a total gross floor area of over 170,000 m² - so the event is experiencing significant growth again in terms of the exhibition space as well.

Of course, it is our declared aim to achieve an increase in the number of visitors.

The signs are looking good because IDS is recognised as the leading global trade fair of the dental industry all over the world and is "the talk of the town". At IDS 2017 we recorded a plus in the number of visitors from nearly all regions: Considerably more trade visitors attended IDS from Central and South America (+54%), Eastern Europe (+44%), the Middle East and Africa (+32%) as well as Asia (+29%). North America (+17%) and Europe (+14%)

also showed significant growth. The highest number of foreign visitors came from Italy, the Netherlands, Switzerland, France, Spain, Russia, Turkey, Belgium, the USA, Brazil and China.

And the visitors of IDS were impressed and extremely satisfied as the results of the visitor survey on IDS 2017 impressively underlined. More than three quarters of those questioned are planning to visit the International Dental Show again in March 2019. The comprehensive product range and numerous new products ensured that 76% of the German and 82% of the foreign trade visitors rated the exhibition offerings of IDS 2017 as either very good or good. Accordingly, we expect a very good visitor response this coming March.

The "Dealer's Day" on the first day of the trade fair, 12 March 2019, also contributes towards this. This concentrates on the dental specialised trade and the importers. The "Dealer's Day" offers all parties involved the opportunity to hold exclusive sales discussions at the stands of the exhibitors undisturbed.

An important theme that is affecting all industries across the globe is "digitalisation". Digitalisation affects us all and is causing a dramatic change in all areas of life. The digital transformation opens up big chances for more quality of life, new business models and more efficient business economy. The international digital industry is also in a prominent position here, because the industry thinks digitally, develops digital products and lives in the future. This is why we have completely relaunched the website of IDS, turning it into a digital information platform, which inspires with its visual imagery and which is intuitive to navigate through. The IDS app for mobile phones and iPads, but also our newsletters are aligned with this digital "look & feel". Our digital services that we have been offering for several years already include the Business Matchmaking365 and the Online New Products Database for journalists. Via the Busi-



Press Conference, Telekom Design Gallery: Gundula Gause, Journalist, Gerald Böse, President and Chief Executive Officer of Koelnmesse GmbH

The Online New Products
Database provides contents
for the preliminary and
follow-up reporting.
It is in the meantime an
indispensable research tool
for the trade media,
since it allows a compact
overview of the new
products at IDS.

ness Matchmaking tool, visitors and exhibitors can already contact each other prior to the event, but also afterwards too - appointment scheduling with an optimised route around the halls is also part of the standard features.

The Online New Products Database provides contents for the preliminary and follow-up reporting. It is in the meantime an indispensable research tool for the trade media, since it allows a compact overview of the new products at IDS. In addition to extensive live demonstrations and presentations that take place alongside the product presentations at numerous stands, the 'Speakers Corner' of IDS opens up additional opportunities to gather information. The exhibitors can use the hosted visitor forum for lectures and product presentation as an additional means of presenting new products and trends from their offer of products and services.

Ladies and Gentlemen, IDS is the international crowd-puller for exhibitors from all over the world and over 180,000 visitors from the dental industry, who make their way to Cologne every two years. Many of them

come for one day, even more of them spend several days at IDS. Our exhibitors and visitors should feel at home in Cologne, should be able to plan their trade fair participation and travel arrangements simply and without hitches and their stay in Cologne should be pleasant. We want our trade fair guests to feel welcome and well looked after. The unique infrastructure, which enables many options for a smooth arrival and departure, makes your visit to Cologne very simple. The fourth largest city in Germany with the biggest economic area in Europe is the interface in the European transport network and offers a perfect connection to the world: 180 million Europeans can be reached after just a one-hour flight, who generate around 40% of the European gross domestic product. The Cologne/Bonn airport has direct connections to over 100 destinations. Four further international airports - Frankfurt, Amsterdam, Brussels and Düsseldorf - can be reached simply and directly via the ICE high-speed rail network of Deutsche Bahn. The best thing about this: The train stops right next to the fair grounds at the ICE train station "Köln Messe/Deutz". Every day 1,700 trains ensure a convenient arrival and departure. With its international customers, leading trade fairs like IDS generate every two years in the short period of time of good seven days - including the assembly and dismantling days - several hundreds of thousands of overnight stays in Cologne and the region. Capacities that the Cologne / Bonn / Düsseldorf metropolitan area can cope with. For example, for IDS around 30 hotel ships are implemented in order to secure additional capacities. There are a variety of accommodation options in all price and quality categories, starting from simple guest houses and private accommodation services through to luxurious fivestar hotels. The accommodation offers in and around Cologne receive a good reception among our trade fair guests thanks to the excellent accessibility of the fair grounds through the local transport system. The cities Düsseldorf and Bonn are reachable in under 30 minutes. Hence, IDS trade fair guests can also take advantage of all categories of accommodation options in smaller cities and communities that lie on the Deutsche Bahn routes connecting the surrounding region with the Cologne trade fair location (Düren, Leverkusen, Solingen, Troisdorf, Siegburg, Hennef). We strive to fulfil the different needs and wishes



of our international guests as efficiently as possible.

And there is a further service that facilitates travelling to IDS for the trade visitors and what's more makes it less expensive. Up until now one was able to use public transport in the Cologne region for free as an IDS admission ticket holder. For the coming event, this also applies for the entire Rhine-Ruhr region. That means that trade visitors who travel from the metropolitan area of Düsseldorf, Duisburg, Essen, Gelsenkirchen, Mülheim and Dortmund, who have booked accommodate there or who fly to Düsseldorf, can travel to the trade fair in Cologne using an Interregio and further local transport options free of charge.

Useful information on a trade fair participation is available on the IDS website, but also direct travel and the desired accommodation reservations can be made at no extra cost. The online booking system contains numerous partner hotels

Even if business is the focus at IDS, the visitors and exhibitors will no doubt explore and enjoy the cathedral city.

but also bed & breakfast offers - directly in Cologne or in the surrounding region. Reservations for groups of six rooms and above can also be made here.

Of course, you can also contact our colleagues in your country or region. With in the meantime six subsidiaries and representatives in 86 countries worldwide, Koelnmesse is intensely active on the international markets. This enables us to be close to our customers even when they are thousands of kilometres away from Cologne, enables us to learn to understand their issues and support

them with their trade fair participation. The colleagues will actively support you, of course in close cooperation with their colleagues in Cologne.

Even if business is the focus at IDS, the visitors and exhibitors will no doubt explore and enjoy the cathedral city. The heart of the metropolis with over a million inhabitants lies in the close vicinity of the fair grounds, separated only by the Rhine - the lifeline of the people from Cologne - with its liberal, friendly and cosmopolitan citizens. In addition to the cultural sights, which range from the Antique to the present day, the 'Cologne lifestyle' can best be experienced in the many restaurants, breweries and pubs.

Ladies and Gentlemen, I would like to take this opportunity to thank you once again for coming. We, VDDI and Koelnmesse, would be delighted to welcome you to IDS in Cologne from 12 to 16 March 2019.

http://english.ids-cologne.de/





DenTech China 2018 Show Review





Across four exhibition days, DenTech China 2018 attracted a total of 108,000 trade visits from over 61 different nations and regions. Attendance from Asia-Pacific and Europe were up significantly in particular.

There were 9 official visiting group delegations initiated and organized by national associations from Asia-Pacific nations this year.

The representing countries are Philippines, Malaysia, Thailand, Bangladesh, Afghanistan, Cambodia, Myanmar and Vietnam.

www.dentech.com.cn/en-us/index



Dental medicine to reveal its potential at the exhibition Buldental



From 15 to 17 May 2019 at Inter Expo Center, Sofia, experts and leading companies will come together at the international place dedicated to dental medicine - BULDENTAL.

The potential of modern technologies and innovations will be unlocked in Bulgaria's capital city, and there will be presented high-end dental and prosthetic equipment and furniture, devices, tools, materials and consumables.

BULDENTAL will be held in parallel with the international exhibition dedicated to medicine - BULMEDICA.

DERMA & AESTHETICS will take place for the first time within the framework of Buldental.

The forum will focus on dermatology and aesthetic medicine, meeting professionals with manufacturers and distributors of specialized equipment and supplies.

More details about BULDENTAL exhibition can be found at: https://bulmedica.bg/index.php/en/buldental





international exhibition for dental equipment, technics, materials, consumables

www.bulmedica.bg

The AIO Congress 2019 in Chia Sardegna focuses on causes and current treatment of periodontal disease



Periodontal pathology, its association with systemic disease, the role of erroneous orthodontic treatment and its treatment in the elderly will be explored during the 10th International AIO Congress held from 13-15 June.

Massimo De Santis, ex president of the Italian Society of Periodontics and Associate Professor in Odontostomatological Diseases at the University Vita e Salute San Raffaele in Milan, Italy, who will discuss coronal flap procedures for root coverage in areas of multiple recession, grafting techniques to guarantee stability in areas of high esthetic impact, factors leading to predictability and success even in multiple grafting procedures, when to use connective tissue grafts and the biological aspects of newly formed grafted tissue.

Magda Mensi researcher from the University of Brescia, Italy and lecturer in the Periodontal Masters Program at the University of the Sapienza in Rome will take a look at gingival recession not caused by periodontal disease..

Nitzan Bichacho director of the del Esthetic Dental Center of the Ronald Goldstein at the Hadassah Medical Campus in Israel will discuss state of the art in implant supported restorations in the smile zone looking at the advantages and limitations of materials used in the crown - abutment interface as well as techniques to construct a sound and healthy biological base surrounding implants.

Francesco Argentino from Florence, Italy and Roberto Scrascia from Venice, Italy will close the section.

Friday afternoon continue with the AIOP Symposium, hosting speakers such as Gaetano Calesini from Rome), Marco Ferrari from Milan, the Romanian-Israeli Mirela Feraru and Ignazio Loi who will present his Biologically Oriented Preparation Technique-BOPT together with Mauro Fadda from Bologna, Italy but Sardinian by birth.

Saturday goes on with a friendly competition entitled "Esthetics in Dentistry: European and South American Visions". Making up the European team will be Irene Sailer, Division of Fixed Prosthetics and Biomaterials in Geneva, Switzerland and Daniel Edelhoff, Department of Prosthetics and the Science of Dental Materials from the University Ludwig-Maximilian in Munich, Germany while South Americans Paulo Kano from San Paulo, Brazil and Cilean Milko Villaroel (Curitiba) team together with the Italian team of Francesco Mangani from Rome, Roberto Spreafico from Busto Arsizio and Vincenzo Musella from Modena to take a deep look into new horizons in esthetic dentistry. Don't miss out on this exciting, one of a kind event!

Go to the congress website at **http://congressaio.it** and register. The earlier you register the more you save! For housing please visit **http://bit.ly/AIO2019** Prices for housing will be blocked only until the end of February, 2019. See you there!



UNIDI - Italian Dental Industries Association



UNIDI - Italian Dental Industries Association associates the majority of Italian manufacturers of equipment and consumables for dentists and dental technicians — about 120 high-calibre companies, which are able to guarantee safety and performance of their products. In fact, membership of UNIDI entails the compliance to specific standards and to current Italian and EU legislation.

The Italian Dental Industry employs more than 3,300 people, achieving an annual revenue of more than € 933 million. Exports represent about 65% of the total with peaks rising to 80% when considering specific product categories. The Italian Dental Industry has confirmed its position in the forefront of international markets on the strength of products that are appreciated throughout the world for the reliability of their components, their avant-garde technological solutions and pleasing design.

UNIDI was set up in 1969 and in 50 years of activity it has made an all-important contribution to the growth of the Italian Dental Industry. Today, it is one of the world leaders, among the first for volume of business, technological innovation and exports.

UNIDI promotes "Made in Italy" through two important international events: Expodental Meeting in Rimini, the most relevant international trade-show for the dental sector in Italy; and IDEA – International Dental Exhibition Africa, the only international trade-show for dental professionals of all African Countries. Moreover, UNIDI carries out an intense foreign activity by attending several dental exhibitions in both emerging countries and developed markets. This activity is supported by ICE-Italian Trade Promotion Agency.

Expodental Meeting (Rimini, 16-18 May 2019) is the meeting hub for the dental industry, distribution and professionals in Italy; a melting pot of ideas, business opportunities and scientific training.

In 2018 more than 350 dental companies from all over the world exhibited in Rimini, and almost 20.000 distributors, buyers, dentists, dental technicians, hygienists and dental assistants visited the tradeshow, with a 11% increase over the 2017 edition.

Expodental Meeting reflects a more than vital sector: the Italian dental field confirms to be a world leader, with a strong industry that is very appreciated throughout the world, and a growing internal market with increasing investments by Italian dental practices and dental technicians' laboratories.

350 forward-looking dental companies had great expectations for this event and decided to show their latest innovations at Rimini Fiera, with a large commitment in terms of wonderful booths, strong promotion of the event, organization of workshops and leisure activities. Our Exhibitors gave a very important contribution to the success of this year edition.

Bringing together a wide range of professional associations, scientific organizations and universities in a single cultural program, Expodental Meeting represented a unique opportunity of scientific updating for the Italian oral care professionals: 12 training rooms with more than 40 clinical and extra-clinical events, ECM courses, more than 100 high-level international speakers and 25 workshops by the Exhibitors.

Thanks to the EXPO3D project, besides the display of materials, equipment and technologies used within the digital workflow, a conference room was entirely focused on digital technologies, including events by dental associations and scientific lectures by academic experts.

This year Expodental Meeting confirmed its international vocation, attracting a large number of foreign buyers and professionals. The 11,5% of the total visitors (more than twice compared to last year) came from abroad. Thanks to the cooperation with ICE/ITA (Italian Trade Agency) more than 80 foreign delegates from 24 Countries met the Italian Companies in almost 1.500 b2b meetings, with an increase of 21% over the past edition.

Save the date for the next Expodental Meeting, from 16th to 18th May 2019.



CONGRESS







www.expodentalmeeting.com









Follow us: **f y in** #expodentalmeeting











UNIVERSITY OF BRESCIA

Two International Dental Education Meetings Planned for 2019

In April 2019, the University of Brescia School of Dentistry will host two historically separate international meetings that share common goals related to dental education – advancing professional and personal development, encouraging cross collaboration, and increasing important networking opportunities.

"ADEA/ADEE SHAPING THE FUTURE OF DENTAL EDUCATION II"

will be held in the University of Brescia, Italy on 25th to 27th April 2019 A joint ADEA/ADEE partnership

In May 2017, the Association for dental Education in Europe (ADEE) and the American Dental Education Association (ADEA) hosted the first edition of "ADEA/ADEE Shaping the Future of Dental Education" at King's College in London. The first truly global meeting in nearly a decade focused on dental education welcomed more than 270 dental educators from nearly 50 countries. The four workshop areas were Global Networking, Interprofessional Education and Practice, Assessment, and Emerging Science and Technology.

For more information

www.adee.org/meetings/london2017/conclusions/index.html

"SIXTH ADEA INTERNATIONAL WOMEN'S LEADERSHIP CONFERENCE"

The ADEA International Women's Leadership Conference is one of ADEA's pioneering initiatives to support gender equity in global health and the inclusion of oral health in global targets for disease eradication. Established in 1999 to recognize the increased leadership role of women in the global health workforce, the previous five conferences (France, Canada, Sweden, Brazil, Spain) brought together participants from six continents to consider strategies for advancing women's leadership in global health, academic dentistry and research. The meeting proceedings are published as supplements to the Journal of Dental Education.

Meeting Objectives

- Maximize opportunities for international collaboration in education and research.
- Develop goals that promote WHO global health objectives for disease eradication.
- Promote interprofessional education and collaborative practice objectives for improved access, quality and health outcomes.
- Share best practices for academic/community partnerships for experiential learning and clinical care.
- Create faculty development opportunities for innovation, exchanges and international collaboration.
- Develop synergy among academic leaders that promotes change through collaborative efforts and mutual respect.
- Potentiate the effectiveness of the increasing role of women in academia, research and global community health. In the United States, 37% of full-time faculty are women.
- Lead curriculum innovation and changes that result from scientific discovery, emerging technologies and therapeutics.

Why are these meetings important to corporations?

- The in-tandem schedule will potentiate outcomes of both meetings through strategic approaches that link leadership with academic goals and global health outcomes.
- The meetings will identify contributing factors that support the science base for dental education, opportunities for collaboration, advances in technology, and other visionary forecasts for clinical practice in the future.
- Diversity and gender equity are increasingly present on global forum agendas- economic, competitiveness, labor force, health, and value-added perspectives.

About ADEA/ADEE Special Interest Group





The American Dental Education Association (ADEA) and the Association for Dental Education in

Europe (ADEE) have had a strong historical relationship based on a mutual desire for the advancement of dental education systems. While there are differences between the two associations' contextual environments and operational activities, in recent years it has become clear that the challenges faced by the associations and by their respective memberships are becoming ever more interrelated.

To help explore and investigate these areas of commonality, the ADEE-ADEA collaborative's Special Interest Group (SIG) was introduced at the ADEE annual meeting in Riga, Latvia in 2014. The SIG has since held collaborative meetings on the rapidly changing international dental education context.

http://shapingdentaleducation.org www.adee.org www.adea.org

For more information or to discuss sponsorship opportunities, please contact Ms. Alessia Murano at

alessia.murano@infodent.com



We interviewed Prof. Corrado Paganelli, Dean of the Dental School of Brescia, where these essential meetings will be hosted.











Good morning Professor, could you please tell us what IFDEA, the Federation which you are Head of, is about?

First, let me explain how we define "Educators", a term that means a lot abroad, but almost nothing here in Italy. All the people who put their effort in Training and Updating are considered by us as Educators, whether they are part of any Academic Structure or not. All these Colleagues identify themselves in International Associations that deal with the Training development: ADEE in Europe, ADEA in the US, AfDEA in Africa, SEAADE in the South-West and South-East of Asia. OFE-DO/UDUAL in South America, IDEA in Japan. IFDEA, the International Federation of Educators and Associations, is the Federation that comprises all the previously listed Associations.

IFDEA assists the enhancement of the general health situation of the overall population through oral health improvement. The Federation distributes and promotes information, best practice, exchange programs, news and professional development for those Associations which provide Training in the dental sector in the Continent, for Academic Institutions and for each Educator in the world.

Also, IFDEA involves more than 30.000 dental sector Trainers in more than 900 dentistry schools worldwide.

Why do you feel that the collaboration with the Industry might be important? You see, we think that a detailed knowl-

edge of technologies and their development prospects represents a very important part of Training. Who better than the Industry itself can provide students with this information?

And which are the advantages that the Industry might gain from this cooperation?

Look, as I said before, IFDEA involves 900 Dental Schools in the whole world: I believe the advantages of such a collaboration are evident if we consider that it is planned according to the strategies that a Company employs to face each Region's market, in collaboration with the local Dentistry School. Additionally, IFDEA certifies the Training and Updating Courses, in order to verify their equivalence to the principles of International Training. What do I mean by this? I mean that once an Upgrading Course, on whatever topic, for a Company is certified, not only it enters the Federation's global distribution system

of information, but also it becomes, you know, presentable regardless the reputation of the Mentor. It's like saying that the Course qualifies the Mentor/Supervisor and it's not the other way around. I hope that was clear enough.

So, is it because of these reasons that you're organizing a meeting/summit with the Italian Industry?

Of course. We already made our proposal to Mr. Pipitone, CEO of Infodent International, which is the communication network we are co-operating with, so that in such an important occasion, the meeting of two relevant parts of the dentistry context will start convenient and interesting relationships for everyone.

https://yourfuture.unibs.it/en/medicine/ single-cycle-masters-degree-programme/ school-dentistry



Courses Certification



MEET IFDEA

The International
Federation of Dental
Educators and Associations
(IFDEA) is a global community
of dental educators, who have
joined together to improve oral
health worldwide by sharing
knowledge and raising standards.
University professors and
Dental Educators refer
to this Federation.

improving global health by improving oral health. IFDEA serves as an axis of information, best practices, exchange programmes, news and professional development for the many dental education international associations (ADEE in Europe, ADEA in North America, AfDEA in Africa, SEAADE in South East Asia, in Latin America and Japan), dental academic institutions and individual dental educators worldwide.

IFDEA TASKS

IFDEA conferences in Italy

From 25th to 27th April 2019, the University of Brescia School of Dentistry will host two historically separate international meetings that share common goals related to dental education — advancing professional and personal development, encouraging cross collaboration, and increasing important network opportunities.

ADEA/ADEE SHAPING THE FUTURE OF DENTAL EDUCATION II
SIXTH ADEA INTERNATIONAL WOMEN'S LEADERSHIP CONFERENCE







The President of IFDEA, Prof. Corrado Paganelli, Brescia University

IFDEA SKILLS

IFDEA certifies

Dental Courses and validates

Dental Education Programs and

Courses to ensure compliance
within international training principles.

Moreover, IFDEA identifies and plans
operational synergies with the
Dental Schools in the countries
in which you expect
to operate.

30,000+ dental staff

900+

dental schools worldwide

OUR TARGET

In partnership with



Contact us: ifdea@infodent.com pressoffice@infodent.com



Dental Mission in Malvar, Philippines

What started as a trial balloon project so to speak, with the Rotary Club of Malvar, Batangas, in the Philippines, turned out to be an outstanding project for the Dentistry For Every Village Foundation.

September I-2, 2018 - Thanks to all the experiences gained from the various missions in the past years, particularly from the huge Calumpit Mission done early last year with the help of Lingkod Kapamilya Tulong Center, a charitable arm of the biggest media conglomerate in the Philippines, ABSCBN, the mission at Malvar turned out to be one of the most organized mission done by Foundation.

What turned out to be the game-changer was setting up the equipment a day ahead of the mission date. That alone saved the three hours needed to set up and test run the ever-increasing dental equipment for the mission. With that, from the get-go, when the mission started the next day, the flow of the patients and the treatment procedures went off smoothly.

Each patient, pre-selected by the Rotary Club from the five poorest villages in the municipality went through a triage section that directed them to what particular treatment area they needed to go.

What also made a difference was the introduction of three huge 18-liter steam sterilizers and the additional surgical hand instruments and small equipment brought from the Foundation central office at Canoga Park, California.

The new micromotor units dedicated for the Sealant and Fluoride Application section also changed the dynamics in the Restorative Section. There was no more sharing of dental units between the two sections, allowing the volunteers assigned to each section to see more patients.

The Sealant and the Fluoride Application section was a boom for the many youngsters seen at the mission. A good number of them were seen at this section. Thanks to the sealant materials donated by International College of Dentists Global Visionary Fund of Flint, Michigan, the Henry Schein Cares Foundation of Melville, New York and the United Medical Enterprise of Atlanta, Georgia.

Twenty-four volunteer dentists from the Las Piñas Chapter of the Philippine Dental Association supported by two registered nurses and one physical therapist participated as well as numerous members of the community, staff of the local Department of Health and the Malvar Rotary Club headed by Dr. Roderick Macasaet, a local pediatrician.

ABSCBN Lingkod Kapamilya Tulong Center provided breakfast and the vans for the volunteers to travel to and from Malvar as well as many sundries and miscellaneous supplies for the mission. They also provided a soup kitchen for the patients and a mobile library. In addition, they had an ABSCBN News segment producer and camera crew to document the event for broadcast in their local affiliate stations.

The Rotary Club of Malvar took care of the snacks, lunch, and dinner for the volunteers and all the necessary items like the tables, chairs and directional signage for the patients and auxiliary volunteers. They set up a special "buffet lunch room" for the volunteer that served delectable dishes and was fully stocked with delicacies and tropical fruits from the municipality.

Two hundred forty-one patients were seen at the mission, a number way over the original pre-selected one hundred and sixty patients by the Rotary Club who are in most immediate need of dental treatment. The sudden increase in number was due to the many that simply walked-in, particularly parents that brought their chil-

dren who upon examinations showed that they are in dire need of dental services. Everyone that made the cut-off time was treated. Those that were beyond the treatment capabilities of the volunteers under the set up they brought for the mission were referred to public health care providers in other cities.

The services provided by the volunteers included oral prophylaxis, fluoride and sealant applications, resin bonded composite fillings, root canal therapy particularly in the front teeth, installation of polycarbonate crowns, and extractions that included removal of some troublesome impacted third molars and plenty of broken down teeth. The presence of a handheld portable digital x-ray and a laptop to run the program helped enormously the surgical and endodontic section.

The dental mission was the first everdental mission in the municipality of Malvar, Batangas. "We had some people from the national government as well as many from foreign groups that occasionally do medical missions in our municipality, but this is the first ever dental mission done here" stated Dr. Roderick Macasaet, a local pediatrician and president of the Rotary Club of Malvar.

Dr. Amry Jane Chavez presented toothbrushing and flossing instructions to the patients as they waited their turn in the respective sections they were directed to go. Toothbrushes and fluoridated toothpaste were also passed to everyone in the waiting area.

The Municipal Government of Malvar headed by Mayor Alberto Lat, who happens to be a past president of the Malvar Rotary Club also provided plenty of assistance including the free use of the





About the Dentistry For Every Village Foundation, Inc.

Founded in 2015 by Edgardo A. de la Vega, DDS, a practicing dentist in Canoga Park, California. The Foundation, its donors and volunteers work to improve access to dental care to far out villages in the Philippines by building and donating fully equipped dental offices to responsible and established health care institutions who can run and manage a dental clinic and provide low cost and /or free dental care. The Foundation also sponsors and funds "dental missions" to underprivileged residents of poor villages in the Philippines carried out by licensed local dental professionals who work as unpaid volunteers. The Foundation also plans to award scholarships to senior dental students in the Philippines who are truly in need of funds to complete their course. The funding for the Foundation is generated from donations and grants. Therefore, the activities of the Foundation are wholly dependent to these donations and grants.

www.dentistryforeveryvillagefoundation.com/

municipal cultural center where the mission was set up. The covered venue was a blessing as monsoon rains kept pouring as the mission was being conducted. Members of the municipal staff and the local Department of Health came to help direct patient traffic and assist the dentists. The maintenance personnel of the Cultural Center was there as well to assure no interruption in the air conditioning system and power.

Every patient that has completed treatment was asked to fill out a survey form that was designed by the members of the Rotary Club. The response to the project was an overwhelming appreciation for the services provided. Out of a possible perfect score of 4.0, the average was a whopping 3.94 percent.

Following the successful mission, a Fellowship Night with the Malvar Rotarians was held at the residence of one of the town's most successful doctors, Dr. Teodoro Cabiscuelas. The good doctor opened his house to all the Rotarians and the D4EVF volunteers. The highlight of the event was the presentation of the first-ever Honorary Membership presented by the Malvar Rotary Club. Dr. Ed de la Vega was the recipient of the honor. Dr. Roderick Macasaet, the President of the Malvar Rotary Club, presented a Certificate indicating

the honor to him. Every single volunteer was likewise given an "Appreciation Certificate" and a basket of goodies in honor of the selfless services they provided for the people of Malvar. Needless to say, the mission was a rousing success! More importantly, it precisely hit the mission of the Foundation. It not only provided access to basic and emergency dental services to the indigent people of Malvar but it also opens an awareness to and an appreciation of the value of good oral health care.

Source: www.dentistryforeveryvillagefoundation.com/ news/project-malvar-post-mission-report-andphotos/



The Distributors Wall

Looking for distributors?

Interested to deal new products and improve your business? These are the pages for you: announcements of companies and distributors searching for each other.

Your next partner is already waiting for you.

Write to classified@infodent.com to be in the next issue.

Always free for distributors!





iRES - We are a worldwide active manufacturer of dental products well-known for their Swiss-made Precision and Quality. Research and development is our strength through more than 30 years of experience. We are looking for international distributors to explore new trade opportunities. For further information do not hesitate to contact us: **info@ires.dental**





3DIEMME, a leading Italian Company in the guided surgery and prosthesis modelling software development, is searching for International Companies (implants, CBCT, 3D printers or CAD/CAM manufacturers) to enlarge its RealGUIDE software distribution network.

Please send your submission and company profile to biomed@3diemme.it
3DIEMME Srl - Italy
www.3diemme.it






Dental Creations was established in 2001. Our unique and innovative products will save your customers time and money allowing them to work smarter, not harder. We have a strong support team for international business. International shipping costs are offset by our competitive distributor pricing.

Visit our website for more information:

www.dentalcreationsltd.com savetime@wonderfill.com





Looking for products

Looking for distributors



Miscellaneous



Infodent International Advertisers





AXELMED Dental Implants

DISTRIBUTORS for FREE countries are welcome. We offer high quality standards and real clinical features at friendly price, made in Italy. Contact Mr. Luca Modena, Export Dep. sales@axelmed.com

mobile + 39 351 0143165

AXELMED S.r.I. - Via Liberazione, 58 20098 S. Giuliano Milano - Italy

www.axelmed.com





the design and manufacture of electromedical devices for the dental sector: implantology-surgery motors and piezoe-lectric surgery units capable of meeting all the specific requirements of performance, robustness and ease of use. Moreover, the company manufactures a wide range of top quality micromotors for nails/cosmetic and podiatry sectors. The high quality of the MARIOTTI products offers extreme reliability and high performance under all particular working situations.

MARIOTTI&C - Via Seganti, 73 47 | 2 | Forli FC - Italy - +39 0543 78 | 8 | |

W.R. Rayson Export Ltd. is a manufac-

turer of a variety of quality dental products

including Articulating Papers, Films, and Foils.

For over 50 years we have offered persona-

lized service. All products are manufactured

MARIOTTI&C's production is based on

in USA. info@wrrayson.com

www.wrraysonexport.com

info@mariotti-italy.com www.mariotti-italy.com





Lascod Spa Dental Material producer since 1946, offers PL/OEM goods, services and solutions for a wide range of industries and products with a reliable and confidential service for our PL customers. For further info do not hesitate to contact us at lascod.italy@lascod.it or visit our website www.lascod.it

Astek Innovations is an award-winning manufacturer of dental products which are UK designed and distributed internationally. The range includes: Pro-Tip Turbo 3:1 disposable syringe tips, inSafe safety syringe, Pro-Matrix including the NEW Pro-Matrix Curve and the Pegasus Range of dental consumables. We are always interested to hear from prospective distributors.

www.astekinnovations.co.uk info@astekinnovations.co.uk





Since 1895, **Richmond Dental & Medical** has manufactured award-winning disposables such as braided rolls, Reflective Shields Plus®, SteriPocket® Sponges, Path-O-Guard® Level III Face Masks, cotton pellets and more.To inquire about distribution, please come see us at IDS 2019 Hall 4.2 – Booth G-081.

www.RichmondDentalandMedical.net and contact person info is

Fran. Eskew@richmonddental.net





TRATE AG is a Swiss dental implant manufacturer with its own production site within the borders of the EU.TRATE's distributor network covers 43 country and continues to grow quickly, offering to new distributors flexible price policies, delivery, minimum stock requirements and help with local registration procedure for Swiss dental implants Roott.

www.trate.com - info@trate.com





Guided Surgery Solutions

Media Lab Inc. is a company which has been present in the market for more than 24 years and produces software for the medical and dental industry. Our Implant 3D software is CE and FDA certified.

Media Lab Inc. is present at International fairs such as IDS in Cologne, AEEDC in Dubai, IDEM in Singapore and ExpoDental Meeting in Italy. The international presence of the company coupled with the desire to offer complete solutions for guided surgery such as planning software and surgical guide design software (open system with more than 150 implant manufactures), means we are always looking for reliable partners as distributors. VP Sales - Eng. Maurizio Olivato

olivato@mlsw.com

+39 333 8005580

VP Marketing – Dr. Filippo Ivani

filippo.ivani@mlsw.com

+39392 4445537

www.implant3d.com





Ningbo Runyes Medical Instruments

Our company is looking for exclusive distributors! We are eighteen years of professional manufacturer of Autoclaves /Dental unit / X ray, located in Ningbo, China. We launched 3D intraoral scanner last year and we received great results from our dealers.

Please email us for more information! runyes@runyes.com, phone: +86 574 27709922 www.en.runyes.com





Established in 1996, DentalPartsUSA is a competitive, reliable supplier of high-quality dental equipment, parts and tubing made in USA. Products include affordable delivery systems, superior parts and Freelin-Wade dental tubing which are assembled in many well-known American, European and Asian dental equipment. Please visit

www.dentalpartsusa.com for more information. sales@dentalpartsusa.com





Sabilex microinjection system for the making of flexible partials and metal free dentures. We have been a leading manufacturer since 1951 in the dental industry. Get to know our products:

- Fully automatic injection machines
- 5 different types of materials
- Ready to use cartridges

Become our distributor in your country and obtain great benefits!

info@sabilex.com // www.sabilex.com www.facebook.com/SabilexCompany





B&L Biotech is an innovated dental company who manufactures the highest quality dental products. Our specialty is in endodontics. Innovation and excellence are key goals in all of the products we produce. We are seeking distributors who are serious and passionate about marketing excellent products in their country.

www.bnlbio.com

Mr.Bruce D. Shefsky bdshefsky@bnlbio.com





Thermoplastic Comfort Systems, Inc. (TCS, Inc) is an ISO 13485 Certified Company, established in USA. Now one of the leading manufacturers of BPA/metalfree flexible partial and full denture resins and equipment. TCS is still looking for distributors. Contact: Abraham Cortina, VP of Business Development and International Sales, abraham@tcsdentalinc.com for information on becoming a distributor.





Dental Medrano is a company with social responsability. For over 60 years we have been committed to oral health.

We export to America, Asia, Africa and Europe.

Our Products and processes are certified under Quality System ISO 9001, ISO 13485 and GMP/BPF. Composites, Silicones, Whitening, Cements, Adhesives, Endodontic Materials, Fluorides, MTA endo sealer. MTA reparative and more.

Contact us:

www.dentalmedrano.com T. 54-11-4962.9000

intl@dental-medrano.com.ar





Dental Medrano SA is looking for international distributors for our complete range of dental materials.

Our company is dedicated to the dental trade and manufacturing since 1956.

Our product range covers whitening, restorative, impression, cements, MTA, preventive, endomaterials, composite and adhesives. Please contact us at:

intl@dental-medrano.com.ar

See our line of DENSELL INTERNATIONAL EXPORT product at

www.dentalmedrano.com





Mid-Continental

Our company has been manufacturing our own brand of denture cleaner called Renew® since 1986 in Canada and are now selling it in 23 countries.

Renew's unique formula is backed by a money back guarantee to remove Tobacco, Iron, Plaque, Coffee, Calcium, Calculus, Tea, Tartar and Bacteria.

Exclusive distributorships available! partner@mid-continental.com www.mid-continental.com





We, **VERICOM**, established in 1998, as a leading dental manufacturer in Korea, are looking for distributors worldwide.

On the international level, VERICOM has acquired more than 10 certificates of quality assurance and approvals such as CE, FDA, JPAL, GOST-R, SFDA, KGMP & CMDCAS. VERICOM exports its high quality products such as dental Restoratives, Preventives, Endodontics, Adhesive&Etchants, Impressions, Disinfections, Laboratories and CAD/CAM.

vericom@vericom.co.kr www.vericom.co.kr





Microcopy, the global leader in Single-Patient-Use diamonds, wants you to join our family of distributors! After 50 years, Microcopy is thriving, continuously developing and adding to our portfolio of Single-Patient-Use products. We invite you to join us in expanding our global presence and increasing the level of oral health care by sharing our message of Single-Patient-Use: a safer, more efficient way for dentists to practice. For more information visit www.MicrocopyIntl.com or contact sales@microcopyintl.com



We offer our clients more than 40 years of experience in the dental sector. Our company imports and distributes health products and equipment, covering the entire territory of Argentina. We serve exclusively the wholesale channel, supplying our products through dental houses and wholesalers located throughout the country.

Occidental S.R.L.

Buenos Aires, Argentina

planeta@planeta-dental.com.ar www.planeta-dental.com.ar





VOP is a European company, producer of dental equipment for dental labs and technicians since 1992. Our business is growing and we are looking for new business partners to distribute and promote our products all over the world. Our full portfolio can be found on our website.

www.vop-bg.com official@vop-bg.com



We are looking to distribute sensor, glass ionomer, whitening gel. We need high quality products with competitive prices. Contact person: Dr. Hesham Elsheikh

Heshamelsheikh79@yahoo.com



We are looking to distribute anything new and advance in dentistry exclude implant products. It can be tools, small equipment or accesories.

Focus products: restoratives, prosthodontic and endodontic.

www.altis-pro.com.my
Altis-Pro Marketing Sdn Bhd
altisprom@gmail.com



We are looking for dentals products to distribute in our country as below:

- 1. Dental chair
- 2. Xray unit
- 3. Sensor
- 4. PSP Scanner
- 5. Autoclave and other product in dentistry.

Bao Thinh Medical Co., Ltd P. +84 4 3576 5988 ytebaothinh@gmail.com www.baothinhmedical.vn



Nardent LLC is looking for distributing dental tools, equipments and materials. Our company, Nardent LLC, is located in Yerevan, Armenia. It is in the market since February 2000 and deals with imports and sales of dental supplies. Nardent LLC's main goal is to sell high quality goods.

Nardent LLC

Central office: 12 Grigor Lusavorich Str. 0015 Yerevan, Armenia P. +3741053 7195 nardentllc@yahoo.com



Looking for innovative products for importing and distributing in India as exclusive channel partner.

Looking at surgical, implantology, dental laboratory, digital dentistry consumables and equipment. Extensive experience, knowledge & rapport in universities, dental chains (DSO) & most key dental clinicans across India.

Marks Biotech Inc.

104, Second floor, S-1, CLS Brown Building, 6th Street, Radha Avenue, Valasaravakkam 600087 Chennai, India

mani.krishnan@marksbiotech.com



Smylist® Methods gives you the opportunity to raise the bar of your Aesthetic Dentistry practice several levels.

Any changes on the face (wrinkles, muscles, assimetry etc) give us extra information on the mandibular deviancy, and TMI problems.

Smylist® Aesthetic Design Software serves every element of complex aesthetic design from diagnostics to planning in the field of aesthetic, rehabilitation, prosthetic and orthodontics.

marketing@smylist.com



We are looking for an international medical gloves manufacturer to be its representative here in India. Contact person: Dharmendra Jani

columbialifescience@yahoo.com Columbia Life Science





Geass srl is the Italian company of innovative and high-performing dental implantology, with over 30 years of experience. Synthegra is the revolutionary laser implant surface, patented by Geass to reduce the risk of peri-implant infections and to promote osseointegration. We are looking for distributors in free areas. Contact: **info@geass.it**





SPIDENT manufactures various kinds of dental materials since 1997. We have own R&D center to develop new products and control the quality of existing products. Our strength lies in good quality with good prices, which allowed us to export over 90 countries. For further information, do not hesitate to contact us at **synergy@spident.co.kr**



Bexident from ISDIN is one of the most trusted and recommended Oral Care brands by dentists in Spain, Portugal and Mexico. All products carry registered technologies with the scientific credibility of clinical proven effectiveness. Bexident is currently expanding its already existing partner base worldwide, through a strategy of partnering with top players in their respective local markets; with a long term view of partnership and with a strong commitment to brand development. Contact person:

Mr Leonidas Peteinatos

leonidas.peteinatos@isdin.com www.isdin.com/en/oral-care



We are importers of Dental materials and instruments. We have 36 years ago in the Dental market in Colombia. We sale around the country, Government, students, dentist and have 16 salesmen. Please if is possible send your special prices for export of your products and catalogue. Awaiting your kindly answer to be study your products and prices.

Inversiones Amalgadent Ltda

Carrera II # 67-60 Bogotá, D.C., Colombia jucasar@cable.net.co



I am Dr Edwin Reyes, managing director of Trilanz Distribution Inc. from Manila Philippines.

We are the exclusive national distributor of ORAL B, Tokuyama dental (Japan), Busch dental (Germany), MKDental (Germany) admetec loupes(Israel) in Philippine market.

We are strongly looking dental anaesthesia and needle to distribute to Philippine market.

Trilanz Distribution Inc.

1148 Unit D Marian Townhouse P. Ocampo St. cor. Jacobo St. Malate 1004 Manila, Philippines P.+63 024843317

Mobile: +63917504 6518 ereyes.efr@trilanz.com





SPIDENT is looking for distributors. SPI-DENT is specialized in restorative materials, along with endodontic, impression, cements and dental needles.

Our overseas sales team offers strong support with very competitive price and is looking for long-term relationships.

For more information, visit our website www.spident.co.kr or email us at export@spident.co.kr



Alazizi Trading Est works in dental field from 1997 it is cover 75% from Yemen local Market from dealing with strong companies worldwide. Our experience and strong staff help us much to win big number from local dealers and clinics. Most our business in quantities Abdulrhman Ahmed Alazizi (G.M)

alazizi@yemen.net.ye Sana'a Rep OfYemen



We are looking to distribute all kinds of products related to oral surgery, except implant systems. Osteógenos is a Spanish company founded in 2003, specializing in products related to tissue regeneration.

Osteógenos SL

Calle de los Manzanos 36 28703 San Sebastián de los Reyes, Madrid, Spain

gonzalo@osteogenos.com



We have established in 1980 and we have been working in the dental market since 1980. We are looking to distribute silicone impression materials, composite materials, endodontic materials.

AKDENIZ DIS DEPOSU LTD.

Cemalpasa mah. Ethem Ekin sk. No.19 Yuvam apt 1/5 01120 Seyhan- Adana, Turkey akdenizdental@gmail.com





Since 1961 **SISMA** offers a wide range of production solutions, specifically studied for the dental field: laser welding systems, 3D metal powder laser printers, professional 3D DLP systems using resin polymerization by means of light projection. Please send your submission and company profile to **info@sisma.com**

www.sisma.com



We are looking for manufacturers of diabetes supplies products for American market (mainly Brazil).

Contact person: Eric Kuei

eric.kuei@gl-diabetes.com GL Diabetes L.L.C. www.gl-diabetes.com



Are your a small company like me? Do you want to find a partner that can help you here in Brazil? Maybe I am the right person. We are looking to distribute high quality of rotatives instruments for use in ceramics, zirconia and lityum dissilicate. Contact person: Pedro Luiz Lopes

Stardent pllopes028@gmail.com





Deflex: thermo-plastics for removable and fixed dentures

- 7 types of materials
- Different balances of elasticity
- Ready-to-use cartridges
- Fully automatic injector
- Also, materials in bulk (BulkFlex line)

NEW! Injectable PEEK

High performance polymer base on PEEK (Polyether ether ketona) for fixed dentures and partial frameworks.

Deflex global SL, Spain www.deflexglobal.com info@deflexglobal.com





We only focus on designing and manufacturing piezo ultrasonic scaler for 10 years.CE&FDA certified.We offer ODM/ OEM service for world top brands.We're looking for distributors worldwide.

T: +86 771 381 5998 info@booool.com www.booool.com



15 year old company interested to distribute innovative dental equipment and products in India. Please send us details.

Bluedent India

15 Sree Ganesh Flats, 3rd Cross Street, Hindu Colony, Ullagaram 600091 Chennai, India

bluedentindia@gmail.com





HANDPIECE REPAIR PROFESSIONALS We are looking for companies & technicians doing handpiece repairs. We are offering access to 1000+ different parts for high & low speed handpieces and the fastest supply all around the world.

Contact: **SPIRO d.o.o.,** Cankarieva ulica 80

5000 Nova Gorica Slovenia - EU

www.spiroteh.com info@spiroteh.com



Fabro International Co Ltd.

is one of the professional importers of dental chairs, dental units, hand instrument, scaler devices, piezo units, handpieces and any related dental accessories in Taiwan.

Fabro International Co Ltd. fabro@fabro.com.tw





TrollDental Sweden AB

We design and manufacture holders and covers for sensors and image plates. The renowned high quality and level of innovation of our products has led to close co-operation with brands such as Planmeca, Vatech, Suni and Gendex. We sell products in all parts of the world and we are always looking for reliable partners as distributors.

www.trolldental.com annelie.johansson@trolldental.com



Schumit 1967 has been in dental business for over 50 years.

Our clients included medical schools, government hospitals as well as private hospitals.

Right now we are planning to expand our product line to included diamond burr:

We are looking forward to discuss new business opportunities with the manufactures.

Schumit 1967 Co., Ltd

13 Soi Latpharo 91, Klong Chaokhunsing, Wangthonlang 10310 Bangkok, Thailand

schumi 1967@schumi.com



US Manufacturer needs to manufacture a patent pending toothbrush from drawing to market.

drrvselvan@gmail.com Mobile: +1 732 887 4755





EVE - Perfect Surfaces

EVE is one of the leading providers of rotary polishing instruments in the dental industry with an ever-growing network of experienced trade partners. We are looking for distributors to join our effort to supply our high-quality range of polishing instruments to dentists and dental technicians in their respective countries.

EVE Ernst Vetter GmbH

Neureutstr. 6 75210 Keltern Germany

info@eve-rotary.com www.eve-rotary.com



Do you want to develop your sales within the USA but shipping costs, delivery time and customs expenses stop you? AEL Orthodontics can be the right solution for you thanks to its 150sqm warehouse.

We can offer you enough space to stock your products and take care of a fast delivery within the USA. AEL Orthodontics is a distributor of orthodontic products with main office in Atlanta (USA) and European offices in Italy and Slovenia.

For more information:

AEL Orthodontics

Phone +1 (404) 955 2718. Mail: luigi@aelortho.com





Biotech Dental

Since more than 30 years, Biotech Dental designs and distributes cutting edge solutions for dentists; it elaborates products and services that accompany the dental professionals in their practice and answer patient needs.

We are looking to partner with distributors around the world to join our vision and make the future our present.

You are welcome to visit us at IDS 2019. HALL 3.2 A041, or at

export@biotech-dental.com www.biotech-dental.com





Dental Technologies, Inc. is a company specializing in manufacturing of dental, orthodontic and oral pharmaceutical products.

Products include composites, bonding agents, orthodontic adhesives, prophylaxis paste, fluoride treatments, toothpaste, varnishes and more.

We are registered with the FDA as a Medical Device and Drug Manufacturing facility in addition to being ISO 9001 and ISO I 3485 certified.

Dental Technologies, Inc.

6901 N. Hamlin Ave. Lincolnwood, IL 60712 USA

www.dentaltech.com sales@dentaltech.com







Launca Medical

Looking for global partners

Launca Medical has been dedicated to designing, developing, manufacturing and marketing reliable, innovative intra-oral scanners for digital dental CAD/CAM

Our product range covers digital intraoral scanner, and comprehensive CAD/ CAM and software solutions.

Currently we are looking for global partners. Please contact us via

efax@launcamedical.com

We will reply you at our earliest opportunity!





We manufacture and design LED products & endodontics equipment: dental curing Light series, examination light, light curing machine and plaque disclosing aid, light control dimmer and endo motor. We welcome OEM.

Looking for distributors worldwide.

DENTMATE TECHNOLOGY CO., LTD.

8F, No8-11, Sec 1, Zhongxing Road, Wugu District. New Taipei City 24872, Taiwan +886 2-8976-9226

info@dentmate.com.tw





Cingol Medical focused on humanized dental unit design and manufacture, dedicated to improve dentists work efficiency and patients use experience, products obtained 20 registered invention patents and approved by CE and ISO:13485,

We're looking for DISTRIBUTORS worldwide.

Contact us:

cingol@cingol.com www.cingol.cn





Paragon Tools was founded to set the standard in high-performance milling tools. Now our engineers and dental CAD/CAM specialists have developed the Varioaxis System, a solution that allows technicians to mill angled screw channels in a more effective, simple and practical way.

We are looking for distributors worldwide! info@paragon.tools





ZIACOM® is one of the leading company in field of oral Implantology in Spain.

We are looking for sales agents for EU and distributors worldwide.

Make your future with us!

Please, apply now at jointhefuture@ziacom.es



We are looking to distribute: anaesthetic periodontics, endodontic, restorative, preventive & control, orthodontics and lab. materials.

We are looking to be agents and partners with manufactures of various dental consumables.

Dental Future Company Limited

denalfuturecoltd@gmail.com



EXHIBITION INFO

IDS Cologne 2019

March 12th – 16th , 2019 Cologne, Germany Booth No: Hall 4.1, C079

LUMINDEX 5

LED HEADLIGHT

- Wireless Charging
- . Under 10 g



TRAYDEX 45

LED LIGHT CURING MACHINE

- Fast Curing
- Stable Light Volume
- Multiple Settings



LEDEX™WL-090/WL-090+

LED DENTAL CURING LIGHT

- · Broadband LEDs (Dual Wavelength)
- Fast Ortho in 3 Sec
- . Detect Plaque and Caries



+886-2-8976-9226

☑ info@dentmate.com.tw

€ www.dentmate.com.tw





Tribest is dental disposable manufacturers and exporters in China. Our many products can help you enjoy one step purchasing to save your time, energy and money. We are looking for exclusive "TRIBEST" brand agent all over the world. With us your money is safe and your business is safe too.

kevin@tribest.cn www.tribestdental.com



We are looking to distribute consumables for dentist. Seeking exclusive agencies.

Al Dental Suppliers cc Info@al dental.co.za



We are looking to distribute Dental XRay Sensors Handheld X Ray Machines. We are a South African footprint with connections in Africa ideally suited to distribute xray sensors diagnostic equipment and hand held xray systems/ equipment I.

Denticare South Africa lesley@denticaresa.co.za





We manufacture and design LED lighting applications: dental curing light series, examination lights, light curing machine and light control dimmer:

We welcome OEM.
We are looking for distributors worldwide.

DENTMATE TECHNOLOGY CO., LTD,

8F, No8-11, Sec 1, Zhongxing Road, Wugu District,

New Taipei City 24872, Taiwan

+886 2-8976-9226

info@dentmate.com.tw





IMICRYL is looking for new distributors to develop our business relations and marketing facilities. IMICRYL has wide product range including Composites, Cements, Bonding, Teeth, Acrylics etc.

Please feel free to contact us at.

sales@imicryl.com.tr

or +90 444 7 130

Contact Person: Kutay Erdal

www.imicryl.com.tr

Fetih mah. Mahir Sok Konya TURKEY





AdDent, Inc. is a dealer oriented company located in the USA that manufactures and exports high quality advanced dental products. Over the past 19 years we have supplied major distributors in the USA and overseas. A combination of good service, quality, and affordability enables us to retain and attract customers.

www.addent.com mpereyra@addent.com



Proto-Fan company focused on occlusion and TMJ therapy. Any special products are interesting.

Proto-Fan Jakub Zdybel j.zdybel@protofan.pl





Novobrush is a manufacturer of "Made in Germany" dental disposable application brushes and offers the products bulk packed as well an UDI compliant packaging service.

Private label is welcome!

Looking for worldwide new partnerships in the dental industry and wholesale we would be glad if you contact us.

sales@novobrush.de www.novobrush.de





Dental Salon

April 22-25, 2019





DENTALEXPO®

www.dental-expo.com

Worldwide Upcoming Events

Calendar

Here our trade shows selection. Discover all worldwide dental exhibitions at

www.infodent.com/calendars/tradeshow

February

21-23 02 2019

154th Chicago Midwinter Meeting

Chicago, IL - USA

Chicago Dental Society 401 North Michigan Avenue Suite 200 Chicago, Illinois 60611-4205, USA Phone: +1 312 836 7300 / 7327 Fax: +1 312 836 7329 / 7339 E-mail: mwm@cds.org Website: www.cds.org

Venue: McCormick Place West Building Level 3, Hall F 2301 S. Indiana Ave. Chicago, IL 60616 USA

www.cds.org/meetings-events/midwinter-meeting



March

03-06 03 2019

Dental South China 2019 - The 24th Dental South China International Expo Infodent International Hall 14.1 K27

Guangzhou - China

Organised by: Guangdong International Science & Technology Exhibition Company Address: c/o Department of Science & Technology of Guangdong Province, 171 Lianxin Road, Guangzhou, 510033, P.R. China

Phone: +86 20 83549150 - 83558271 - 83561174 - 83517102 - 83547321 Fax: +86 20 83549078 E-mail: dental@ste.cn

Venue: Block C, China Import & Export Fair Phazou Complex Xin Gang Dong Road Guangzhou - P.R.China

www.dentalsouthchina.com/En



12-16 03 2019

IDS 2019


38th International Dental Show (Biennial Meeting)

Infodent International Hall 4.1 B090 C091

Cologne - Germany

Organised by VDDI - Verband der Deutschen Dental-Industrie e.V. Aachener Str. 1053-1055 - 50858 Koeln Phone: +49 221 50 06 87 -0 Fax: +49 22 | 50 06 87 -2 | E-mail: info@vddi.de Website: www.vddi.de, www.ids-cologne.de GFDI Gesellschaft zur Foerderung der Dental-Industrie GmbH Aachener Str. 1053-1055 50858 Koeln Website: www.gfdi.de Realization: Koelnmesse GmbH Dept. Health, Lifestyle & Facilities Messeplatz ID 50679 Koeln Contact:Thomas Maxein Email: t.maxein@koelnmesse.de Venue: Koeln Messe/Deutz Koeln Messe/Deutz Cologne - Germany

www.ids-cologne.de



Worldwide Upcoming Events



LOOKING FOR DISTRIBUTORS

Visit us at:



12 - 16 March Hall 0.4.1 Stand #A078/B079 Cologne - Germany

ZIACOM® manufactures and commercializes dental Implant systems for more than 10 years, offering a wide range of products and solutions in oral Implantology. The philosophy is based on high quality products at competitive prices. ZIACOM® international presence continues to grow all over the world. We already sell our products in Europe, Asia and Latam. If you are interested in being distributor of ZIACOM®, contact us via mail: jointhefuture@ziacom.es

Conical connection: 2 morphologies just one Surgical Kit





April

11-14 04 2019 IDEX 2019 - 16th Istanbul Dental Equipment and Materials Exhibition

Istanbul - Turkey

Organised by: Cnr Kongre Ve Fuar Alani, Isletmeciligi A.S.

Cnr Ekspo Fuar Merkezi Yesilkoy-Bakirkoy-Istanbul Phone: +90 212 465 74 74 Fax: +90 212 465 74 76 Website: www.cnrexpo.com

Venue: CNR Expo Istanbul Turkey

www.cnridex.com



11-14 04 2019 IDEX 2019 Istanbul

22-25 04 2019 Dental Salon Moscow 2019 - 45th International Dental Forum &

Moscow - Russia

Exhibition

Organised by: Dental Expo Postal Address I 19049 Moscow, P.O. BOX 27, ZAO "DE-5"

General manager: Ilya Brodetski Email: brodetski@dental-expo.com General manager consultant: Natalia Khokhlova Email: rus@dental-expo.com

Venue: International Exhibition Center "CROCUS EXPO" - Pavilion 2 Halls 5,7,8 - Moscow - Russia

www.dental-expo.com/dental-salon/eng

22-25 04 2019
Dental Salon
Moscow



























THIS FAIR IS ORGANIZED WITH THE AUDIT OF TOBB (THE UNION OF CHAMBERS AND COMMODITY EXCHANGES OF TURKEY) IN ACCORDANCE WITH THE LAW NO.5174





NOVOBRUSH

Manufacturer of a complete line of high quality brushes and applicators for dental use









NOVOBRUSH GmbH Wannenweg 2 D-91746 Weidenbach Tel. +49-9826-65597-31 Fax +49-9826-65597-33 sales@novobrush.de www.novobrush.de

May

10-12 05 2019 SIDEX 2019 The 16th Seoul International Dental Exhibition & Scientific Congress

Seoul - Korea, South

Organized by: Seoul Dental Association (SDA)

Managed by: SIDEX Organizing Committee

81-7 Songjeong-dong Seongdong-gu
Seoul 133-837, Korea
Phone: +82 2 498 9146

Fax: +82 2 498 9147

E-mail: sda@sda.or.kr

Website: www.sidex.or.kr

Venue: COEX (Seoul Convertion and Exhibition Center) Hall B1. Hall C. Hall D

www.eng.sidex.or.kr

Seoul Korea, South





14-16 05 2019 **Stomatology**

St. Petersburg 2019

 22nd International exhibition of equipment, instruments, materials and services for dentistry

St Petersburg - Russia

Organized by: Primexpo 24/A, Yakubovicha str., St.Petersburg, 190000, Russia Phone: +7 812 380 6006 /00 Fax: +7 812 380 60 01 Email: med@primexpo.ru Website: www.primexpo.ru Dental Expo Moscow, Ulica B. Yakimanka 38A Postal address: 119049 Moscow, P.O. box 27, ZAO "DE-5" Phone: +7 495 921 40 69 Fax: +7 495 921 40 69 Email: info@dental-expo.com Website: www.dental-expo.com

www.stomatology-expo.ru/lang=en-gb

Venue: ICEC Expoforum St. Petersburg - Russia

Seoul

Dental

Exhibition

SIDEX2019

May 10(Fri)-12(Sun), 2019 | coex

Worldwide Upcoming Events

May

15-17 05 2019

Bulmedica - Buldental 2019 - 53rd International **Specialized Exhibition** for human and dental

Sofia - Bulgaria

medicinea

Organized by: Inter Expo Center Sofia, Bulgaria

Phone: +359 2 9655 220 // +359 2 9655 279 Fax: +359 2 9655 231

Email: iec@iec.bg

Website: http://bulmedica.bg/en Project Manager: Gabriela Lubenova

Email: glubenova@iec.bg Phone: +359 2 4013 279 Fax: +359 2 9655 231, +359 2 4013 231

Venue: Inter Expo Center Add: 147, Tsarigradsko shose blvd

Sofia - Bulgaria

www.bulmedica.bg

16-18 05 2019

Expodental Meeting 2019 Infodent International Booth A1 4-147

Rimini - Italy

Promunidi Srl V.le Forlanini 23 - 20134 Milano, Italy Phone: +39 02 70061222 Fax: +39 02 70006546

Email: comunicazione@unidi.it Website: www.unidi.it

General Manager: Linda Sanin

Linda Sanin

Email: segreteria@unidi.it

Italian Shows and Sales: Andrea Cighetti Email: commerciale@expodental.it

Phone: +39 02 700 61223

Foreign Shows and Sales: Fabio Catellani

Email: sales@expodental.it Phone: +39 02 700 61229

Venue: Fiera Rimini Rimini, Italy

www.expodental.it

December

01-04 12 2019

Greater New York Dental Meeting 2019 (GNYDM) -95th Annual Session

New York City - USA

Greater New York Dental Meeting 200 W. 41st Street, Suite 800 New York, NY 10036 Tel: +1 212 398 6922 Fax +1 212 398 6934 E-mail: info@gnydm.com Website: www.gnydm.com Referent: Dr. Robert R. Edwab (Executive Director) E-mail: execdirector@gnydm.com Exhibits Manager: Ms. Carla M. Borg E-mail: exhibits@gnydm.com Exhibition venue: Jacob K. Javits Convention Center 655 West 34th Street, New York, NY 10001. USA

www.gnydm.com



Ilaria Ceccariglia



Manager



Manager



Claudia Ragonesi Marketing Consultant Exhibition Manager



Alessia Murano

- CEO: Baldo Pipitone baldo.pipitone@infodent.com
- General Manager: Paola Uvini paola@infodent.com
- Editorial Director: Silvia Borriello infodent@infodent.com
- Marketing Consulting Manager: Riccardo Bonati riccardo.bonati@infodent.com
- Exhibition Manager: Alessia Murano alessia.murano@infodent.com
- Newsroom: Nadia Coletta nadia@infodent.com
- Claudia Ragonesi pressoffice@infodent.com • Social Media Strategist: Ilaria Ceccariglia ilaria.ceccarialia@ infodent.com
- Graphic Dept.: Silvia Cruciani silvia.cruciani@infodent.com Lorenzo Burla lorenzo.burla@infodent.com
- · Administration Dept.: Alessandra Mercuri alessandra.mercuri@infodent.com
- Account Dept.: Fausta Riscaldati fausta.riscaldati@infodent.com



Infodent Infomedix International Publishing & Consulting

Publishing House: Infodent S.r.l.

Via dell'Industria 65 - 01100 Viterbo - Italy Tel: +39 0761 352 198 - Fax: +39 0761 352 133 VAT 01612570562

Printer: Graffietti Stampati Snc S.S. Umbro Casentinese Km. 4.500 Montefiascone (VT)

n° 1/2019 - aut. trib. VT n°496 del 16/02/2002 Trimestrale di informazione tecnico scientifica





Infodent tm is the title of this magazine as well as an applied for trademark. Any use there of without the publisher's authorization is to be deemed illegal and shall be prosecuted.

COMPANY WITH QUALITY SYSTEM CERTIFIED BY DNV GL

www.infodent.com infodent@infodent.com



6 SPECIALTY MEETINGS FOR EVERYONE









FREE PRE-REGISTRATION

MEETING DATES: NOVEMBER 29 - DECEMBER 4

EXHIBIT DATES: DECEMBER 1 - DECEMBER 4



THE LARGEST AND MOST POPULAR DENTAL MEETING/EXHIBITION/CONGRESS In The United States





OVER 50,000 ATTENDEES FREE "LIVE" PATIENT DEMONSTRATIONS



MAKE YOUR PLANS NOW!











WWW.GNYDM.COM







Hamdan bin Rashid Al Maktoum

Deputy Ruler of Dubai, Minister of Finance and President of the Dubai Health Authority

24th UAE International Dental Conference & Arab Dental Exhibition



4-6 February

"LEADING
THE DENTAL WORLD
TO NEW HORIZONS"





















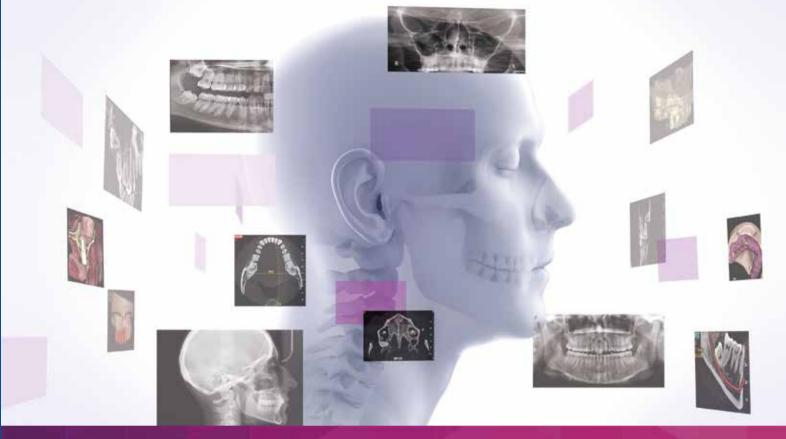












Expand your horizon

New Hyperion X9 PRO

Designed to offer improved performance with the usual ease of use thanks to the advanced hybrid technology, Hyperion X9 PRO allows the user to make multiple 2D, 3D and CEPH projections for every diagnostic requirement.







www.galbiati.com info@galbiati.com